

THE UNITED REPUBLIC OF TANZANIA COAST REGIONAL SECRETARIAT KIBAHA TOWN COUNCIL



REQUEST FOR BID

TENDER No.: LGA/011/TACTIC/P171189/2024/2025/W/01

FOR

Kibaha TC: Upgrading of TUGHE-Anglican, Picha ya Ndege-Lulanzi Hospital-NDC Roads and Construction of Mnarani Market & CBD Recreational Area in Kibaha Town.

10/02/2025

LIST OF ABBREVIATIONS

Cap Chapter

ES Environmental and Social

FY Financial Year

GCC General Conditions of Contract

IFB Invitation for Bidders
ITB Instruction to Bidders

JV Joint Venture

JVCA Joint Venture, Consortium, or Association

NCB National Competitive Bidding

NeST National e-Procurement System of Tanzania

OAG Office of Attorney General PE Procuring Entity/Employer

PPA Public Procurement Act, Cap 410

PPAA Public Procurement Appeals Authority
PPRA Public Procurement Regulatory Authority

SCC Special Condition of Contract SEA Sexual Exploitation and Abuse

SH Sexual Harassment

SBD Standard Bidding Document





THE UNITED REPUBLIC OF TANZANIA COAST REGIONAL SECRETARIAT KIBAHA TOWN COUNCIL



Name of Project: Tanzania Cities Transforming Infrastructure and Competitiveness (TACTIC) Project(TACTIC) Contract Title: Kibaha TC: Upgrading of TUGHE-Anglican, Picha ya Ndege-Lulanzi Hospital-NDC Roads and

Construction of Mnarani Market & CBD Recreational Area in Kibaha Town.

Loan No./Credit No./Grant No.: 7151-TZ

Project Reference No.: P171189 **STEP Reference No.:** 474473

RFB Reference No.: LGA/011/TACTIC/P171189/2024/2025/W/01

10/02/2025

- 1. This Invitation for Bids follows the General Procurement Notice (GPN) for this Project which appeared in United Nations Development Business (UNDB) Issue No. OP00215554 dated February 21, 2023 and the National e-Procurement System of Tanzania (NeST) dated 05/08/2024.
- 2. The KIBAHA TOWN COUNCIL has received CREDIT financing from the World Bank towards the cost of the Tanzania Cities Transforming Infrastructure and Competitiveness (TACTIC) Project, and it intends to apply part of the proceeds toward payments under the contract for Kibaha TC: Upgrading of TUGHE-Anglican, Picha ya Ndege-Lulanzi Hospital-NDC Roads and Construction of Mnarani Market & CBD Recreational Area in Kibaha Town.. "For this contract, the Borrower shall process the payments using the Direct Payment disbursement method, as defined in the World Bank's Disbursement Guidelines for Investment Project Financing."
- 3. The KIBAHA TOWN COUNCIL now invites sealed Bids from eligible Bidders for Kibaha TC: Upgrading of TUGHE-Anglican, Picha ya Ndege-Lulanzi Hospital-NDC Roads and Construction of Mnarani Market & CBD Recreational Area in Kibaha Town. for:

S/N.	Description	Location	Quantity	Construction Period	Margin of Preference
1.	Kibaha TC: Upgrading of TUGHE- Anglican, Picha ya Ndege-Lulanzi Hospital-NDC Roads and Construction of Mnarani Market & CBD Recreational Area in Kibaha Town.		Upgrading of TUGHE- Anglican, Picha ya Ndege-Lulanzi Hospital-NDC Roads and Construction of Mnarani Market & CBD Recreational Area Note: The procurement of works under this Bid, will be executed concurrently with other Packages, hence requirements for award of multiple		Preference NOT_APPLICABL

applicable. Refer to ITB 34.5 and PCC 7

Qualifications Information is shown in the section of Qualifications and Evaluation Criteria.

- 4. Bidding will be conducted through the International Competitive Tendering as specified in the World Bank's "Procurement Regulations for IPF Borrowers" fourth edition, November 2020 as well as the Public Procurement Act, CAP 410, and is open to all Bidders as defined in the Procurement Regulations.
- 5. Interested eligible Bidders may obtain further information from KIBAHA TOWN COUNCIL, Head of Procurement Management Unit (PMU), Kibaha Town Council, P.O.Box 30112: Kibaha, Tanzania. and inspect the bidding document through NeST.
- 6. A complete set of bidding document(s) in English may be accessed through NeST freely.
- 7. Bidders are required to register through NeST and pay the bid participation fees indicated in the NeST (https://nest.go.tz/nest-tenderer/wallet/tender-charges) to be able to participate in this Bidding process. NeST payment user guide is made available in the NeST dashboard.
- 8. Bids must be submitted electronically through NeST on or before 10:00 AM hours local time on 28/03/2025. Bid(s) will be opened promptly thereafter through NeST. Bid opening details will be available to the through NeST.
- 9. All bids must be accompanied by a Bid Security in the form of Tender Security Bank Guarantee in the currency of The Tanzanian Shilling or freely convertible currencies in case of foreign Bidders worth 370,000,000.00.
- 10. Bids not received or opened through NeST shall not be accepted for evaluation irrespective of the circumstances.

TOWN DIRECTOR 30112



THE UNITED REPUBLIC OF TANZANIA COAST REGIONAL SECRETARIAT KIBAHA TOWN COUNCIL



REQUEST FOR BIDS

for

Kibaha TC: Upgrading of TUGHE-Anglican, Picha ya Ndege-Lulanzi Hospital-NDC Roads and Construction of Mnarani Market & CBD Recreational Area in Kibaha Town.

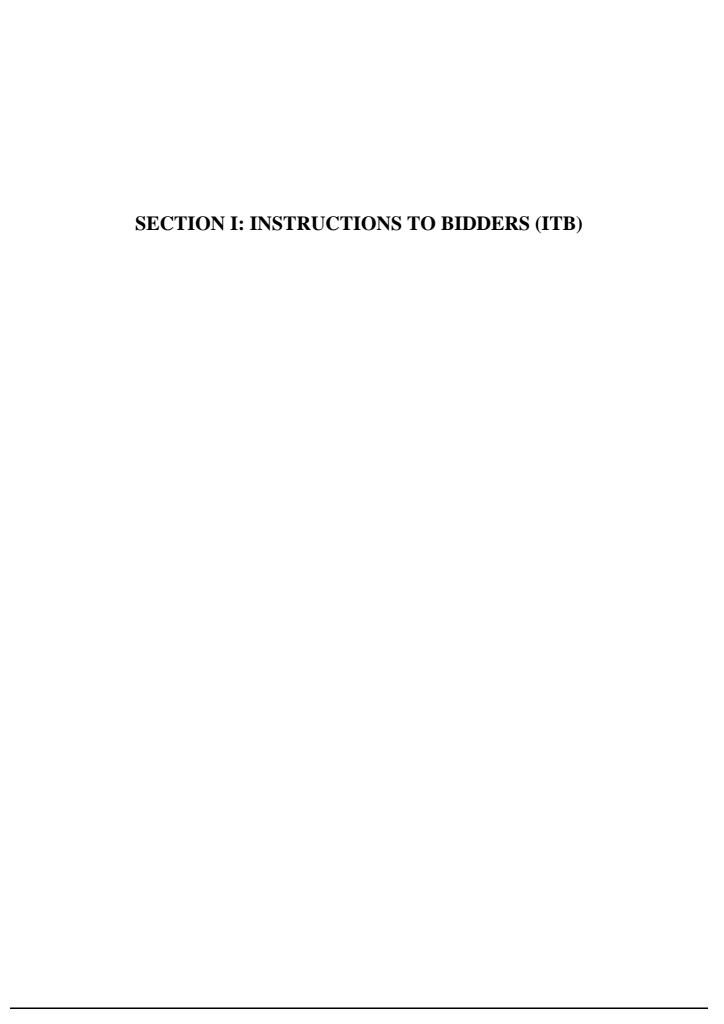
RFB No: LGA/011/TACTIC/P171189/2024/2025/W/01

Project: Tanzania Cities Transforming Infrastructure and Competitiveness (TACTIC) Project(TACTIC

Employer: KIBAHA TOWN COUNCIL

Issued on: 10/02/2025





A. General

BDS Clause Number &	ITB Clause	Amendments of, and Supplements to, Clauses in the Instruction to
Required Information/Data	Number	Bidders
1. Scope of Bid	1.1	1
		Bids (RFB), specified in the Bid Data Sheet (BDS), the Employer, as specified in the BDS, issues this bidding document for the provision
		of Works as specified in Section VII, Works' Requirements. The
		name, identification and number of lots (contracts) of this RFB are
	1.2	specified in the BDS.
	1.2	Throughout this bidding document: a) the term "in writing" means communicated in written form (e.g.,
		by mail, e-mail, and fax, including if specified in the BDS ,
		distributed or received through the electronic-procurement
		system used by the Employer) with proof of receipt;
		b) if the context so requires, "singular" means "plural" and vice versa;
		c) "Day" means calendar day, unless otherwise specified as " Business
		Day". A Business Day is any day that is an official working day
		of the Borrower. It excludes the Borrower's official public holidays;
		d) "ES" means environmental and social (including Sexual
		Exploitation and Abuse (SEA), and Sexual Harassment (SH));
		e) "Sexual Exploitation and Abuse" "(SEA)" means the following:
		"Sexual Exploitation" is defined as any actual or attempted abuse of position of vulnerability, differential power or trust, for
		sexual purposes, including, but not limited to, profiting
		monetarily, socially or politically from the sexual exploitation of
		another; "Sexual Abuse" is defined as the actual or threatened
		physical intrusion of a sexual nature, whether by force or under unequal or coercive conditions;
		f) "Sexual Harassment" "(SH)" is defined as unwelcome sexual
		advances, requests for sexual favors, and other verbal or physical
		conduct of a sexual nature by the Contractor's Personnel with other Contractor's or Employer's Personnel;
		g) "Contractor's Personnel" is as defined in Sub- Clause 1 (ii) of
		the General Conditions of Contract; and
		h) "Employer's personnel" is as defined in GCC Sub-Clause 1 (nn)
		of the General Conditions of Contract. A non-exhaustive list of (i) behaviors which constitute SEA and (ii)
		behaviors which constitute SH is attached to the Code of Conduct
		form in Section IV
2. Source of Funds	2.1	The Borrower or Recipient (hereinafter called "Borrower") specified in the RDS has received on has applied for financing (hereinafter
		in the BDS has received or has applied for financing (hereinafter called "funds") from the International Bank for Reconstruction and
		Development or the International Development Association
		(hereinafter called "the Bank") in an amount specified in the BDS,
		toward the project named in the BDS. The Borrower intends to apply a portion of the funds to eligible payments under the contract(s) for
		which this bidding document is issued.
		- -
	2.2	Description the Alex Davids 211.1
	2.2	Payment by the Bank will be made only at the request of the Borrower and upon approval by the Bank, and will be subject, in all
		respects, to the terms and conditions of the Loan (or other financing)
		Agreement. The Loan (or other financing) Agreement prohibits a
		withdrawal from the loan account for the purpose of any payment to
		persons or entities, or for any import of goods, equipment, plant, or materials, if such payment or import is prohibited by a decision of the
		United Nations Security Council taken under Chapter VII of the
		Charter of the United Nations. No party other than the Borrower shall

		derive any rights from the Loan (or other financing) Agreement or have any claim to the proceeds of the Loan (or other financing).
3. Fraud and	3.1	The Bank requires compliance with the Bank's Anti-Corruption
Corruption		Guidelines and its prevailing sanctions policies and procedures as set
_		forth in the WBG's Sanctions Framework, as set forth in Section VI.
	3.2	In further pursuance of this policy, bidders shall permit and shall
		cause their agents (where declared or not), subcontractors,
		subconsultants, service providers, suppliers, and personnel, to permit
		the Bank to inspect all accounts, records and other documents relating to any initial selection process, prequalification process, bid
		submission, proposal submission, and contract performance (in the
		case of award), and to have them audited by auditors appointed by the
		Bank.
4. Eligible Bidders	4.1	A Bidder may be a firm that is a private entity, or a state-owned
		enterprise or institution, subject to ITB 4.6, or any combination of
		them in the form of a joint venture (JV), under an existing agreement,
		or with the intent to enter into such an agreement supported by a letter of intent. In the case of a joint venture, all members shall be jointly
		and severally liable for the execution of the entire Contract in
		accordance with the Contract terms. The JV shall nominate a
		Representative who shall have the authority to conduct all business
		for and on behalf of any and all the members of the JV during the
		Bidding process and, in the event the JV is awarded the Contract,
		during contract execution. Unless specified in the BDS, there is no
	4.2	limit on the number of members in a JV.
	4.2	A Bidder shall not have a conflict of interest. All Bidders found to have a conflict of interest shall be disqualified. A Bidder may be
		considered to have a conflict of interest for the purpose of this
		Bidding process, if the Bidder:
		a) directly or indirectly controls, is controlled by or is under common
		control with another Bidder; or
		b) receives or has received any direct or indirect subsidy from another
		Bidder; or
		c) has the same legal representative as another Bidder; or
		d) has a relationship with another Bidder, directly or through common third parties, that puts it in a position to influence the Bid of
		another Bidder, or influence the decisions of the Employer
		regarding this bidding process; or
		e) or any of its affiliates participated as a consultant in the preparation
		of the design or technical specifications of the works that are the
		subject of the Bid; or
		f) or any of its affiliates has been hired (or is proposed to be hired) by
		the Employer or Borrower as Project Manager for the Contract
		implementation; g) would be providing goods, works, or non-consulting services
		resulting from or directly related to consulting services for the
		preparation or implementation of the project specified in the BDS
		ITB 2.1 that it provided or were provided by any affiliate that
		directly or indirectly controls, is controlled by, or is under
		common control with that firm;
		h) has a close business or family relationship with a professional staff
		of the Borrower (or of the project implementing agency, or of a recipient of a part of the loan) who: (i) are directly or indirectly
		involved in the preparation of the bidding document or
		specifications of the contract, and/or the Bid evaluation process
		of such contract; or (ii) would be involved in the implementation
		or supervision of such contract unless the conflict stemming from
		such relationship has been resolved in a manner acceptable to the
		Bank throughout the procurement process and execution of the
	4.3	contract. A firm that is a Ridder (either individually or as a IV member) shall
	4.3	A firm that is a Bidder (either individually or as a JV member) shall not participate in more than one Bid, except for permitted alternative
		not participate in more than one bid, except for permitted atternative

	4.4	Bids. This includes participation as a Subcontractor in other Bids. Such participation shall result in the disqualification of all Bids in which the firm is involved. A firm that is not a Bidder or a JV member may participate as a subcontractor in more than one Bid. A Bidder may have the nationality of any country, subject to the
	4.5	restrictions pursuant to ITB 4.8. A Bidder shall be deemed to have the nationality of a country if the Bidder is constituted, incorporated or registered in and operates in conformity with the provisions of the laws of that country, as evidenced by its articles of incorporation (or equivalent documents of constitution or association) and its registration documents, as the case may be. This criterion also shall apply to the determination of the nationality of proposed subcontractors or subconsultants for any part of the Contract including related Services. A Bidder that has been sanctioned by the Bank, pursuant to the
		Bank's Anti-Corruption Guidelines, in accordance with its prevailing sanctions policies and procedures as set forth in the WBG's Sanctions Framework as described in Section VI paragraph 2.2 d., shall be ineligible to be prequalified for, initially selected for, bid for, propose for, or be awarded a Bank-financed contract or benefit from a Bank-financed contract, financially or otherwise, during such period of time as the Bank shall have determined. The list of debarred firms and individuals is available at the electronic address specified in the BDS.
	4.6	Bidders that are state-owned enterprises or institutions in the Employer's Country may be eligible to compete and be awarded a Contract(s) only if they can establish, in a manner acceptable to the Bank, that they (i) are legally and financially autonomous (ii) operate under commercial law, and (iii) are not under supervision of the Employer.
	4.7	A Bidder shall not be under suspension from Bidding by the Employer as the result of the operation of a Bid–Securing or Proposal-Securing Declaration.
	4.8	Firms and individuals may be ineligible if so indicated in Section V and (a) as a matter of law or official regulations, the Borrower's country prohibits commercial relations with that country, provided that the Bank is satisfied that such exclusion does not preclude effective competition for the supply of goods or the contracting of works or services required; or (b) by an act of compliance with a decision of the United Nations Security Council taken under Chapter VII of the Charter of the United Nations, the Borrower's country prohibits any import of goods or contracting of works or services from that country, or any payments to any country, person, or entity in that country. When the Works are implemented across jurisdictional boundaries (and more than one country is a Borrower, and is involved in the procurement), then exclusion of a firm or individual on the basis of ITB 4.8 (a) above by any country may be applied to that procurement across other countries involved, if the Bank and the Borrowers involved in the procurement agree.
	4.9	A Bidder shall provide such documentary evidence of eligibility satisfactory to the Employer, as the Employer shall reasonably request.
	4.10	A firm that is under a sanction of debarment by the Borrower from being awarded a contract is eligible to participate in this procurement, unless the Bank, at the Borrower's request, is satisfied that the debarment; a) relates to fraud or corruption, and b) followed a judicial or administrative proceeding that afforded the firm adequate due process.
5. Eligible Materials, Equipment and Services	5.1	The materials, equipment and services to be supplied under the Contract and financed by the Bank may have their origin in any country subject to the restrictions specified in Section V, Eligible

	Countries, and all expenditures under the Contract will not contraven such restrictions. At the Employer's request, Bidders may be require to provide evidence of the origin of materials, equipment an services.

B. CONTENTS OF BIDDING DOCUMENTS

Th Sections of Bioding	6.1	The bidding document consists of Parts 1, 2, and 3, which include all the
6. Sections of Bidding Documents	0.1	sections specified below, and which should be read in conjunction with
Documents		any Addenda issued in accordance with ITB 8.
		PART 1 Bidding Procedures
		· Section I - Instructions to Bidders (ITB)
		Section II - Bid Data Sheet (BDS)
		Section III - Evaluation and Qualification Criteria
		· Section IV - Bidding Forms
		· Section V - Eligible Countries
		· Section VI - Fraud and Corruption
		PART 2 Works' Requirements
		· Section VII - Works' Requirements
		PART 3 Conditions of Contract and Contract Forms
		· Section VIII - General Conditions of Contract (GCC)
		· Section IX - Particular Conditions of Contract (PCC)
		· Section X - Contract Forms
	6.2	The Specific Procurement Notice - Request for Bids (RFB) issued by the
		Employer is part of this bidding document.
	6.3	Unless obtained directly from the Employer, the Employer is not
		responsible for the completeness of the bidding document, responses to
		requests for clarification, the minutes of the pre-bid meeting (if any), or
		Addenda to the bidding document in accordance with ITB 8. In case of
		any contradiction, documents obtained directly from the Employer shall
		prevail.
	6.4	The Bidder is expected to examine all instructions, forms, terms, and
	0.4	specifications in the bidding document and to furnish through the system
		with its Bid all information and documentation as is required by the
		bidding document.
7 Clarification of Pidding	7.1	A prospective Bidder requiring any clarification of the Bidding
7. Clarification of Bidding	/.1	
Document, Site Visit, Pre-		Documents may notify the Employer through NeST at least seven (7)
Bid Meeting		days for open competitive methods and three (3) days in the case of other
		I hidding methods prior to hid submission deadline:
		bidding methods prior to bid submission deadline;
		a) The Employer will respond in writing to any request for clarification
		a) The Employer will respond in writing to any request for clarification through NeST, provided that such request is received prior to the
		a) The Employer will respond in writing to any request for clarification through NeST, provided that such request is received prior to the deadline for submission of Bids. Should the clarification result in
		a) The Employer will respond in writing to any request for clarification through NeST, provided that such request is received prior to the deadline for submission of Bids. Should the clarification result in changes to the essential elements of the bidding document, the Employer
		a) The Employer will respond in writing to any request for clarification through NeST, provided that such request is received prior to the deadline for submission of Bids. Should the clarification result in changes to the essential elements of the bidding document, the Employer shall amend the bidding document following the procedure under ITB 8
		a) The Employer will respond in writing to any request for clarification through NeST, provided that such request is received prior to the deadline for submission of Bids. Should the clarification result in changes to the essential elements of the bidding document, the Employer shall amend the bidding document following the procedure under ITB 8 and ITB 22.2.
		a) The Employer will respond in writing to any request for clarification through NeST, provided that such request is received prior to the deadline for submission of Bids. Should the clarification result in changes to the essential elements of the bidding document, the Employer shall amend the bidding document following the procedure under ITB 8 and ITB 22.2. b) The PE will within one (1) to three (3) days after receiving the request
		a) The Employer will respond in writing to any request for clarification through NeST, provided that such request is received prior to the deadline for submission of Bids. Should the clarification result in changes to the essential elements of the bidding document, the Employer shall amend the bidding document following the procedure under ITB 8 and ITB 22.2. b) The PE will within one (1) to three (3) days after receiving the request for clarification for non-competitive tendering methods and open
		a) The Employer will respond in writing to any request for clarification through NeST, provided that such request is received prior to the deadline for submission of Bids. Should the clarification result in changes to the essential elements of the bidding document, the Employer shall amend the bidding document following the procedure under ITB 8 and ITB 22.2. b) The PE will within one (1) to three (3) days after receiving the request for clarification for non-competitive tendering methods and open competitive methods respectively respond and publish through NeST.
		a) The Employer will respond in writing to any request for clarification through NeST, provided that such request is received prior to the deadline for submission of Bids. Should the clarification result in changes to the essential elements of the bidding document, the Employer shall amend the bidding document following the procedure under ITB 8 and ITB 22.2. b) The PE will within one (1) to three (3) days after receiving the request for clarification for non-competitive tendering methods and open competitive methods respectively respond and publish through NeST. c) PE's response shall include a description of the inquiry without
		a) The Employer will respond in writing to any request for clarification through NeST, provided that such request is received prior to the deadline for submission of Bids. Should the clarification result in changes to the essential elements of the bidding document, the Employer shall amend the bidding document following the procedure under ITB 8 and ITB 22.2. b) The PE will within one (1) to three (3) days after receiving the request for clarification for non-competitive tendering methods and open competitive methods respectively respond and publish through NeST. c) PE's response shall include a description of the inquiry without identifying its source.
	7.2	a) The Employer will respond in writing to any request for clarification through NeST, provided that such request is received prior to the deadline for submission of Bids. Should the clarification result in changes to the essential elements of the bidding document, the Employer shall amend the bidding document following the procedure under ITB 8 and ITB 22.2. b) The PE will within one (1) to three (3) days after receiving the request for clarification for non-competitive tendering methods and open competitive methods respectively respond and publish through NeST. c) PE's response shall include a description of the inquiry without identifying its source. The Bidder is advised to visit and examine the Site of Works and its
	7.2	a) The Employer will respond in writing to any request for clarification through NeST, provided that such request is received prior to the deadline for submission of Bids. Should the clarification result in changes to the essential elements of the bidding document, the Employer shall amend the bidding document following the procedure under ITB 8 and ITB 22.2. b) The PE will within one (1) to three (3) days after receiving the request for clarification for non-competitive tendering methods and open competitive methods respectively respond and publish through NeST. c) PE's response shall include a description of the inquiry without identifying its source. The Bidder is advised to visit and examine the Site of Works and its surroundings and obtain for itself on its own responsibility all
	7.2	a) The Employer will respond in writing to any request for clarification through NeST, provided that such request is received prior to the deadline for submission of Bids. Should the clarification result in changes to the essential elements of the bidding document, the Employer shall amend the bidding document following the procedure under ITB 8 and ITB 22.2. b) The PE will within one (1) to three (3) days after receiving the request for clarification for non-competitive tendering methods and open competitive methods respectively respond and publish through NeST. c) PE's response shall include a description of the inquiry without identifying its source. The Bidder is advised to visit and examine the Site of Works and its surroundings and obtain for itself on its own responsibility all information that may be necessary for preparing the bid and entering into
	7.2	a) The Employer will respond in writing to any request for clarification through NeST, provided that such request is received prior to the deadline for submission of Bids. Should the clarification result in changes to the essential elements of the bidding document, the Employer shall amend the bidding document following the procedure under ITB 8 and ITB 22.2. b) The PE will within one (1) to three (3) days after receiving the request for clarification for non-competitive tendering methods and open competitive methods respectively respond and publish through NeST. c) PE's response shall include a description of the inquiry without identifying its source. The Bidder is advised to visit and examine the Site of Works and its surroundings and obtain for itself on its own responsibility all
	7.2	a) The Employer will respond in writing to any request for clarification through NeST, provided that such request is received prior to the deadline for submission of Bids. Should the clarification result in changes to the essential elements of the bidding document, the Employer shall amend the bidding document following the procedure under ITB 8 and ITB 22.2. b) The PE will within one (1) to three (3) days after receiving the request for clarification for non-competitive tendering methods and open competitive methods respectively respond and publish through NeST. c) PE's response shall include a description of the inquiry without identifying its source. The Bidder is advised to visit and examine the Site of Works and its surroundings and obtain for itself on its own responsibility all information that may be necessary for preparing the bid and entering into
	7.2	a) The Employer will respond in writing to any request for clarification through NeST, provided that such request is received prior to the deadline for submission of Bids. Should the clarification result in changes to the essential elements of the bidding document, the Employer shall amend the bidding document following the procedure under ITB 8 and ITB 22.2. b) The PE will within one (1) to three (3) days after receiving the request for clarification for non-competitive tendering methods and open competitive methods respectively respond and publish through NeST. c) PE's response shall include a description of the inquiry without identifying its source. The Bidder is advised to visit and examine the Site of Works and its surroundings and obtain for itself on its own responsibility all information that may be necessary for preparing the bid and entering into a contract for construction of the Works. The costs of visiting the Site
		a) The Employer will respond in writing to any request for clarification through NeST, provided that such request is received prior to the deadline for submission of Bids. Should the clarification result in changes to the essential elements of the bidding document, the Employer shall amend the bidding document following the procedure under ITB 8 and ITB 22.2. b) The PE will within one (1) to three (3) days after receiving the request for clarification for non-competitive tendering methods and open competitive methods respectively respond and publish through NeST. c) PE's response shall include a description of the inquiry without identifying its source. The Bidder is advised to visit and examine the Site of Works and its surroundings and obtain for itself on its own responsibility all information that may be necessary for preparing the bid and entering into a contract for construction of the Works. The costs of visiting the Site shall be at the Bidder's own expense.
		a) The Employer will respond in writing to any request for clarification through NeST, provided that such request is received prior to the deadline for submission of Bids. Should the clarification result in changes to the essential elements of the bidding document, the Employer shall amend the bidding document following the procedure under ITB 8 and ITB 22.2. b) The PE will within one (1) to three (3) days after receiving the request for clarification for non-competitive tendering methods and open competitive methods respectively respond and publish through NeST. c) PE's response shall include a description of the inquiry without identifying its source. The Bidder is advised to visit and examine the Site of Works and its surroundings and obtain for itself on its own responsibility all information that may be necessary for preparing the bid and entering into a contract for construction of the Works. The costs of visiting the Site shall be at the Bidder's own expense. The Bidder and any of its personnel or agents will be granted permission by the Employer to enter upon its premises and lands for the purpose of
		a) The Employer will respond in writing to any request for clarification through NeST, provided that such request is received prior to the deadline for submission of Bids. Should the clarification result in changes to the essential elements of the bidding document, the Employer shall amend the bidding document following the procedure under ITB 8 and ITB 22.2. b) The PE will within one (1) to three (3) days after receiving the request for clarification for non-competitive tendering methods and open competitive methods respectively respond and publish through NeST. c) PE's response shall include a description of the inquiry without identifying its source. The Bidder is advised to visit and examine the Site of Works and its surroundings and obtain for itself on its own responsibility all information that may be necessary for preparing the bid and entering into a contract for construction of the Works. The costs of visiting the Site shall be at the Bidder's own expense. The Bidder and any of its personnel or agents will be granted permission by the Employer to enter upon its premises and lands for the purpose of such visit, but only upon the express condition that the Bidder, its
		a) The Employer will respond in writing to any request for clarification through NeST, provided that such request is received prior to the deadline for submission of Bids. Should the clarification result in changes to the essential elements of the bidding document, the Employer shall amend the bidding document following the procedure under ITB 8 and ITB 22.2. b) The PE will within one (1) to three (3) days after receiving the request for clarification for non-competitive tendering methods and open competitive methods respectively respond and publish through NeST. c) PE's response shall include a description of the inquiry without identifying its source. The Bidder is advised to visit and examine the Site of Works and its surroundings and obtain for itself on its own responsibility all information that may be necessary for preparing the bid and entering into a contract for construction of the Works. The costs of visiting the Site shall be at the Bidder's own expense. The Bidder and any of its personnel or agents will be granted permission by the Employer to enter upon its premises and lands for the purpose of such visit, but only upon the express condition that the Bidder, its personnel, and agents will release and indemnify the Employer and its
		a) The Employer will respond in writing to any request for clarification through NeST, provided that such request is received prior to the deadline for submission of Bids. Should the clarification result in changes to the essential elements of the bidding document, the Employer shall amend the bidding document following the procedure under ITB 8 and ITB 22.2. b) The PE will within one (1) to three (3) days after receiving the request for clarification for non-competitive tendering methods and open competitive methods respectively respond and publish through NeST. c) PE's response shall include a description of the inquiry without identifying its source. The Bidder is advised to visit and examine the Site of Works and its surroundings and obtain for itself on its own responsibility all information that may be necessary for preparing the bid and entering into a contract for construction of the Works. The costs of visiting the Site shall be at the Bidder's own expense. The Bidder and any of its personnel or agents will be granted permission by the Employer to enter upon its premises and lands for the purpose of such visit, but only upon the express condition that the Bidder, its personnel, and agents will release and indemnify the Employer and its personnel and agents from and against all liability in respect thereof, and
		a) The Employer will respond in writing to any request for clarification through NeST, provided that such request is received prior to the deadline for submission of Bids. Should the clarification result in changes to the essential elements of the bidding document, the Employer shall amend the bidding document following the procedure under ITB 8 and ITB 22.2. b) The PE will within one (1) to three (3) days after receiving the request for clarification for non-competitive tendering methods and open competitive methods respectively respond and publish through NeST. c) PE's response shall include a description of the inquiry without identifying its source. The Bidder is advised to visit and examine the Site of Works and its surroundings and obtain for itself on its own responsibility all information that may be necessary for preparing the bid and entering into a contract for construction of the Works. The costs of visiting the Site shall be at the Bidder's own expense. The Bidder and any of its personnel or agents will be granted permission by the Employer to enter upon its premises and lands for the purpose of such visit, but only upon the express condition that the Bidder, its personnel, and agents will release and indemnify the Employer and its personnel and agents from and against all liability in respect thereof, and will be responsible for death or personal injury, loss of or damage to
		a) The Employer will respond in writing to any request for clarification through NeST, provided that such request is received prior to the deadline for submission of Bids. Should the clarification result in changes to the essential elements of the bidding document, the Employer shall amend the bidding document following the procedure under ITB 8 and ITB 22.2. b) The PE will within one (1) to three (3) days after receiving the request for clarification for non-competitive tendering methods and open competitive methods respectively respond and publish through NeST. c) PE's response shall include a description of the inquiry without identifying its source. The Bidder is advised to visit and examine the Site of Works and its surroundings and obtain for itself on its own responsibility all information that may be necessary for preparing the bid and entering into a contract for construction of the Works. The costs of visiting the Site shall be at the Bidder's own expense. The Bidder and any of its personnel or agents will be granted permission by the Employer to enter upon its premises and lands for the purpose of such visit, but only upon the express condition that the Bidder, its personnel, and agents will release and indemnify the Employer and its personnel and agents from and against all liability in respect thereof, and will be responsible for death or personal injury, loss of or damage to property, and any other loss, damage, costs, and expenses incurred as a
	7.3	a) The Employer will respond in writing to any request for clarification through NeST, provided that such request is received prior to the deadline for submission of Bids. Should the clarification result in changes to the essential elements of the bidding document, the Employer shall amend the bidding document following the procedure under ITB 8 and ITB 22.2. b) The PE will within one (1) to three (3) days after receiving the request for clarification for non-competitive tendering methods and open competitive methods respectively respond and publish through NeST. c) PE's response shall include a description of the inquiry without identifying its source. The Bidder is advised to visit and examine the Site of Works and its surroundings and obtain for itself on its own responsibility all information that may be necessary for preparing the bid and entering into a contract for construction of the Works. The costs of visiting the Site shall be at the Bidder's own expense. The Bidder and any of its personnel or agents will be granted permission by the Employer to enter upon its premises and lands for the purpose of such visit, but only upon the express condition that the Bidder, its personnel, and agents will release and indemnify the Employer and its personnel and agents from and against all liability in respect thereof, and will be responsible for death or personal injury, loss of or damage to property, and any other loss, damage, costs, and expenses incurred as a result of the inspection.
		a) The Employer will respond in writing to any request for clarification through NeST, provided that such request is received prior to the deadline for submission of Bids. Should the clarification result in changes to the essential elements of the bidding document, the Employer shall amend the bidding document following the procedure under ITB 8 and ITB 22.2. b) The PE will within one (1) to three (3) days after receiving the request for clarification for non-competitive tendering methods and open competitive methods respectively respond and publish through NeST. c) PE's response shall include a description of the inquiry without identifying its source. The Bidder is advised to visit and examine the Site of Works and its surroundings and obtain for itself on its own responsibility all information that may be necessary for preparing the bid and entering into a contract for construction of the Works. The costs of visiting the Site shall be at the Bidder's own expense. The Bidder and any of its personnel or agents will be granted permission by the Employer to enter upon its premises and lands for the purpose of such visit, but only upon the express condition that the Bidder, its personnel, and agents will release and indemnify the Employer and its personnel and agents from and against all liability in respect thereof, and will be responsible for death or personal injury, loss of or damage to property, and any other loss, damage, costs, and expenses incurred as a result of the inspection. If so specified in the BDS, the Bidder's designated representative is
	7.3	a) The Employer will respond in writing to any request for clarification through NeST, provided that such request is received prior to the deadline for submission of Bids. Should the clarification result in changes to the essential elements of the bidding document, the Employer shall amend the bidding document following the procedure under ITB 8 and ITB 22.2. b) The PE will within one (1) to three (3) days after receiving the request for clarification for non-competitive tendering methods and open competitive methods respectively respond and publish through NeST. c) PE's response shall include a description of the inquiry without identifying its source. The Bidder is advised to visit and examine the Site of Works and its surroundings and obtain for itself on its own responsibility all information that may be necessary for preparing the bid and entering into a contract for construction of the Works. The costs of visiting the Site shall be at the Bidder's own expense. The Bidder and any of its personnel or agents will be granted permission by the Employer to enter upon its premises and lands for the purpose of such visit, but only upon the express condition that the Bidder, its personnel, and agents will release and indemnify the Employer and its personnel and agents from and against all liability in respect thereof, and will be responsible for death or personal injury, loss of or damage to property, and any other loss, damage, costs, and expenses incurred as a result of the inspection. If so specified in the BDS, the Bidder's designated representative is invited to attend a pre-Bid meeting and/or a Site of Works visit. The
	7.3	a) The Employer will respond in writing to any request for clarification through NeST, provided that such request is received prior to the deadline for submission of Bids. Should the clarification result in changes to the essential elements of the bidding document, the Employer shall amend the bidding document following the procedure under ITB 8 and ITB 22.2. b) The PE will within one (1) to three (3) days after receiving the request for clarification for non-competitive tendering methods and open competitive methods respectively respond and publish through NeST. c) PE's response shall include a description of the inquiry without identifying its source. The Bidder is advised to visit and examine the Site of Works and its surroundings and obtain for itself on its own responsibility all information that may be necessary for preparing the bid and entering into a contract for construction of the Works. The costs of visiting the Site shall be at the Bidder's own expense. The Bidder and any of its personnel or agents will be granted permission by the Employer to enter upon its premises and lands for the purpose of such visit, but only upon the express condition that the Bidder, its personnel, and agents will release and indemnify the Employer and its personnel and agents from and against all liability in respect thereof, and will be responsible for death or personal injury, loss of or damage to property, and any other loss, damage, costs, and expenses incurred as a result of the inspection. If so specified in the BDS, the Bidder's designated representative is invited to attend a pre-Bid meeting and/or a Site of Works visit. The purpose of the meeting will be to clarify issues and to answer questions
	7.3	a) The Employer will respond in writing to any request for clarification through NeST, provided that such request is received prior to the deadline for submission of Bids. Should the clarification result in changes to the essential elements of the bidding document, the Employer shall amend the bidding document following the procedure under ITB 8 and ITB 22.2. b) The PE will within one (1) to three (3) days after receiving the request for clarification for non-competitive tendering methods and open competitive methods respectively respond and publish through NeST. c) PE's response shall include a description of the inquiry without identifying its source. The Bidder is advised to visit and examine the Site of Works and its surroundings and obtain for itself on its own responsibility all information that may be necessary for preparing the bid and entering into a contract for construction of the Works. The costs of visiting the Site shall be at the Bidder's own expense. The Bidder and any of its personnel or agents will be granted permission by the Employer to enter upon its premises and lands for the purpose of such visit, but only upon the express condition that the Bidder, its personnel, and agents will release and indemnify the Employer and its personnel and agents from and against all liability in respect thereof, and will be responsible for death or personal injury, loss of or damage to property, and any other loss, damage, costs, and expenses incurred as a result of the inspection. If so specified in the BDS, the Bidder's designated representative is invited to attend a pre-Bid meeting and/or a Site of Works visit. The

		Employer not later than one week before the meeting.
	7.6	Minutes of the pre-Bid meeting, if applicable, including the text of the questions asked by Bidders, without identifying the source, and the responses given, together with any responses prepared after the meeting, will be transmitted promptly to all Bidders who have acquired the bidding document in accordance with ITB 6.3 Any modification to the bidding document that may become necessary as a result of the pre-Bid meeting shall be made by the Employer exclusively through the issue of an addendum pursuant to ITB 8 and not through the minutes of the pre-Bid meeting. Nonattendance at the pre-Bid meeting will not be a cause for disqualification of a Bidder.
8. Amendment of Bidding Document	8.1	At any time prior to the deadline for submission of bids, the Employer may amend the bidding document by issuing addenda.
	8.2	Any addendum issued shall be part of the bidding document and shall be communicated in writing to all who have obtained the bidding document from the Employer in accordance with ITB 6. The Employer shall also promptly publish the addendum on the Employer's web page in accordance with ITB 7.1.
	8.3	To give prospective Bidders reasonable time in which to take an addendum into account in preparing their Bids, the Employer may, at its discretion, extend the deadline for the submission of Bids, pursuant to ITB 22.2.

C. PREPARATION OF BIDS

9. Cost of Bidding	9.1	The Bidder shall bear all costs associated with the preparation and submission of its Bid, and the Employer shall in no case be responsible or liable for those costs, regardless of the conduct or
10. Language of Bid	10.1	outcome of the Bidding process. The Bid, as well as all correspondence and documents relating to the Bid exchanged by the Bidder and the Employer, shall be written in the language specified in the BDS. Supporting documents and printed literature that are part of the Bid may be in another language provided they are accompanied by an accurate translation of the relevant passages in the language specified in the BDS, in which case, for purposes of interpretation of the Bid, such translation shall govern.
11. Documents	11.1	The Bid shall comprise the following:
Comprising the Bid		a) Letter of Bid prepared in accordance with ITB 12;
		b) Bill of Quantities or Activity Schedule : completed in accordance with ITB 12 and ITB 14, as specified in the BDS ;
		c) Bid Security or Bid-Securing Declaration, in accordance with ITB 19.1;
		d) Alternative Bid , if permissible, in accordance with ITB 13;
		e) Authorization: written confirmation authorizing the signatory of the Bid to commit the Bidder, in accordance with ITB 20.3;
		f) Bidder's Eligibility: documentary evidence in accordance with ITB 17 establishing the Bidder's eligibility to Bid;
		 g) Qualifications: documentary evidence in accordance with ITB 17 establishing the Bidder's qualifications to perform the contract if its Bid is accepted;
		h) Conformity: a technical proposal in accordance with ITB 16;
		i) Code of Conduct for Contractor's Personnel (ES)
		j) Management Strategy and Implementation Plans (MSIP) to manage the (ES) risks.
		k) any other document required in the BDS.
	11.2	In addition to the requirements under ITB 11.1, Bids submitted by a JV shall include a copy of the Joint Venture Agreement entered into by all members. Alternatively, a letter of intent to execute a Joint Venture Agreement in the event of a successful bid shall be signed by all members and submitted with the Bid, together with a copy of the proposed Agreement.
	11.3	The Bidder shall furnish in the Letter of Bid information on commissions and gratuities, if any, paid or to be paid to agents or any other party relating to this Bid.
12. Letter of Bid and Schedules	12.1	The Letter of Bid and Schedules shall be prepared using the relevant forms furnished in Section IV, Bidding Forms. The forms must be completed without any alterations to the text, and no substitutes shall be accepted except as provided under ITB 20.3. All blank spaces shall be filled in with the information requested.
13. Alternative Bids	13.1	Unless otherwise specified in the BDS, alternative Bids shall not be considered.
	13.2	When alternative times for completion are explicitly invited, a statement to that effect will be included in the BDS and the method of evaluating different alternative times for completion will be described in Section III, Evaluation and Qualification Criteria.
	13.3	Except as provided under ITB 13.4 below, Bidders wishing to offer technical alternatives to the requirements of the bidding document must first price the Employer's design as described in the bidding

		document and shall further provide all information necessary for a
		complete evaluation of the alternative by the Employer, including
		drawings, design calculations, technical specifications, breakdown of
		prices, and proposed construction methodology and other relevant
		details. Only the technical alternatives, if any, of the Bidder with the
		Most Advantageous Bid conforming to the basic technical
		requirements shall be considered by the Employer.
	12.4	
	13.4	When specified in the BDS, Bidders are permitted to submit
		alternative technical solutions for specified parts of the Works. Such
		parts will be identified in the BDS and described in Section VII,
		Works' Requirements. The method for their evaluation will be
		stipulated in BDS.
14. Bid Prices and	14.1	The prices and discounts quoted by the Bidder in the Letter of Bid
Discounts		and in the Activity Schedule or Bill of Quantities shall conform to
		the requirements specified below.
	14.2	The Bidder shall submit a Bid for the whole of the Works described
	14.2	
		in ITB 1.1 by filling in prices through the system for all items of the
		Works, as identified in Section IV. Bidding Forms. In case of
		admeasurement contracts, the Bidder shall fill in rates and prices for
		all items of the Works described in the Bill of Quantities. Items
		against which no rate or price is entered by the Bidder will not be
		paid for by the Employer when executed and shall be deemed
		covered by the rates for other items and prices in the Bill of
		Quantities.
	14.3	The price to be quoted in the Letter of Bid, in accordance with ITB
	14.5	12.1, shall be the total price of the Bid, excluding any discounts
		•
		offered.
	14.4	The Bidder shall quote any discounts and indicate the methodology
		for their application in the Letter of Bid in accordance with ITB 12.1.
	14.5	Unless otherwise specified in the BDS and the Conditions of
		Contract, the prices quoted by the Bidder shall be fixed. If the prices
		quoted by the Bidder are subject to adjustment during the
		performance of the Contract in accordance with the provisions of the
		Conditions of Contract, the Bidder shall furnish the indices and
		weightings for the price adjustment formulae in the Schedule of
		Adjustment Data in Section IV- Bidding Forms and the Employer
		may require the Bidder to justify its proposed indices and
		weightings.
	14.6	If so specified in ITB 1.1, Bids are invited for individual lots
		(contracts) or for any combination of lots (packages). Bidders
		wishing to offer discounts for the award of more than one Contract
		shall specify in their Bid the price reductions applicable to each
		package, or alternatively, to individual Contracts within the package.
		Discounts shall be submitted in accordance with ITB 14.4, provided
		the Bids for all lots (contracts) are opened at the same time.
	147	
	14.7	All duties, taxes, and other levies payable by the Contractor under
		the Contract, or for any other cause, as of the date 28 days prior to
		the deadline for submission of Bids, shall be included in the rates and
		prices and the total Bid price submitted by the Bidder.
		In the Lump Sum contracts:
		All duties, taxes, and other levies payable by the Contractor under
		the Contract, or for any other cause, as of the date 28 days prior to
		the deadline for submission of Bids, shall be included in the total Bid
		price submitted by the Bidder.
15. Currencies of Bid and	15.1	The currency(ies) of the Bid and the currency(ies) of payments shall
	13.1	
Payment	150	be the same and shall be as specified in the BDS.
	15.2	Bidders may be required by the Employer to justify, to the
		Employer's satisfaction, their local and foreign currency
		requirements, and to substantiate that the amounts included in the
		unit rates and prices and shown in the Schedule of Adjustment Data
		are reasonable, in which case a detailed breakdown of the foreign
		currency requirements shall be provided by Bidders.
		J 1

	I	
		In Lump Sum contracts: Bidders may be required by the Employer to justify, to the Employer's satisfaction, their local and foreign currency requirements, and to substantiate that the amounts included in the Lump-Sum, in which case a detailed breakdown of the foreign currency requirements shall be provided by Bidders.
16. Documents	16.1	The Bidder shall furnish a technical proposal including a statement
Comprising the		of work methods, equipment, personnel, schedule and any other
Technical Proposal		information as stipulated in Section IV, Bidding Forms, in sufficient
		detail to demonstrate the adequacy of the Bidders' proposal to meet
		the work's requirements and the completion time.
17. Documents	17.1	To establish Bidder's eligibility in accordance with ITB 4, Bidders shall
Establishing the	17.1	complete the Letter of Bid, included in Section IV, Bidding Forms.
Eligibility and	17.2	-
Qualifications of the	17.2	In accordance with Section III, Evaluation and Qualification Criteria,
Bidder		to establish its qualifications to perform the Contract, the Bidder
Bluder		shall provide the information requested in the corresponding
		information sheets included in Section IV, Bidding Forms.
	17.3	If a margin of preference applies as specified in accordance with ITB
		33.1, domestic Bidders, individually or in joint ventures, applying for
		eligibility for domestic preference shall supply all information
		required to satisfy the criteria for eligibility specified in accordance
		with ITB 33.1.
18. Period of Validity of	18.1	Bids shall remain valid until the date specified in the BDS or any
Bids		extended date if amended by the Employer in accordance with ITB 8.
		A Bid that is not valid until the date specified in the BDS, or any
		extended date if amended by the Employer in accordance with ITB 8,
		shall be rejected by the Employer as nonresponsive.
	18.2	In exceptional circumstances, prior to the date of expiration of the
		Bid validity, the Employer may request Bidders to extend the period
		of validity of their Bids. The request and the responses shall be made
		in writing. If a Bid Security is requested in accordance with ITB 19,
		it shall also be extended for twenty-eight (28) days beyond the
		extended date for Bid validity. A Bidder may refuse the request
		without forfeiting its Bid Security. A Bidder granting the request
		shall not be required or permitted to modify its Bid, except as
		provided in ITB 18.3.
	18.3	If the award is delayed by a period exceeding fifty-six (56) days
		beyond the date of expiry of the Bid validity specified in accordance
		with ITB 18.1, the Contract price shall be determined as follows:
		a) in the case of fixed price contracts, the Contract price shall be the
		Bid price adjusted by the factor specified in the BDS;
		Note: The local currency portion of the Contract price shall be
		adjusted by a factor reflecting local inflation during the period of
		extension, and the foreign currency portion of the Contract price
		shall be adjusted by a factor reflecting the international inflation
		(in the country of the foreign currency) during the period of
		extension.
		b) in the case of adjustable price contracts, no adjustment shall be
		made; or
		c) in any case, Bid evaluation shall be based on the Bid price.
19. Bid Security	19.1	The Bidder shall furnish as part of its Bid, either a Bid-Securing
		Declaration or a Bid Security as specified in the BDS, in original
		form and, in the case of a Bid Security, in the amount and currency
		specified in the BDS.
	19.2	A Bid Securing Declaration shall use the form included in Section IV
		Bidding Forms. This form is available in the system during bid
		submission.
	19.3	If a Did Committee in a section 1. The Did Committee in a section 1.
		If a Bid Security is specified pursuant to ITB 19.1, the Bid Security shall
		be a demand guarantee in any of the following forms at the Bidder's
1		

		option:
		(a) an unconditional guarantee issued by a bank or non-bank
		financial institution (such as an insurance, bonding or surety
		company);
		(b) an irrevocable letter of credit;
		(c) a cashier's or certified check; or
		(d) another security specified in the BDS ,
		from a reputable source from an eligible country. If an unconditional
		guarantee is issued by a non-bank financial institution located outside
		the Employer's Country, the issuing non-bank financial institution shall have a correspondent financial institution located in the Employer's
		Country to make it enforceable, unless the Employer has agreed in
		writing, prior to Bid submission, that a correspondent financial
		institution is not required. In the case of a bank guarantee, the Bid
		Security shall be submitted either using the Bid Security Form included
		in Section IV, Bidding Forms, or in another substantially similar format approved by the Employer prior to Bid submission. The Bid Security
		shall be valid for twenty-eight (28) days beyond the original date of
		expiry of the Bid validity, or beyond any extended date if requested
		under ITB 18.2.
	19.4	If a Bid Security or Bid Securing Declaration is specified pursuant to
		ITB 19.1, any Bid not accompanied by a substantially responsive Bid Security or Bid-Securing Declaration shall be rejected by the
		Employer as non-responsive.
	19.5	If a Bid Security is specified pursuant to ITB 19.1, the Bid Security
		of unsuccessful Bidders shall be returned as promptly as possible
		upon the successful Bidder's signing the Contract and furnishing the
		Performance Security and if required in the BDS, the Environmental and Social (ES) Performance Security pursuant to ITB 48.
	19.6	The Bid Security of the successful Bidder shall be returned as
		promptly as possible once the successful Bidder has signed the
		Contract and furnished the required Performance Security. and if
		required in the BDS, the Environmental and Social (ES) Performance Security.
	19.7	The Bid Security may be forfeited:
		(a) if a Bidder withdraws its Bid prior to the expiry date of the Bid
		validity specified by the Bidder on the Letter of Bid, or any
		extension thereto provided by the Bidder; or (b) if the successful Bidder fails to:
		i. sign the Contract in accordance with ITB 47; or
		ii. (ii) furnish a Performance Security and if required in the
		BDS, the Environmental and Social (ES) Performance
<u> </u>	19.8	Security in accordance with ITB 48. The Bid Security or the Bid-Securing Declaration of a JV shall be in
	17.8	the name of the JV that submits the Bid. If the JV has not been
		constituted into a legally enforceable JV, at the time of Bidding, the
		Bid Security or the Bid-Securing Declaration shall be in the names of
		all future members as named in the letter of intent mentioned in ITB
 	19.9	4.1 and ITB 11.2. If a Bid Security is not required in the BDS, pursuant to ITB 19.1, and;
	17.7	(a) if a Bidder withdraws its Bid prior to the expiry date of the
		Bid validity specified by the Bidder on the Letter of Bid or any
		extended date provided by the Bidder; or
		(b) if the successful Bidder fails to:i. sign the Contract in accordance with ITB 47; or
		ii. furnish a Performance Security and if required in the
		BDS, the Environmental and Social (ES) Performance
		Security in accordance with ITB 48,
		the Borrower may, if provided for in the BDS, declare the Bidder ineligible to be awarded a contract by the Employer for
		Bidder mengiore to be awarded a contract by the Employer for

		a period of time stated in the BDS.
20. Format and Signing	20.1	The Bidder shall prepare documents comprising the Bid as described
of Bid		in ITB 11.
	20.2	Bidders shall mark as "CONFIDENTIAL" information in their Bids
		which is confidential to their business. This may include proprietary
		information, trade secrets, or commercial or financially sensitive
		information.
	20.3	
		the Bidder. This authorization shall consist of a written confirmation
		as specified in the BDS and shall be submitted through the system.
		The name and position held by each person signing the authorization
		must be typed or printed below the signature.
	20.4	In case the Bidder is a JV, the Bid shall be signed by an authorized
		representative of the JV on behalf of the JV, and so as to be legally
		binding on all the members as evidenced by a power of attorney
		signed by their legally authorized representatives.
	20.5	Any inter-lineation, erasures, or overwriting shall be valid only if
		they are signed or initialed by the person signing the Bid.

D. SUBMISSION AND OPENING OF BIDS

41 D'16 1	21.1	D'1 1 '4 1.1 1 N OT 1 111 '1 1.1 .
21. Bid Submission	21.1	Bids submitted through NeST shall be considered to be a true
		and legal version, duly authorized and duly executed by the
		Bidder, and intended to have binding legal effect. The Bidder
		shall properly name his soft copies of documents before
		submission through NeST.
	21.2	The bid shall bear e-signature or digital signatures for
		identity and authentication purposes and the identity of the
		Bidder may be verified with a follow-up due diligence
		process.
Ι	21.3	Bids submitted through NeST shall be received in full prior
		to the closing time as specified in ITB 22.1, and the Bidders
		shall receive an acknowledgment of receipt of bid or
		amendment through the system.
	21.4	Bidders must ensure the integrity, completeness, and
		authenticity of their submission; and in case of electronic
		records entered online and files containing the bid being
		unreadable for any reason, the bid submitted shall not be
		considered.
22. Deadline for	22.1	Bids shall be received by the Employer through NeST in a
Submission of Bids	22.1	manner specified under ITT 21.2 not later than the date and
		*
	22.2	time specified in the NeST.
	22.2	The Employer may, at its discretion, extend the deadline for the submission of Bids by amending the bidding document by ITB 8, in
		which case all rights and obligations of the Employer and Bidders
		previously subject to the deadline shall thereafter be subject to the
		deadline as extended.
23. Late Bids	23.1	NeST does not allow Bidder to submit its bid after the
		deadline for submission of bids in accordance with ITT 22
		[Deadline for Submission of Bids]
24. Withdrawal,	24.1	A Bidder may modify or substitute or withdraw its Bid after
Substitution, and		it has been submitted to the Employer through NeST. Such
Modification of Bids		modification or substitution or withdrawal should be made
		prior to the deadline for submission of Bids. Bidder shall
		receive an acknowledgment of receipt of any amendment of
		its submitted bid through the system.
	24.2	,
	24.2	No hid may be withdrawn, replaced or modified in the
	24.2	No bid may be withdrawn, replaced or modified in the interval between the deadline for submission of Bids and the
	24.2	interval between the deadline for submission of Bids and the
	24.2	interval between the deadline for submission of Bids and the expiration of the period of bid validity specified by the
	24.2	interval between the deadline for submission of Bids and the expiration of the period of bid validity specified by the Bidder on the Bid Form. Withdrawal of a bid during this
l I	24.2	interval between the deadline for submission of Bids and the expiration of the period of bid validity specified by the Bidder on the Bid Form. Withdrawal of a bid during this interval shall result in execution of Bid Securing
	24.2	interval between the deadline for submission of Bids and the expiration of the period of bid validity specified by the Bidder on the Bid Form. Withdrawal of a bid during this interval shall result in execution of Bid Securing Declaration, pursuant to the ITT 18.1 [Bid Security or Bid
		interval between the deadline for submission of Bids and the expiration of the period of bid validity specified by the Bidder on the Bid Form. Withdrawal of a bid during this interval shall result in execution of Bid Securing Declaration, pursuant to the ITT 18.1 [Bid Security or Bid Securing Declaration].
	24.2	interval between the deadline for submission of Bids and the expiration of the period of bid validity specified by the Bidder on the Bid Form. Withdrawal of a bid during this interval shall result in execution of Bid Securing Declaration, pursuant to the ITT 18.1 [Bid Security or Bid Securing Declaration]. Withdrawal of a bid between the deadline for submission of
		interval between the deadline for submission of Bids and the expiration of the period of bid validity specified by the Bidder on the Bid Form. Withdrawal of a bid during this interval shall result in execution of Bid Securing Declaration, pursuant to the ITT 18.1 [Bid Security or Bid Securing Declaration]. Withdrawal of a bid between the deadline for submission of Bids and the expiration of the period of Bid validity or as
		interval between the deadline for submission of Bids and the expiration of the period of bid validity specified by the Bidder on the Bid Form. Withdrawal of a bid during this interval shall result in execution of Bid Securing Declaration, pursuant to the ITT 18.1 [Bid Security or Bid Securing Declaration]. Withdrawal of a bid between the deadline for submission of Bids and the expiration of the period of Bid validity or as extended pursuant to ITT 17.2 shall result in forfeiture of bid
		interval between the deadline for submission of Bids and the expiration of the period of bid validity specified by the Bidder on the Bid Form. Withdrawal of a bid during this interval shall result in execution of Bid Securing Declaration, pursuant to the ITT 18.1 [Bid Security or Bid Securing Declaration]. Withdrawal of a bid between the deadline for submission of Bids and the expiration of the period of Bid validity or as extended pursuant to ITT 17.2 shall result in forfeiture of bid security or execution of Bid Securing Declaration pursuant
	24.3	interval between the deadline for submission of Bids and the expiration of the period of bid validity specified by the Bidder on the Bid Form. Withdrawal of a bid during this interval shall result in execution of Bid Securing Declaration, pursuant to the ITT 18.1 [Bid Security or Bid Securing Declaration]. Withdrawal of a bid between the deadline for submission of Bids and the expiration of the period of Bid validity or as extended pursuant to ITT 17.2 shall result in forfeiture of bid security or execution of Bid Securing Declaration pursuant to ITT 18.9 and ITT 18.10.
		interval between the deadline for submission of Bids and the expiration of the period of bid validity specified by the Bidder on the Bid Form. Withdrawal of a bid during this interval shall result in execution of Bid Securing Declaration, pursuant to the ITT 18.1 [Bid Security or Bid Securing Declaration]. Withdrawal of a bid between the deadline for submission of Bids and the expiration of the period of Bid validity or as extended pursuant to ITT 17.2 shall result in forfeiture of bid security or execution of Bid Securing Declaration pursuant to ITT 18.9 and ITT 18.10. Bidders may only offer discounts to, or otherwise modify the
	24.3	interval between the deadline for submission of Bids and the expiration of the period of bid validity specified by the Bidder on the Bid Form. Withdrawal of a bid during this interval shall result in execution of Bid Securing Declaration, pursuant to the ITT 18.1 [Bid Security or Bid Securing Declaration]. Withdrawal of a bid between the deadline for submission of Bids and the expiration of the period of Bid validity or as extended pursuant to ITT 17.2 shall result in forfeiture of bid security or execution of Bid Securing Declaration pursuant to ITT 18.9 and ITT 18.10. Bidders may only offer discounts to, or otherwise modify the prices of their bids by submitting Bid modifications in
	24.3	interval between the deadline for submission of Bids and the expiration of the period of bid validity specified by the Bidder on the Bid Form. Withdrawal of a bid during this interval shall result in execution of Bid Securing Declaration, pursuant to the ITT 18.1 [Bid Security or Bid Securing Declaration]. Withdrawal of a bid between the deadline for submission of Bids and the expiration of the period of Bid validity or as extended pursuant to ITT 17.2 shall result in forfeiture of bid security or execution of Bid Securing Declaration pursuant to ITT 18.9 and ITT 18.10. Bidders may only offer discounts to, or otherwise modify the prices of their bids by submitting Bid modifications in accordance with this Clause, or included in the original Bid
	24.3	interval between the deadline for submission of Bids and the expiration of the period of bid validity specified by the Bidder on the Bid Form. Withdrawal of a bid during this interval shall result in execution of Bid Securing Declaration, pursuant to the ITT 18.1 [Bid Security or Bid Securing Declaration]. Withdrawal of a bid between the deadline for submission of Bids and the expiration of the period of Bid validity or as extended pursuant to ITT 17.2 shall result in forfeiture of bid security or execution of Bid Securing Declaration pursuant to ITT 18.9 and ITT 18.10. Bidders may only offer discounts to, or otherwise modify the prices of their bids by submitting Bid modifications in accordance with this Clause, or included in the original Bid submission.
25. Bid Opening	24.3	interval between the deadline for submission of Bids and the expiration of the period of bid validity specified by the Bidder on the Bid Form. Withdrawal of a bid during this interval shall result in execution of Bid Securing Declaration, pursuant to the ITT 18.1 [Bid Security or Bid Securing Declaration]. Withdrawal of a bid between the deadline for submission of Bids and the expiration of the period of Bid validity or as extended pursuant to ITT 17.2 shall result in forfeiture of bid security or execution of Bid Securing Declaration pursuant to ITT 18.9 and ITT 18.10. Bidders may only offer discounts to, or otherwise modify the prices of their bids by submitting Bid modifications in accordance with this Clause, or included in the original Bid

	automatically in the respective portal. Automated opening reports shall be sent to all involved parties including the
	Employer and Bidders.
25.2	A Bidder or any other person with interest in the bid process
	can access bid opening records on NeST dashboard (Opened
	Bids).
25.3	1
	opening shall be considered further for evaluation.
25.4	The system neither allow employer (or any other person) to discuss
	the merits of any Bid nor reject any Bid at bid opening.
25.5	The system shall prepare a record of the Bid opening that shall
	include, as a minimum:
	a. the name of the Bidder;
	b. the Bid Price, per lot (contract) if applicable, including any
	discounts;
	c. the presence or absence of a Bid Security or Bid-Securing
	Declaration, if one was required; and
	d. any alternative Bids.

E: EVALUATION AND COMPARISON OF BIDS

26. Confidentiality	26.1	Information relating to the evaluation of Bids and recommendation of contract award, shall not be disclosed to Bidders or any other persons not officially concerned with the Bidding process until information on the Intention to Award the Contract is transmitted to all Bidders in accordance with ITB 43.
	26.2	Any effort by a Bidder to influence the Employer in the evaluation of the Bids or Contract award decisions may result in the rejection of its Bid.
	26.3	Notwithstanding ITB 26.2, from the time of Bid opening to the time of Contract award, if a Bidder wishes to contact the Employer on any matter related to the Bidding process, it shall do so in writing.
27. Clarification of Bids	27.1	To assist in the examination, evaluation, and comparison of the Bids, and qualification of the Bidders, the Employer may, at its discretion, ask any Bidder for a clarification of its Bid given a reasonable time for a response. Any clarification submitted by a Bidder that is not in response to a request by the Employer shall not be considered. The Employer's request for clarification and the response shall be in writing. No change, including any voluntary increase or decrease in the prices or substance of the Bid shall be sought, offered, or permitted.
	27.2	If a Bidder does not provide clarifications of its Bid by the date and time set in the Employer's request for clarification, its Bid may be rejected.
28. Deviations, Reservations, and Omissions	28.1	During the evaluation of Bids, the following definitions apply: a) "Deviation" is a departure from the requirements specified in the bidding document; b) "Reservation" is the setting of limiting conditions or withholding from complete acceptance of the requirements specified in the bidding document; and c) "Omission" is the failure to submit part or all of the information or
		documentation required in the bidding document.
29. Determination of Responsiveness	29.1	The Employer's determination of a Bid's responsiveness is to be based on the contents of the Bid itself, as defined in ITB 11.
	29.2	A substantially responsive Bid is one that meets the requirements of the bidding document without material deviation, reservation, or omission. A material deviation, reservation, or omission is one that: a) if accepted, would:
		i. affect in any substantial way the scope, quality, or performance of the Works specified in the Contract; or
		ii. limit in any substantial way, inconsistent with the bidding document, the Employer's rights or the Bidder's obligations under the proposed Contract; or
		b) if rectified, would unfairly affect the competitive position of other Bidders presenting substantially responsive Bids.
	29.3	The Employer shall examine the technical aspects of the Bid submitted in accordance with ITB 16, in particular, to confirm that all requirements of Section VII, Works' Requirements have been met without any material deviation, reservation or omission.
	29.4	If a Bid is not substantially responsive to the requirements of the bidding document, it shall be rejected by the Employer and may not subsequently be made responsive by correction of the material deviation, reservation, or omission.
30. Nonmaterial Nonconformities	30.1	Provided that a Bid is substantially responsive, the Employer may waive any nonconformities in the Bid.
	30.2	Provided that a Bid is substantially responsive, the Employer may request that the Bidder submit the necessary information or documentation, within a reasonable period of time, to rectify

		nonmaterial nonconformities in the Bid related to documentation requirements. Requesting information or documentation on such nonconformities shall not be related to any aspect of the price of the Bid. Failure of the Bidder to comply with the request may result in the rejection of its Bid.
	30.3	Provided that a Bid is substantially responsive, the Employer may request that the Bidder submit the necessary information or documentation, within a reasonable period of time, to rectify nonmaterial nonconformities in the Bid related to documentation requirements. Requesting information or documentation on such nonconformities shall not be related to any aspect of the price of the Bid. Failure of the Bidder to comply with the request may result in the rejection of its Bid.
31. Conversion to Single Currency	31.1	For evaluation and comparison purposes, the currency(ies) of the Bid shall be converted into a single currency as specified in the BDS.
32. Margin of Preference	32.1	Unless otherwise specified in the BDS, a margin of preference for domestic Bidders shall not apply.
33. Subcontractors	33.1	Unless otherwise stated in the BDS, the Employer does not intend to execute any specific elements of the Works by subcontractors selected in advance by the Employer, Financial Parts
	33.2	The subcontractor's qualifications shall not be used by the Bidder to qualify for the Works unless their specialized parts of the Works were previously designated by the Employer in the BDS as can be met by subcontractors referred to hereafter as 'Specialized Subcontractors', in which case, the qualifications of the Specialized Subcontractors proposed by the Bidder may be added to the qualifications.
	33.3	Bidders may propose subcontracting up to the percentage of total value of contracts or the volume of works as specified in the BDS. Subcontractors proposed by the Bidder shall be fully qualified for their parts of the Works.
34. Evaluation of Bids	34.1	The Employer shall use the criteria and methodologies listed in this ITB and Section III, Evaluation and Qualification criteria. No other evaluation criteria or methodologies shall be permitted. By applying the criteria and methodologies the Employer shall determine the Most Advantageous Bid. This is the Bid of the Bidder that meets the Qualification Criteria and whose Bid has been determined to be: a) substantially responsive to the bidding document; and b) the lowest evaluated cost. To evaluate a Bid, the Employer shall consider the following:
		 a) the Bid price, excluding Provisional Sums and the provision, if any, for contingencies in the Summary Bill of Quantities for admeasurement contracts, but including Daywork items, where priced competitively;
		For Lump Sum contracts, To evaluate a Bid, the Employer shall consider the following, the Bid price, excluding Provisional Sums and the provision, if any, for contingencies in the Summary Activity Schedule for admeasurement contracts, but including Daywork items, where priced competitively.
		b) price adjustment for correction of arithmetic errors in accordance with ITB 31.1;
		c) price adjustment due to discounts offered in accordance with ITB 14.4;
		d) converting the amount resulting from applying (a) to (c) above, if relevant, to a single currency in accordance with ITB 32;
		e) price adjustment for nonconformities in accordance with ITB 30.3; and
		f) the additional evaluation factors are specified in Section III,

	Evaluation and Qualification Criteria.
34.3	The estimated effect of the price adjustment provisions of the Conditions of Contract, applied over the period of execution of the Contract, shall not be taken into account in Bid evaluation.
34.4	If this bidding document allows Bidders to quote separate prices for different lots (contracts), the methodology to determine the lowest evaluated cost of the contract combinations, including any discounts offered in the Letter of Bid, is specified in ITB 34.5.
34.5	Multiple Contracts
	Pursuant to ITB 34.4 of the Instructions to Bidders, if Works are groupedin multiple contracts, evaluation will be asfollows:
	(a) Award Criteria for Multiple Contracts [ITB 34.4]:
	Lots
	Bidders have the option to Bid for any one or more lots. Bids will be evaluated lot-wise, taking into account discounts offered, if any, after considering all possible combination of lots. The contract(s) will be awarded to the Bidder or Bidders offering the lowest evaluated cost to the Employer forcombined lots, subject to the selected Bidder(s) meeting the required qualification criteria for lot or combination of lots as the case may be.
	Packages
	Bidders have the option to Bid for anyone or more packages and for any one or more lots within a package. Bids willbe evaluated package-wise, taking into account discounts offered, if any, forcombined packages and/or lots within a package. The contract(s) will be awarded to the Bidder or Bidders offering the lowest evaluated cost to the Employer forcombined packages, subject to the selected Bidder(s) meeting the requiredqualification criteria for combination of packages and or lots as the case maybe.
	(b) Qualification Criteria for Multiple Contracts:
	Section III describes criteria for qualification for eachlot (contract) for multiple lots (contracts). The criteria for qualification isaggregate minimum requirement for respective lots as specified under items 3.1,3.2, 4.2(a) and 4.2(b). However, with respect to the specific experience underitem 4.2 (a) of Section III, the Employer will select any one or more of theoptions as identified below:
	N is the minimum number of contracts
	V is the minimum value of a single contract
	(a) For one Contract:
	Option 1:
	(i) N contracts, each of minimum value V;
	Or
	Option2:
	(i) N contracts, each of minimum value V; or
	(ii) Less than or equal to N contracts, each of minimumvalue V, but with total value of all

contracts equal or more than N x V. (b) For multiple Contracts Option1: Minimumrequirements combined for contract(s) shall be the aggregate requirements foreach contract for which the Bidder has submitted Bids as follows, and N1, N2,N3, etc. shall be different contracts: Lot 1: N1 contracts, each of minimum value Lot 2: N2 contracts, each of minimum value Lot 3: N3 contracts, each of minimum value V3; ----etc. or Option 2: Minimumrequirements for combined contract(s) shall be the aggregate requirements foreach contract for which the Bidder has submitted Bids as follows, and N1, N2,N3,etc. shall be different contracts: Lot 1: N1 contracts, each of minimum value V1: Lot 2: N2 contracts, each of minimum value V2: Lot 3: N3 contracts, each of minimum value V3; ----etc., **or** (ii) Lot 1: N1 contracts, each of minimum value V1; ornumber of contracts less than or equal to N1, each of minimum value V1, butwith total value of all contracts equal or more than N1 x Lot 2: N2 contracts, each of minimum value V2; or number of contracts less thanor equal to N2, each of minimum value V2, but with total value of all contractsequal or more than N2 x V2. Lot 3: N3contracts, each of minimum value V3; or number of contracts less than or equalto N3, each of minimum value V3, but with total value of all contracts equal ormore than N3 x V3. ----etc. Or **Option3:** (i) Minimum requirements for combined contract(s) shallbe the aggregate requirements for each contract

		for which the Bidder has bidfor as follows, and N1, N2, N3, etc. shall be different contracts:
		Lot 1: N1 contracts, each of minimum value V1;
		Lot 2: N2 contracts, each of minimum value V2;
		Lot 3: N3 contracts, each of minimum value V3;
		etc., or
		(ii) Lot 1: N1contracts, each of minimum value V1; or number of contracts less than or equal to N1, each of minimum value V1, but with total value of all contracts equal ormore than N1 x V1.
		Lot 2: N2contracts, each of minimum value V2; or number of contracts less than or equal to N2, each of minimum value V2, but with total value of all contracts equal ormore than N2 x V2.
		Lot 3: N3contracts, each of minimum value V3; or number of contracts less than or equal to N3, each of minimum value V3, but with total value of all contracts equal ormore than N3 x V3.
		etc., or
		(iii) Subject to compliance as per (ii) above withrespect to minimum value of single contract for each lot, total number of contracts is equal or less than $N1 + N2 + N3 +$ but the total value of all such contracts is equal or more than $N1 \times V1 + N2 \times V2 + N3 \times V3 +$.
35. Comparison of Bids	35.1	The Employer shall compare the evaluated costs of all substantially responsive Bids established in accordance with ITB 34.2 to determine the Bid that has the lowest evaluated cost.
36. Abnormally Low Bids	36.1	An Abnormally Low Bid is one where the Bid price, in combination with other constituent elements of the Bid, appears unreasonably low to the extent that the Bid price raises material concerns as to the capability of the Bidder to perform the Contract for the offered Bid price.
	36.2	In the event of identification of a potentially Abnormally Low Bid, the Employer shall seek written clarifications from the Bidder, including detailed price analyses of its Bid price in relation to the subject matter of the contract, scope, proposed methodology, schedule, allocation of risks and responsibilities and any other requirements of the bidding document.
	36.3	After evaluation of the price analyses, in the event that the Employer determines that the Bidder has failed to demonstrate its capability to perform the Contract for the offered Bid Price, the Employer shall reject the Bid.
37. Unbalanced or Front-Loaded Bids	37.1	If the Bid for an admeasurement contract, which results in the lowest evaluated cost is, in the Employer's opinion, seriously unbalanced or, front loaded, the Employer may require the Bidder to provide written clarifications. Clarifications may include detailed price analyses to demonstrate the consistency of the Bid priceas with the scope of works, proposed methodology, schedule and any other requirements of the bidding document.
	37.2	After the evaluation of the information and detailed price analyses presented by the Bidder, the Employer may as appropriate:

		\ 1 701
		a) accept the Bid; or b) require that the amount of the Performance Security be increased at the expense of the Bidder to a level not exceeding 20% of the Contract Price; or c) reject the Bid.
38. Qualification of the Bidder	38.1	The Employer shall determine to its satisfaction whether the eligible Bidder that is selected as having submitted the lowest evaluated cost and substantially responsive Bid meets the qualifying criteria specified in Section III, Evaluation and Qualification Criteria.
	38.2	The determination shall be based upon an examination of the documentary evidence of the Bidder's qualifications submitted by the Bidder, pursuant to ITB 17. The determination shall not take into consideration the qualifications of other firms such as the Bidder's subsidiaries, parent entities, affiliates, subcontractors (other than Specialized Subcontractors if permitted in the bidding document), or any other firm(s) different from the Bidder.
	38.3	Prior to Contract award, the Employer will verify that the successful Bidder (including each member of a JV) is not disqualified by the Bank due to noncompliance with contractual SEA/SH prevention and response obligations. The Employer will conduct the same verification for each subcontractor proposed by the successful Bidder. If any proposed subcontractor does not meet the requirement, the Employer will require the Bidder to propose a replacement subcontractor.
	38.4	An affirmative determination of qualification shall be a prerequisite for award of the Contract to the Bidder. A negative determination shall result in disqualification of the Bid, in which event the Employer shall proceed to the substantially responsive Bid which offers the next lowest evaluated cost to make a similar determination of that Bidder's qualifications to perform satisfactorily.
39. Most Advantageous Bid	39.1	Having compared the evaluated costs of Bids, the Employer shall determine the Most Advantageous Bid. The Most Advantageous Bid is the Bid of the Bidder that meets the Qualification Criteria and whose Bid has been determined to be: a) substantially responsive to the bidding document; and b) the lowest evaluated cost.
40. Employer's Right to Accept Any Bid, and to Reject Any or All Bids	40.1	The Employer reserves the right to accept or reject any Bid, and to annul the Bidding process and reject all Bids at any time prior to Contract Award, without thereby incurring any liability to Bidders. In case of annulment, all Bids submitted and specifically, Bid securities, shall be promptly returned to the Bidders.
41. Standstill Period	41.1	The Contract shall not be awarded earlier than the expiry of the Standstill Period. The Standstill Period shall be ten (10) Business Days unless extended in accordance with ITB 45. The Standstill Period commences the day after the date the Employer has transmitted to each Bidder the Notification of Intention to Award the Contract. Where only one Bid is submitted, or if this contract is in response to an emergency situation recognized by the Bank, the Standstill Period shall not apply.
42. Notification of Intention to Award	42.1	The Employer shall send to each Bidder the Notification of Intention to Award the Contract to the successful Bidder. The Notification of Intention to Award shall contain, at a minimum, the following information: a) the name and address of the Bidder submitting the successful Bid; b) the Contract price of the successful Bid; c) the names of all Bidders who submitted Bids, and their Bid prices as readout, and as evaluated; d) a statement of the reason(s) the Bid (of the unsuccessful Bidder to whom the notification is addressed) was unsuccessful, unless the price information in c) above
		already reveals the reason; e) the expiry date of the Standstill Period;

f) instructions on how to request a debriefing and/or submit a
f) instructions on how to request a debriefing and/or submit a complaint during the standstill period.

F. AWARD OF CONTRACT

10.4	10.1	
43. Award Criteria	43.1	Subject to ITB 40, the Employer shall award the Contract to the
		successful Bidder. This is the Bidder whose Bid has been determined
		to be the Most Advantageous Bid as specified in ITB 39.
44. Notification of	44.1	Prior to the expiration of the Bid validity, and upon expiry of the
Award		Standstill Period specified in ITB 41.1 or any extension thereof, and,
		upon satisfactorily addressing any complaint that has been filed
		within the Standstill Period, the Employer shall notify the successful
		Bidder, in writing, that its Bid has been accepted. The notification of
		award (hereinafter and in the Conditions of Contract and Contract
		Forms called the "Letter of Acceptance") shall specify the sum that
		the Employer will pay the Contractor in consideration of the
		execution of the contract (hereinafter and in the Conditions of
		Contract and Contract Forms called "the Contract Price").
	44.2	Within ten (10) Business Days after the date of transmission of the
	11.2	Letter of Acceptance, the Employer shall publish the Contract Award
		Notice which shall contain, at a minimum, the following
		information:
		a) name and address of the Employer;
		b) name and reference number of the contract being awarded, and
		the selection method used;
		c) names of all Bidders that submitted Bids, and their Bid prices as
		read out at Bid opening, and as evaluated;
		d) names of all Bidders whose Bids were rejected either as
		nonresponsive or as not meeting qualification criteria, or were
		not evaluated, with the reasons therefore; and
		e) the name of the successful Bidder, the final total contract price,
	11.2	the contract duration, and a summary of its scope.
	44.3	The Contract Award Notice shall be published through NeST, or in
		at least one newspaper of national circulation in the Employer's
		Country, or in the official gazette. The Employer shall also publish
		the contract award notice in UNDB online.
	44.4	Until a formal contract is prepared and executed, the Letter of
		Acceptance shall constitute a binding Contract.
45. Debriefing by the	45.1	On receipt of the Employer's Notification of Intention to Award
Employer		referred to in ITB 42.1, an unsuccessful Bidder has three (3)
		Business Days to make a written request to the Employer for a
		debriefing. The Employer shall provide a debriefing to all
		unsuccessful Bidders whose request is received within this deadline.
	45.2	Where a request for debriefing is received within the deadline, the
		Employer shall provide a debriefing within five (5) Business Days,
		unless the Employer decides, for justifiable reasons, to provide the
		debriefing outside this timeframe. In that case, the standstill period
		shall automatically be extended until five (5) Business Days after
		such debriefing is provided. If more than one debriefing is so
		delayed, the standstill period shall not end earlier than five (5)
		Business Days after the last debriefing takes place. The Employer
		shall promptly inform, by the quickest means available, all Bidders
		of the extended standstill period.
	45.3	Where a request for debriefing is received by the Employer later than
		the three (3)-Business Day deadline, the Employer should provide
		the debriefing as soon as practicable, and normally no later than
		fifteen (15) Business Days from the date of publication of Public
		Notice of Award of contract. Requests for debriefing received
		outside the three (3)-day deadline shall not lead to extension of the
		standstill period.
	45.4	Debriefings of unsuccessful Bidders may be done in writing or
		verbally. The Bidder shall bear their own costs of attending such a
		debriefing meeting.
46. Signing of Contract	46.1	The Employer shall send to the successful Bidder the Letter of
Same of Contract		Acceptance including the Contract Agreement.

	46.2	The successful Bidder shall sign, date and return to the Employer, the Contract Agreement within twenty-eight (28) days of its receipt.
47. Performance Security	47.1	Within twenty-eight (28) days of the receipt of the Letter of Acceptance from the Employer, the successful Bidder shall furnish the Performance Security and, if required in the BDS, the Environmental and Social (ES) Performance Security in accordance with the General Conditions of Contract, subject to ITB 37.2 (b), using for that purpose the Performance Security and ES Performance Security Forms included in Section X, Contract Forms, or another form acceptable to the Employer. If the Performance Security furnished by the successful Bidder is in the form of a bond, it shall be issued by a bonding or insurance company that has been determined by the successful Bidder to be acceptable to the Employer. A foreign institution providing a bond shall have a correspondent financial institution located in the Employer's Country, unless the Employer has agreed in writing that a
	47.2	correspondent financial institution is not required. Failure of the successful Bidder to submit the above-mentioned Performance Security and, if required in the BDS, the Environmental and Social (ES) Performance Security, or to sign the Contract Agreement shall constitute sufficient grounds for the annulment of the award and forfeiture of the Bid Security. In that event the Employer may award the Contract to the Bidder offering the next Most Advantageous Bid.
48. Adjudicator	48.1	The Employer proposes the person named in the BDS to be appointed as Adjudicator under the Contract, at the hourly fee specified in the BDS, plus reimbursable expenses. If the Bidder disagrees with this proposal, the Bidder should so state in his Bid. If, in the Letter of Acceptance, the Employer does not agree on the appointment of the Adjudicator, the Employer will request the Appointing Authority designated in the Particular Conditions of Contract (PCC) pursuant to Clause 23.1 of the General Conditions of Contract (GCC), to appoint the Adjudicator.

G. REVIEW OF PROCUREMENT DECISIONS

49. Procurement Related Complaint	49.1	If a Bidder wishes to make a Procurement-related Complaint, the Bidder shall submit its complaint through the system, to the Employer.
		In summary, a Procurement-related Complaint may challenge any of the following:
		1. the terms of the Bidding Documents; and
		2. the employer's decision to award the contract.
50. Right to	50.1	A Bidder who claims to have suffered or may suffer any loss or
Review		injury as a result of a breach of a duty imposed on the Employer or an approving authority in the course of these procurement proceedings may seek a review in accordance with the procedure set out hereunder.
51. Time Limit on Review	51.1	The Bidder shall submit an application for review within Seven (7) working days of the Bidder becoming or should have become aware of the circumstances giving rise to the complaint or dispute.
52. Submission of Applications for Review	52.1	Any application for administrative review shall be submitted through NeST to the Accounting Officer of the Employer and a copy shall be electronically served to the Public Procurement Regulatory Authority (PPRA).
	52.2	For Employers with delegated procurement functions, applications for administrative review for bids floated by the delegated Accounting Officer shall be submitted through NeST to the Accounting Officer with a copy electronically served to the delegated Accounting Officer and PPRA.
	52.3	The application for administrative review shall include:
		a) details of the procurement requirements to which the complaint relates;
		b) details of the provisions of the Act, Regulation, or provision that has been breached or omitted;
		 c) an explanation of how the provisions of the Act, Regulation, or provision have been breached or omitted, including the dates and name of the responsible public officer, where known;
		d) documentary or other evidence supporting the complaint where available;
		e) remedies sought; and
		f) any other information relevant to the complaint.
	52.4	Upon receipt of a complaint, the Accounting Officer of a PE shall suspend the procurement proceedings.
	52.5	The Accounting Officer of a PE shall not entertain a complaint or dispute or continue to do so after the procurement contract has entered into force.
53. Decision by the Accounting Officer of PE	53.1	The Accounting Officer of a PE shall, within three (3) calendar days after receipt of the complaint or dispute, deliver a written decision which shall indicate:
		a) whether the application is upheld in whole, in part or rejected;
		b) the reasons for the decision; and
		c) any corrective measures to be taken.
	53.2	Where the Accounting Officer of a PE does not issue a decision within the time specified in ITT 53.1, the Bidder submitting the complaint or dispute or the PE shall be entitled to institute proceedings under ITT 54.1 [Review by the
L		

		Public Procurement Appeals Authority (PPAA)] within three (3) calendar days after such specified time and upon instituting such proceedings, the competence of the Accounting Officer of a PE to entertain the complaint or dispute shall cease.
54. Review by the	54.1	Complaints or disputes which,
Public Procurement		(a) are not settled within the specified period under ITT 53.1 [Decision by the Accounting Officer];
Appeals		(b) the Bidder is not satisfied with the decision of the accounting officer; or
Authority (PPAA)		(c) arise after the procurement contract has entered into force pursuant to ITT46 [Signing of Contract],
		shall be referred to the Appeals Authority within seven (7) working days from the date when the Bidder received the decision of the accounting officer or, in case no decision is issued after the expiry of the time stipulated under ITT54.1 or when the Bidder become aware or ought to have become aware of the circumstances giving rise to the complaint or dispute pursuant to ITT51.1 [Time Limit on Review].
		The Appeals Authority shall, within forty five (45) days issue a written decision concerning the complaint or dispute stating the reasons for the decisions and the remedies granted if any.
		The decision of the Appeals Authority shall be binding to the parties on complaint or appeal and such decision may be enforced in any court of competent jurisdiction.
	54.2	PPAA may be contacted at the address shown in the BDS .

SECTION II: BID DATA SHEET (BDS) The following specific data for the Works to be procured shall complement, supplement, or amend the provisions in the					
The following specific data for the Works to be procured shall complement, supplement, or amend the provisions in the Instructions to Bidders (ITB). Whenever there is a conflict, the provisions herein shall prevail over those in ITB.					

A. Introduction

TDS. No	Required Information/Data	ITB Clause	Information/Data to be filled by the PE
1.	Scope of Bid	1.1	The number of invitations for Bids is: LGA/011/TACTIC/P171189/2024/2025/W/01
			The Employer is: KIBAHA TOWN COUNCIL
			The reference number of the Request for Bids (RFB) is: LGA/011/TACTIC/P171189/2024/2025/W/0
			The name of the RFB is: Kibaha TC: Upgrading of TUGHE-Anglican, Picha ya Ndege-Lulanzi Hospital-NDC Roads and Construction of Mnarani Market & CBD Recreational Area in Kibaha Town.
			The number and identification of lots (contracts) comprising this RFB are Not Applicable.
			Loan or Financing Agreement Amount: The United States dollarUSD 278,000,000 The name of the Project is: Tanzania Cities Transforming Infrastructure and Competitiveness (TACTIC) Project.
2.	Members of JVCA	4.1	The maximum number of members of JVCA shall be: 3.
3.	Debarred firms or individuals	4.5	A list of debarred firms and individuals is available on the Bank's external website: http://www.worldbank.org/debarr.

B. Contents of Bidding Documents

4.	Pre- Bid Meeting		Pre- bid Meeting will be held at 4th Floor, Millennium Tower I - Kijitonyama, New Bagamoyo Road - Dar es Salaam on 28/02/2025 at 10:00 hours local time.
5.	Site Visit	7.4	Site Visit will be held at Kibaha Town. on 26/02/2025 at 09:00 hours local time.

C. Preparation of Bids

	1	С.ттер	aration of Bigs
6.	Language of the Bid	10.1	Language of Bid and all correspondence shall be English including Language for translation of supporting documents and printed literature.
7.	Activity Schedule	11.1 (b)	The following schedules shall be submitted with the Bid: priced Bill of Quantities for admeasurement contracts.
8.	Additional Bidding Documents	11.1(k)	The Tenderer shall submit the following additional documents in its Tender: In compliance with ITB 11 and Section IV of the Bidding Document (Bidding Forms), the Bidder shall also submit the following Documents; 1. Schedule of Payment Currencies 2. Historical Contract Non-Performance, Pending Litigations and Litigation History 3. Environmental and Social Performance Declaration 4. SEA and/or SH Declaration 5. Financial Situation and Performance 6. Average Annual Construction Turnover 7. Financial Resources 8. General Construction Experience 9. Specific Construction and Contract Management Experience 10. Construction Experience in Key Activities 11. Specific Experience in Managing ES aspects 12. List of Key Personnel for this Tender (Note: in compliance with ITB 34.5 (Multiple Contracts), list of Key Personnel must consist of separate teams in case you are applying more than one Tender (different from this one) 13. List of Equipment for this Tender (Note: in compliance with ITB 34.5 (Multiple Contracts), list of Equipment must consist of separate Set-in case you are applying more than one Tender (different from this one)
9.	Alternative Bid	13.1	Not Applicable
10.	Alternative Times for Completion	13.2	Not Applicable.
11.	Alternative Technical Solutions	13.4	Not Applicable.
12.	Price Adjustment	14.5	The price shall be FIXED during the performance of the contract.
13.	Currency of the Bid	15.1	The currency in which the prices shall be quoted shall be: The Tanzanian Shilling. A Bidder expecting to incur expenditures in other currencies for inputs to the Works supplied from outside the Employer's Country (referred to as the "foreign currency requirements") and wishing to be paid accordingly, shall indicate up to three foreign currencies of their choice expressed as a percentage of the Bid price, together with the exchange rates used in the calculations in the appropriate form(s) included in Section IV, Bidding Forms.
14.	Bid Validity Period	18.1	The bid shall be valid until 120 days.
15.	Bid Price Adjustment Factor	18.3(a)	Not Applicable.
16.	Bid Security type	19.1	The Bid Security shall be in the form of:
	•		•

			Bid Security type shall be Tender Security - Bank Guarantee. The amount of Bid security is: 370,000,000.00. The currency of Bid security is: The Tanzanian Shilling.
17.	Other Form of Security	19.3(d)	Not Applicable.
18.	Bidder's ineligibility period	19.9	Not Applicable
19.	Written Confirmation of Authorization	20.3	The written confirmation of authorization to sign on behalf of the Bidder shall consist of Power of Attorney.

D: Submission of Bids

20.	The deadline	22.1 & 25.1	Bidders shall submit their Bids electronically.
	for Bid		
	submission		The deadline for Bid submission is:
			Date: 28/03/2025
			Time: 10:00 AM hours local time.
			Bid opening shall be online through the system.

E. Evaluation and Comparison of Bids

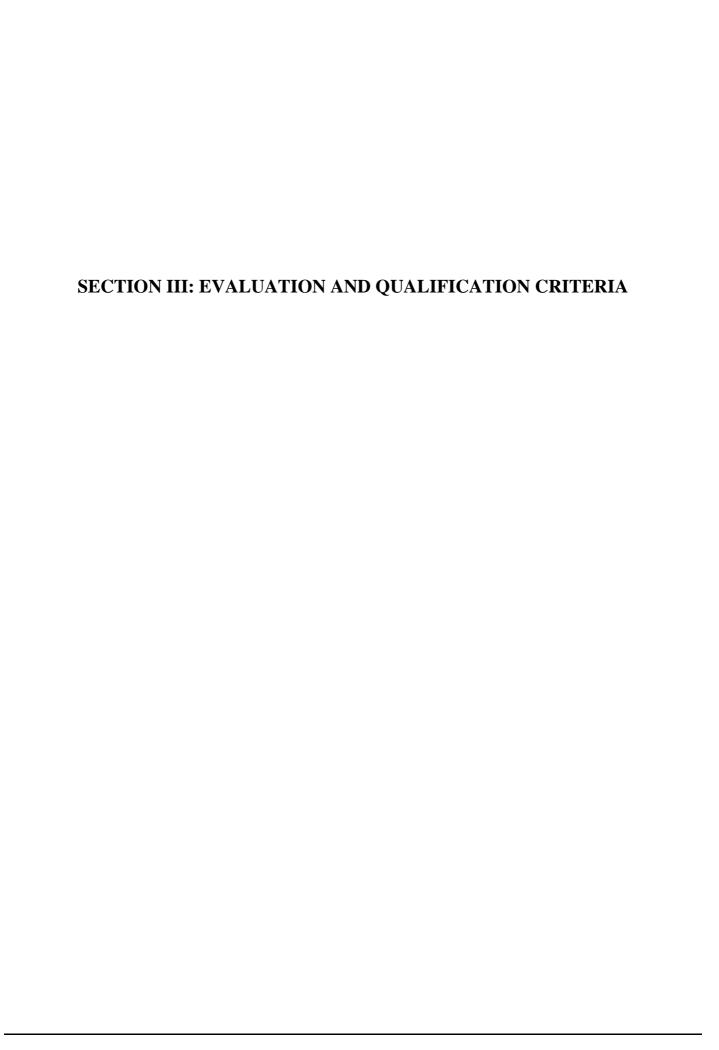
	E. Evaluation and Comparison of Bids						
21.	Currency for Converting Tender Prices	31.1	The currency that shall be used for Bid evaluation and comparison purposes to convert at the selling exchange rate all Bid prices expressed in various currencies into a single currency is: The Tanzanian Shilling. The source of the exchange rate shall be the Bank of Tanzania. The date for the exchange rate shall be the date of the bid invitation.				
22.	Margin of Preference	32.1	A margin of domestic preference shall be Not Applicable.				
23.	Subcontracting percentage	33.1	Not Applicable				
24.	Subcontracting works	33.2	The parts of the Works for which the Employer permits Bidders to propose Specialized Subcontractors are designated as follows: Solar street light For the above-designated parts of the Works that may require Specialized Subcontractors, the relevant qualifications of the proposed Specialized Subcontractors will be added to the qualifications of the Bidder for the purpose of evaluation.				
25.	Maximum Subcontracting Percent	33.3	Not Applicable				

F. Award of contract

_									
			47.1 & 47.2	Environmental and Social Performance Security type will					
		Performance Security		be ES Performance Security Bank Guarantee of 2 percent of					
				the contract price.					
ſ	27.	Adjudicator	48.1	The Adjudicator proposed by the Employer is: Prof. Ninatubu					
				Lema.					
				The hourly fee for this proposed Adjudicator shall be The Tanzanian					
				Shilling 200,000.					
				The biographical data of the proposed Adjudicator is as follows:					
L				<u>Download</u>					

G. Right to review

	G. Right to Teview					
28.	Address to Submit an	54.2	The address for the Appeal to PPAA:			
	Appeal to PPAA		The Executive Secretary,			
			Public Procurement Appeals Authority,			
			Ministry of Finance and Planning,			
			Mkandarasi Place, 4th Floor			
	Jakaya Kikwete Road		Jakaya Kikwete Road			
			P.O. Box 1385,			
			Dodoma Tanzania			
	Telephone +255 26 2962411		Telephone +255 26 2962411			
			Mobile:+255743505505			
			Fax + 255 022 2120460			
			Email: info@ppaa.go.tz or es@ppaa.go.tz			
			Website: www.ppaa.go.tz			



EVALUATION AND QUALIFICATION CRITERIA

Commercial Evaluation

1. Eligibility

Litigation History (SCORE: N/A)

Tenderers are required to provide litigation records resulting from contracts completed or ongoing under their execution (In case of Joint Venture, compliance requirements are all Parties Combined – Must Meet requirements and Each Member – Must Meet requirements).

Litigation History Start Year	2019-01-01
Litigation History End Year	2023-12-31

History of Non-performing Contracts (SCORE: N/A)

Non-performance, as decided by the Employer, shall include all contracts where (a) nonperformance was not challenged by the contractor, including through referral to the dispute resolution mechanism under the respective contract, and (b) contracts that were so challenged but fully settled against the contractor. Nonperformance shall not include contracts where Employers decision was overruled by the dispute resolution mechanism. Nonperformance must be based on all information on fully settled disputes or litigation, i.e., dispute or litigation that has been resolved in accordance with the dispute resolution mechanism under the respective contract and where all appeal instances available to the Bidder have been exhausted. This requirement also applies to contracts executed by the Bidder as JV member.

Non- Performing Contracts Desription	Non-performance of a contract did not occur as a result of contractor default since 1st January, 2019 to date
Non- Performing Contracts Start Month and Year	January 1st, 2019
Non- Performing Contracts End Month and Year	December 31st, 2023
Non- Performing Contracts Reasons	Non-performance, as decided by the Employer, shall include all contracts where (a) nonperformance was not challenged by the contractor, including through referral to the dispute resolution mechanism under the respective contract, and (b) contracts that were so challenged but fully settled against the contractor. Nonperformance shall not include contracts where Employers decision was overruled by the dispute resolution mechanism. Nonperformance must be based on all information on fully settled disputes or litigation, i.e., dispute or litigation that has been resolved in accordance with the dispute resolution mechanism under the respective contract and where all appeal instances available to the Bidder have been exhausted.

Completion Period (SCORE: N/A)

Bidders are required to comply with the completion period as proposed by the procuring entity unless alternative completion period is allowed.

Completion Time (Days)	455	
------------------------	-----	--

Sexual Harassment Performance Declaration (SCORE: N/A)

Contractors are required to fill and submit the Sexual Exploitation and Abuse (SEA)/Sexual Harassment Performance Declaration.

2. Standard Tender Forms

Tender Validity Period (SCORE: N/A)

Bidders are required to confirm the bid validity period specified by the Procuring Entity.

Tender Validity Period (Days)			120

Notarized Special Power of Attorney (SCORE: N/A)

Bidder must fill in Standard Power of Attorney as per the required format and upload it into the system.

Tender Security (SCORE: N/A)

The bidder should submit bid security as per instructions to bidders.

3. Financial Situation and Performance

Pending Litigation (SCORE: N/A)

Bidder's financial position and prospective long-term profitability sound according to criteria established and assuming that all pending litigation will be resolved against the Bidder

Pending Litigation Records	Bidder's financial position and prospective long term profitability sound according to criteria established in financial capability and assuming that all pending litigation will be resolved against the Bidder
Pending Litigation Start Month and Year	January 1st, 2019
Pending Litigation End Month and Year	December 31st, 2023

Financial Statement (SCORE: N/A)

The audited balance sheets or, if not required by the laws of the Bidder's country, other financial statements acceptable to the Employer, for the period stated shall be submitted and must demonstrate the current soundness of the Bidder's financial position and indicate its prospective long-term profitability

imalicial position and indicate its prospective long-term promability.	
Financial Statement Start Date	2019-01-01
Financial Statement End Date	2023-12-31
Minimum Current Ratio [Current Assets(CA)/Current Liabilities(CL)]	1.1
Minimum Cash Ratio [Cash and Bank(C&B)/Current Liabilities(CL)]	N/A
Minimum Working Capital [Current Assets(CA)-Current Liabilities(CL)]	1.1
Minimum Gross Profit Margin [Gross Profit(GP)/Total Revenue(TR)*100]	N/A
Minimum Debt to Equity Ratio [Total Liabilities(TL)/Total Equity(TE)]	N/A
Minimum Return on Assets [Profit before Tax(PBT)/Total Assets(TA)*100]	N/A

Average Annual Turnover (SCORE: N/A)

Minimum average annual construction turnover stated, calculated as total certified payments received for contracts in progress and/or completed within the period stated (In case of Joint Venture, compliance requirements are: All Parties Combined – Must Meet requirements, Each Member – Must Meet percentage requirements and if One Member – Must Meet percentage requirements stated).

1 2 1	
Average Annual Turnover Amount in TZS or any other freely convertible currency	21958560000
Turnover Start Date	2019-01-01
Turnover End Date	2023-12-31

Access to Financial Resources (Sources of Fund) (SCORE: N/A)

The Bidder shall demonstrate that it has access to, or has available, liquid assets, unencumbered real assets, lines of credit, and other financial means (independent of any contractual advance payment) sufficient to meet the construction cash flow requirements estimated stated for the subject contract(s) net of the Bidder's other commitments.

Average fund amount from all sources (any freely convertible currency proposed by bidder)	3659760000
---	------------

Technical Evaluation

1. Experience

Current Contract Commitment (SCORE: N/A)

Bidder must demonstrate that it has adequate sources of finance to meet the cash flow requirements on contracts currently in progress and for future contract commitments. (In the case of a Joint Venture, compliance requirements are: All Parties Combined – Must Meet requirements).

Current Commitment Start Year	2020-01-01
Current Commitment End Year	2024-12-31

General Experience in Construction Activities (SCORE: N/A)

Experience under construction contracts in the role of prime contractor, JV member, subcontractor, or management contractor for period stated.

Construction	For any other contracts [substantially completed and under implementation] as prime contractor, joint venture member, or sub-contractor between 1st January 2019 and application submission deadline, a minimum construction experience in the following key activities successfully completed in any one year: Construction involving. i)15,000 m3 Cement Stabilized sub base course per year
--------------	--

Specific Experience (SCORE: N/A)

Bidder is required to provide details of their previous and ongoing contracts to evidence their specific experience in construction assignments.

Specific Experience	A minimum number of similar contracts specified below that have been satisfactorily and substantially completed as a prime contractor, joint venture member,
Specific Experience Start Year	2019-01-01
Specific Experience End Year	2023-12-31
Number of Specific Experience Contracts	2

Value of each specific experience contract in the specified tender	13724100000
currency	

General Experience (SCORE: N/A)

Bidder should provide details of their previous and ongoing contracts to evidence their general experience in construction.

General experience start date	2019-01-01
General experience end date	2024-12-31
Number of contract	2
Contract value in the specified currency	13724100000

General Experience in Key Activities (SCORE: N/A)

Experience in Key Activities: For any other contracts completed and/or under implementation as prime contractor/supplier/service provider, within the duration and with the minimum experience requested for the key activities. The minimum experience requirement for multiple contracts will be the sum of the minimum requirements for respective individual contracts, unless specified otherwise. (In case of Joint Venture, compliance requirements are: All Parties combined – Must Meet requirements and One Member - Must meet the requirements for the key activities listed and the corresponding minimum requirements).

Employer's Name and Contact	Insert Employer's Name and Contact		
Project Description	Insert Project Description	Insert Project Description	
Project Amount	Insert Project Amount		
Project Start Date	2019-01-01		
Project End Date	2023-12-31		
Key Activities	Insert key activities		
Roles in Contract	Insert roles of contract		
Key Personnel	Key personnel involved		

2. Technical Specifications

Risk Management Plan (SCORE: N/A)

Bidders are required to submit a risk management plan that shows risk identification and impact assessment, risk response and control strategy, and roles and responsibilities in managing risks.

3. Key Personnel

Key Personnel (SCORE: N/A)

The Bidder must demonstrate that it will have suitably qualified (and in adequate numbers) Key Personnel, as described in the Specification. The Bidder shall provide details of the Key Personnel and such other Key Personnel that the Bidder considers appropriate to perform the Contract, together with their academic qualifications and work experience in the Qualification Information in the system.

Categories of Key Education Level Experience of Number of

Personnel		Key Personnel	Required Key Personnel
Project Manager/Site Agent	Degree in Civil Engineering, Quantity Surveying or Architecture or equivalent	10	1
Architect	Degree in Architecture or equivalent	8	1
Social Expert	Degree in Social Science/Sociology or equivalent	5	1
Quantity Surveyor	Degree in Quantity Surveying or equivalent	8	1
Land Surveyor	Degree or Advanced Diploma in Land Surveying	8	1
Structural Engineer	Degree in Civil/Structure Engineering or equivalent	8	1
Materials / Highway Engineer	Degree in Civil Engineering	8	1
Electrical Engineer	Degree in Electrical Engineering or equivalent	8	1
Health and Safety Officer	Degree/Diploma in Health/Social/Environmental Sciences and Certification by OSHA or similar Bodies/Authorities.	5	1
Environmental Expert	Degree in Environmental Science/Engineering or equivalent	8	1
Electrical Technician	Certificate in Electrical Engineering or equivalent	5	1
Mechanical/Services Engineer	Degree in Mechanical Engineering or equivalent	8	1
Mechanical Technician	Certificate in Mechanical Engineering or equivalent	5	1
Civil Technician	Certificate in Civil Engineering or equivalent	5	1
ICT Engineer	Degree in ICT Engineering or equivalent	5	1

4. Technical Submission

Site Organization (SCORE: N/A)

Bidder shall include an organizational diagram indicating his proposed project organization, including Head Office management and possible sub-contractors.

Equipment (SCORE: N/A)

The Bidder must demonstrate that it will have access to the key Contractor's equipment listed. The Bidder shall provide further details of the proposed equipment in the Qualification Information.

Type of Key Equipment Required	Equipment Capacity	Start Year of Equipment Manufacture	End Year of Equipment Manufacture	Number of Equipment
Excavator	130kW/1.5m3	N/A	N/A	2
Concrete Pump	60 m3/h	N/A	N/A	1
Smooth Drum Vibrating Roller	260kN/m/ 25Hz	N/A	N/A	2
Tamping Roller	5 tons	N/A	N/A	3
Diesel Generator	500kW	N/A	N/A	1

Mobile Crane	25 tons	N/A	N/A	1
Tipping Truck	15.0m3	N/A	N/A	5
Concrete Truck Mixer	8.0m3	N/A	N/A	2
Tamping Roller	5 tons	N/A	N/A	3
Concrete Batching Plant	10.0t/hr	N/A	N/A	1
Concrete Vibrator (Poker)	3 kw	N/A	N/A	5
Truck Mounted Crane	(5-10t)	N/A	N/A	1
Asphalt Concrete and CRR Paving Machine 150 hp 1	150 hp	N/A	N/A	1
Diesel Tank	10,000 lts	N/A	N/A	1
Motor Grader 150kW 2	150kW	N/A	N/A	2
Pedestrian Roller	3 tons	N/A	N/A	2
Reinforcement Cutting Machine	Set	N/A	N/A	1
Water Pumps	50mm	N/A	N/A	2
Reinforcement Bending Machine	Set	N/A	N/A	1
Bull dozers Tracked	240 hp 1	N/A	N/A	1
Pneumatic Tyred roller 15 ton 1	15 ton 1	N/A	N/A	1
Paver Mixer	120kW	N/A	N/A	1
Back Hoe Excavator	0.5m3	N/A	N/A	4
Wheel Loader	3.0m3	N/A	N/A	2
Steel Wheel Roller	10.0t	N/A	N/A	2

Mobilization Schedule (SCORE: N/A)

Bidders are required to submit a Mobilization Schedule for Personnel, Equipment, and Materials.

Mob Sche	

Submit the mobilization schedule for the project and the following documents; 1. Schedule of Payment Currencies 2. Historical Contract Non-Performance, Pending Litigations and Litigation History 3. Environmental and Social Performance Declaration 4. SEA and/or SH Declaration 5. Financial Situation and Performance 6. Average Annual Construction Turnover 7. Financial Resources 8. General Construction Experience 9. Specific Construction and Contract Management Experience 10. Construction Experience in Key Activities 11. Specific Experience in Managing ES aspects 12. List of Key Personnel for this Tender (Note: in compliance with ITB 34.5 (Multiple Contracts), list of Key Personnel must consist of separate teams in case you are applying more than one Tender (different from this one) 13. List of Equipment for this Tender (Note: in compliance with ITB 34.5 (Multiple Contracts), list of Equipment must consist of separate Set-in case you are applying more than one Tender (different from this one) 14. Bid security

Method Statement (SCORE: N/A)

Bidders are required to submit clear details on how works will be executed and completed in accordance with the proposed program and, thereafter upload the document into the system for submission.

Environmental and Social Management Strategies and Implementation Plans (ES-MSIP) (SCORE: N/A)

Bidder shall provide comprehensive and concise environmental and Social Management Strategies and Implementation Plans as per requirements.

Environmental and Social Management Strategies and Implementation Plans (ES-MSIP)	Provide comprehensive and concise Environmental and Social Management Strategies and implementation Plans as per requirements
--	---

Financial Evaluation

1. Priced Bills of Quantities

Priced Bill of Quantities (SCORE: N/A)

Bidders are required to quote each item in the Bills of Quantities as per the procuring entity's requirements.



Letter of Rid

(Form is available in	the system during bid	d submission)	

Bills of Quantities and Activity Schedule

(Format for BoQ, Schedu	le of Payment Currencies, and Schedule(s) of Adjustment Data submission available in the system during bid submission)	ı is

Forms of Bid Security

(Form is available in the system during bid submission)

Form of Bid Security - Bank Guarantee

[Guarantor letterhead or SWIFT identifier code]

Beneficiary:

[Insert name and address of the Employer]

Request for Bids No: _[Insert reference number for the Request for Bids]

Date: [Insert date of issue]

BID GUARANTEE No.: [Insert guarantee reference number]

Guarantor: [Insert name and address of place of issue, unless indicated in the letterhead]

We have been informed that [insert name of the Bidder, which in the case of a joint venture shall be the name of the joint venture (whether legally constituted or prospective) or the names of all members thereof] (hereinafter called "the Applicant") has submitted or will submit to the Beneficiary its Bid (hereinafter called "the Bid") for the execution of [insert description of contract] under Request for Bids No. [insertnumber] ("the RFB").

Furthermore, we understand that, according to the Beneficiary's conditions, Bids must be supported by a Bid guarantee.

- At the request of the Applicant, we, as Guarantor, hereby irrevocably undertake to pay the Beneficiary any sum or sums not exceeding in total an amount of [insertamount in letters] (insert amount in numbers) upon receipt by us of the Beneficiary's complying supported by theBeneficiary's statement, whether in the demand itself or a separate signed document accompanying or identifying the demand, stating either that the Applicant:
 - (a) has withdrawn its Bid prior to the Bid validity expiry date specified by the Applicant in the Letter of Bid, or any extended date provided by the Applicant; or
 - (b) having been notified of the acceptance of its Bid by the Beneficiary prior to the expiry date of the Bid validity or any extension thereto provided by the Applicant, (i)fails to execute the contract agreement or (ii) fails to furnish the performance security and, if required, the Environmental and Social (ES) Performance Security, in accordance with the Instructions to Bidders ("ITB") of the Beneficiary's bidding document.
- This guarantee will expire: (a) if the Applicant is the successful Bidder, upon our receipt of copies of the contract agreement signed by the Applicant and the performance security and, if required, the Environmental and Social (ES) Performance Security, issued to the Beneficiary in relation tosuch contract agreement; and (b) if the Applicant is not the successful Bidder, upon the earlier of (i) our receipt of a copy of the Beneficiary's notification to the Applicant of the results of the Bidding process; or (ii) twenty-eight days after the expiry date of the Bid validity.

Consequently, any demand for payment underthis guarantee must be received by us at the office indicated above on orbefore that date.

This guarantee is subject to the Uniform Rules for Demand Guarantees (URDG) 2010 Revision, ICC Publication No. 758.

[signature(s)]

Note: Allitalicized text is for use in preparing this form and shall be deleted from the final product.

Form of Bid Security - Bid Bond

[The Surety shall fill in this Bid Bond Form in accordance with the instructions indicated.]

_				
ĸ	OND			
I D		1111		

BY THIS BOND [name of Bidder] as Principal(hereinafter called "the Principal"), and [name,legal title, and address of surety], authorized to transact business in [name of country of Employer], as Surety(hereinafter called "the Surety"), are held and firmly bound unto [name of Employer] as Obligee (hereinafter called "the Employer") in the sum of [amount of Bond] [amount in words], for the payment ofwhich sum, well and truly to be made, we, the said Principal and Surety, bindourselves, our successors and assigns, jointly and severally, firmly by these presents.

WHEREAS the Principal has submitted a written Bid to the Employer dated the ____ day of______, 20___, for the execution of [name of Contract] (hereinafter called the "Bid").

NOW, THEREFORE, THE CONDITION OF THIS OBLIGATION is such that if the Principal:

- (a) has withdrawn its Bid prior to the Bid validity expiry date set forth in the Principal's Letter of Bid, or any extended date provided by the Principal; or
- (b) having been notified of theacceptance of its Bid by the Employer prior to theexpiry date of the Bid validity or any extension thereto provided by the Principal:(i) failed to execute the contract agreement; or (ii) has failed to furnish the Performance Security and, if required, the Environmental and Social (ES) Performance Security, in accordance with the Instructions to Bidders ("ITB") of the Employer's bidding document.

then the Suretyundertakes to immediately pay to the Employer up to the above amount uponreceipt of the Employer's first written demand, without the Employer having tosubstantiate its demand, provided that in its demand the Employer shall statethat the demand arises from the occurrence of any of the above events, specifying which event(s) has occurred.

The Surety herebyagrees that its obligation will remain in full force and effect up to andincluding the date 28 days after the date of expiration Bid validity set forthin the Principal's Letter of Bid or any extension thereto provided by the Principal.

names this day of	Principal and the Surety have caused these 20	presents to be executed in their respectively.	ctive
Principal:Corporate Seal (where appropriate)	_Surety:	-	
(Signature) (Signature) (Printed name and title) (Printedname	and title)	_	

Note: The amount of the Bond shall be denominated in the currency of the Employer's country or the equivalent amount in a freely convertible currency.

Form of Bid-Securing Declaration

Date: [insert date (as day, month and year)] **RFB No.:** [insert number of Bidding process]

Alternative No.: [insert identification No if this is a Bid for analternative]

To: [insert complete name of Employer]

We, the undersigned, declare that:

We understand that, according to your conditions, bids must be supported by a Bid-Securing Declaration.

We accept that we willautomatically be suspended from being eligible for bidding or submitting proposals in anycontract with the Employer for the period of time specified in Section II – Bid Data Sheet if we arein breach of our obligation(s) under the bid conditions, because we:

- (a) havewithdrawn our Bid prior to the expiry date of the Bidvalidity specified in the Letter of Bid or any extendeddate provided by us; or
- (b) havingbeen notified of the acceptance of our Bid by the Employer prior to the expiry date of the Bid validity in the Letter of Bid or anyextended date provided by us, (i) fail or refuse to executethe Contract, if required, or (ii) fail or refuse to furnish the Performance Security and, if required, the Environmentaland Social (ES) Performance Security, in accordance with the ITB.

We understand this Bid-Securing Declaration shall expire if we are not the successful Bidder, upon the earlier of (i) our receipt of your notification to us of the name of the successful Bidder; or (ii) twenty-eight days after the expiry date of the Bidvalidity.

Name of the Bidder* [insertcomplete name the Bidder]

Name of the person dulyauthorized to sign the Bid on behalf of the Bidder** [insert complete name of person dulyauthorized to sign the Bid]

Title of the person signing the Bid [insert complete title of the person signing the Bid]

Signature of the person namedabove *[insert signature of person whose name and capacity are shown above]*

Date signed _[insert date of signing] day of [insertmonth], [insert year]				
*: In the case of the Bid submitted by jointventure specify the name of the Joint Venture as Bidder				
**:Person signing the Bid shall have the power of attorney given by the Bidder tobe attached with the Bid [Note: In case of a loint Venture, the Bid-Securing Declarationmust be in the name of all members to the Joint Venture that submits the Bid.]				

Special Power of Attorney

(Form is available in the system during bid submission)

[Bidder's Header] STANDARD POWER OF ATTORNEY

[This form shall be used by firms]

TO ALL IT MAY CONCERN

THAT BYTHIS POWER OF ATTORNEY given on the [insertdate, month and year],

WE the undersigned [insert name of the Company/Donor] of [insert address of the Company/Donor], by virtue of authority conferred to us by the Board Resolution No [insertBoard Resolution Number] of [insert day] day of [insert BoardResolution month and year], do hereby ordain, nominate authorize, empower and appoint [insert name of Donee] of [insert address of the Donee] to be our true lawful Attorney and Agent, with full power and authority, for us and in our names, and for our accounts and benefits, to do any, or all of the following acts, in the execution of tender No. [insert tender number] for [insertdescription of procurement] that is to say;

To act for the company and do any other thing or things incidental for [insert tender Number] for [insert description of procurement] for the [insert name of the procuring entity];

AND provided always that this Power of Attorney shall not revoke or in any manner affect any future Power of Attorney given to any other person or persons for such other power or powers shall remain and be of the same force and affect as if this deed has not been executed.

AND we hereby undertake to ratify everything, which our Attorney or any substitute or substitutes or agent or agents appointed by him under this power on his behalf herein before contained shall do or purport to do in virtue of this Power of Attorney.

SEALED with the common seal of the said[insert name of the company] and delivered in the presence of us this [insert date] day of [insert month] [insert year].

IN WITNESS whereof we have signed this deed on this [insert date] day of [insert month] [insert year] at [insertregion] for and on behalf of [insertname of the company]

SEALED and **DELIVERED** by the

Common Sealof [insert name of the Donor/coy]

This [insert date, month and year]

DONOR

BEFORE ME:

COMMISSIONERFOR OATHS

<u>ACKNOWLEDGEMENT</u>

I [insert name of Donee] doth herebyacknowledge and accept to be Attorney of the said [insert name of the company/donor] under the terms and conditionscontained in this POWER OF ATTORNEY and I promise to perform and discharge myduties as the lawfully appointed Attorney faithfully and honestly.

SIGNED ANDDELIVERED by the said

[Insert name of Donee] Identified to me

by [insert name]

The latterknown to me personally

This [insert date, month and year],

DONEE

BEFORE ME COMMISSIONERFOR OATHS

TECHNICAL PROPOSALS FORMS

1	Key Personnel Schedule	The bidders should provide the names and details of the suitably
		qualified Key Personnel to perform the Contract. Data on their experience should be updated in the tenderer profile i.e. Qualifications
		Information through the system for each candidate to allow
		submission of the same during bid application.
2	Equipment	The bidder shall provide adequate information to demonstrate clearly
	T. F.	that it can meet the requirements for the key equipment listed in
		Section III (Evaluation and Qualification Criteria).
3	Site Organization	The bidder shall submit through the system an organizational diagram
		indicating his proposed project organization, including Head Office
		management and possible sub-contractors.
		The chart shall be sufficiently detailed to enable an assessment of the
		number of supervisory staff and foremen available on-site to the
		extent that CVs requested under Personnel, such candidate shall be
		identifiable on the attached organization diagram.
4	Method Statement	The bidder is required to submit through the system the expected
		hereunder and to detail clearly how he intends to execute the works
		and complete the entire work in accordance with the proposed
		programme.
5	Mobilization Schedule	The bidder is required to submit a mobilization schedule as per the requirements of the employer.
6	Construction Schedule	The bidder is required to submit a construction schedule as per the
		requirements of the employer.
7	ES Management Strategies and	The Bidder shall submit comprehensive and concise Environmental
	Implementation Plans	and Social Management Strategies and Implementation Plans (ES-
	(ES-MSIP)	MSIP) as required by ITB 11.1 (i) of the Bid Data Sheet. These
		strategies and plans shall describe in detail the actions, materials,
		equipment, management processes etc. that will be implemented by
		the Contractor, and its subcontractors.
		In developing these strategies and plans, the Bidder shall have regard
		to the ES provisions of the contract including those as may be more
		fully described in the Works Requirements in Section VII.

Note to the Bidder:

The minimum content of the Code of Conduct form as set out by the Employer shall not be substantially modified. However, the Bidder may add requirements as appropriate, including taking into account Contract-specific issues/risks.

The Bidder shall initial and submit the Code of Conduct form as part of its bid.

CODE OF CONDUCT FOR CONTRACTOR'S PERSONNEL

We are the Contractor, [enter name of Contractor]. We have signed a contract with [entername of Employer] for [enter description of the Works]. These Works will be carried out at [enter the Site and other locations where the Works will be carried out]. Our contract requires us to implement measures to address environmental and social risks related to the Works, including the risks of sexual exploitation, sexual abuse, and sexual harassment.

This Code of Conduct is part of our measures to deal with environmental and social risks related to the Works. It applies to all our staff, laborers, and other employees at the Works Site or other places where the Works are being carried out. It also applies to the personnel of each subcontractor and any other personnel assisting us in the execution of the Works. All such persons are referred to as "Contractor's Personnel" and are subject to this Code of Conduct.

This Code of Conduct identifies the behavior that we require from all Contractor's Personnel.

Our workplace is an environment where unsafe, offensive, abusive, or violent behavior will not be tolerated and where all persons should feel comfortable raising issues or concerns without fear of retaliation.

REQUIRED CONDUCT

Contractor's Personnel shall:

- 1. carry out his/her duties competently and diligently;
- 2. comply with this Code of Conduct and all applicable laws, regulations, and other requirements, including requirements to protect the health, safety, and well-being of other Contractor's Personnel and any other person;
- 3. maintain a safe working environment including by:
 - a. ensuring that workplaces, machinery, equipment, and processes under each person's control are safe and without risk to health;
 - b. wearing required personal protective equipment;
 - c. using appropriate measures relating to chemical, physical and biological substances and agents; and
 - d. followingapplicable emergency operating procedures.
- 4. reportwork situations that he/she believes are not safe or healthy and remove himself/herself from a work situation which he/she reasonably believes presents an imminent and serious danger to his/her life or health;
- 5. treat other people with respect, and not discriminate against specific groups such as women, people with disabilities, migrant workers or children;
- 6. not engage in Sexual Harassment, which means unwelcome sexual advances, requests for sexual favors, and other verbal or physical conduct of a sexual nature with other Contractor's or Employer's Personnel;
- 7. not engage in Sexual Exploitation, which means any actual or attempted abuse of position of vulnerability, differential power or trust, for sexual purposes, including, but not limited to, profiting monetarily, socially or politically from the sexual exploitation of another;
- 8. not engage in Sexual Abuse, which means the actual or threatened physical intrusion of a sexual nature, whether by force or under unequal or coercive conditions;
- 9. not engage in any form of sexual activity with individuals under the age of 18, except in case of pre-existing marriage;
- 10. complete relevant training courses that will be provided related to the environmental and social aspects of the Contract, including on health and safety matters, and Sexual Exploitation and Abuse (SEA), and Sexual Harassment (SH):
- 11. report violations of this Code of Conduct; and
- 12. not retaliate against any person who reports violations of this Code of Conduct, whether to us or the Employer, or who makes use of the grievance mechanism for Contractor's Personnel or the project's Grievance Redress Mechanism.

RAISING CONCERNS

If any person observes behavior that he/she believes may represent a violation of this Code of Conduct, or that otherwise concerns him/her, he/she should raise the issue promptly. This can be done in either of the following ways:

1. Contact [enter name of the Contractor's Social Expert with relevant experience in handling gender-based violence, or if

such person is not required under the Contract, another individual designated by the Contractor to handle these matters] inwriting at this address [] or by telephone at [] or in person at []; or

2. Call [] to reach the Contractor'shotline (if any) and leave a message.

The person's identity will be kept confidential, unless reporting of allegations is mandated by the country law. Anonymous complaints or allegations may also be submitted and will be given all due and appropriate consideration. We take seriously all reports of possible misconduct and will investigate and take appropriate action. We will provide warm referrals to service providers that may help support the person who experienced the alleged incident, as appropriate.

There will be no retaliation against any person who raises a concern in good faith about any behavior prohibited by this Code of Conduct. Such retaliation would be a violation of this Code of Conduct.

CONSEQUENCES OF VIOLATING THE CODE OF CONDUCT

Any violation of this Code of Conduct by Contractor's Personnel may result in serious consequences, up to and including termination and possible referral to legal authorities.

FOR CONTRACTOR'S PERSONNEL:

I have received a copy of this Code of Conduct written in a language that I comprehend. I understand that if I have any questions about this Code of Conduct, I can contact [entername of Contractor's contact person with relevant experience] requesting anexplanation.

Name of Contractor's Personnel:[insert name]

Signature:	<u></u>
Date: (day month year):	
Counter signature of authorized representative of the Contractor:	
Signature:	_
Date: (day month year): ATTACHMENT 1: Behaviors constituting Sexual Exploitation and Abuse Harassment (SH)	(SEA) and behaviors constituting Sexual

ATTACHMENT 1 TO THE CODE OF CONDUCT FORM

BEHAVIORS CONSTITUTING SEXUAL EXPLOITATION AND ABUSE (SEA) AND BEHAVIORS CONSTITUTING SEXUAL HARASSMENT (SH)

The following non-exhaustive list is intended to illustrate types of prohibited behaviors:

- (1) Examples of sexual exploitation and abuse include, but are not limited to:
 - a. A Contractor's Personnel tells a member of the community that he/she can get them jobs related to the work site (e.g. cooking and cleaning) in exchange for sex.
 - b. A Contractor's Personnel that is connecting electricity input to households says that he can connect women headed households to the grid in exchange for sex.
 - c. A Contractor's Personnel rapes, or otherwise sexually assaults a member of the community.
 - d. A Contractor's Personnel denies a person access to the Site unless he/she performs a sexual favor.
 - e. A Contractor's Personnel tells a person applying for employment under the Contract that he/she will only hire him/her if he/she has sex with him/her.
- (2) Examples of sexual harassment in a work context
- a. Contractor's Personnel comment on the appearance of another Contractor's Personnel (either positive or negative) and sexual desirability.
- b. When a Contractor's Personnel complains about comments made by another Contractor's Personnel on his/her appearance, the other Contractor's Personnel comment thathe/she is "asking for it" because of how he/she dresses.
- c. Unwelcome touching of a Contractor's or Employer's Personnel by another Contractor's Personnel.
- d. A Contractor's Personnel tells another Contractor's Personnel that he/she will get him/her a salary raise, or promotion if he/she sends him/her naked photographs of himself/herself.

Bidders Qualification

- 1. Attached are copies of the original documents of
- "Articles of Incorporation (or equivalent documents of constitution or association), and/or documents of registration of the legal entity named above, in accordance with ITB 4.4.
 - "In the case of JV, letter of intent to form JV or JV agreement, in accordance with ITB 4.1.
 - "In the case of state-owned enterprise or institution, in accordance with ITB 4.6 documents establishing:
 - Legal and financial autonomy
 - Operation under commercial law
 - Establishing that the Bidder is not under the supervision of the Employer
- 2. Included are the organizational chart, a list of Board of Directors, and the beneficial ownership. [If required under BDS ITB 47.1, the successful Bidder shall provide additional information on beneficial ownership, using the Beneficial Ownership Disclosure Form.]

Information Form for JV Bidders

(to be completed for each member of the Joint Venture)

$(\cdots $
Bidder's Joint Venture name:
JV member's name:
JV member's country of registration:
JV member's year of constitution:
JV member's legal address in the country of the constitution:
JV member's authorized representative information
Name:
Address:
Telephone/Fax numbers:
E-mail address:
1. Attached are copies of the original documents of

- "Articles of Incorporation (or equivalent documents of constitution or association), and/or registration documents of the legal entity named above, in accordance with ITB 4.4.
- "In the case of a state-owned enterprise or institution, documents establishing legal and financial autonomy, operation in accordance with commercial law, and is not under the supervision of the Employer, in accordance with ITB 4.6.
- 2. Included are the organizational chart, a list of the Board of Directors, and the beneficial ownership. [If required under BDS ITB 47.1, the successful Bidder shall provide additional information on beneficial ownership for each JV member using the Beneficial Ownership Disclosure Form.]

Historical Contract Non-Performance, Pending Litigation, and Litigation History

Non-Performed Contracts in accordance with Section III, Evaluation and Qualification Criteria

"Contract non-performance did not occur since 1st January [insert year]

[&]quot;Contract(s) not performed since 1st January [insert year]

Year	Non-performed portion of the contract	Contract Identification	Т
			(c
			ez
[insert year]	[insert amount and percentage]	Contract Identification: [indicate complete contract name/ number, and any other identification]	[ir
		Name of Employer: [insert full name]	
		Address of Employer: [insert street/city/country]	
		Reason(s) for nonperformance: [indicate main reason(s)]	

Pending Litigation, in accordance with Section III, Evaluation and Qualification Criteria

[&]quot; Pending litigation.

Year of dispute	Amount in dispute (currency)	Contract Identification	Total Contrac (currency), USD (exchange
		Contract Identification:	
		Name of Employer:	
		Address of Employer:	
		Matter in dispute:	
		Party who initiated the dispute:	
		Status of	
		dispute:	
		Contract Identification:	
		Name of Employer: Address of	
		Employer: Matter in	
		dispute: Party who	

[&]quot;No pending litigation

		initiated the dispute:	
		Status of dispute:	
Lit	tigation History in accordance with Section III, I	Evaluation and Qualification Cri	iteria
"No Litigation History "Litigation History			
Year of award	Outcome as percentage of Net Worth	Contract Identification	Total Contrac (currency), USE (exchange
[insert year]	[insert percentage]	Contract Identification: [indicate complete contract name, number, and any other identification] Name of Employer: [insert full name] Address of Employer: [insert street/city/country] Matter in dispute: [indicate main issues in dispute] Party who initiated the dispute: [indicate "Employer" or "Contractor"] Reason(s) for Litigation and award decision [indicate main reason(s)]	[insert amount]

Environmental and Social Performance Declaration

[The following table shall be filled in for the Bidder, each member of a Joint Venture, and each Specialized Subcontractor]

Environmental and Social Performance Declaration

in accordance with Section III, Qualification Criteria, and Requirements

- " No suspension or termination of contract: An employer has not suspended or terminated a contract and/or called the performance security for a contract for reasons related to Environmental, or Social (ES) performance since the date specified in Section III, Evaluation and Qualification Criteria, Sub-Factor 2.5.
- "Declaration of suspension or termination of contract: The following contract(s) has/have been suspended or terminated and/or Performance Security called by an employer(s) for reasons related to Environmental, or Social (ES)performance since the date specified in Section III, Evaluation and Qualification Criteria, Sub-Factor 2.5. Details are described below:

Year	Suspended or terminated portion of contract	Contract Identification	Total Contract Amount (current value, currency, exchange rate and US\$ equivalent)	
[insert year]	[insert amount and percentage]	Contract Identification: [indicate complete contract name/ number, and any other identification]	[insert amount]	
		Name of Employer: [insert full name]		
		Address of Employer: [insert street/city/country]		
		Reason(s) for suspension or termination: [indicate main reason(s) e.g. for gender-based violence; sexual exploitation or sexual abuse breaches]		
[insert year]	[insert amount and percentage]	Contract Identification: [indicate complete contract name/ number, and any other identification]	[insert amount]	
		Name of Employer: [insert full name]		
		Address of Employer: [insert street/city/country]		
		Reason(s) for suspension or termination: [indicate main reason(s)]		
		[list all applicable contracts]		
Performance Security	y called by an employer(s) for reasons rel	lated to ES performance		
Year	Contract Identif	fication	Total Contract Amount (current value, currency, exchange rate and US\$ equivalent)	
[insert year]	Contract Identification: [indication number, and any other identification]	•	[insert amount]	
	Name of Employer: [insert full name]			
	Address of Employer: [insert st	Address of Employer: [insert street/city/country]		
	Reason(s) for calling of perform reason(s) e.g. for gender-based sexual abuse breaches]	nance security: [indicate main violence; sexual exploitation, or		

Sexual Exploitation and Abuse (SEA) and/or Sexual Harassment Performance Declaration

SEA and/or SH Declaration

in accordance with Section III, Evaluation and Qualification Criteria

We:

- "(a) have not been subject to disqualification by the Bank for non-compliance with SEA/SH obligations
- " (b) are subject to disqualification by the Bank for non-compliance with SEA/SH obligations
- "(c) had been subject to disqualification by the Bank for non-compliance with SEA/SH obligations. An arbitral award on the disqualification case has been made in our favor.
- "(d) had been subject to disqualification by the Bank for non-compliance with SEA/ SH obligations for a period of two years. We have subsequently demonstrated that we have adequate capacity and commitment to comply with SEA/ SH obligations.
- '(e) had been subject to disqualification by the Bank for non-compliance with SEA/SH obligations for a period of two years. We have attached evidence demonstrating that we have adequate capacity and commitment to comply with SEA/SH obligations.

[If (c) above is applicable, attach evidence of an arbitral award reversing the findings on the issues underlying the disqualification.]

[If (d) or (e) above are applicable, provide the following information:]	
Period of disqualification: From: To:	
If previously provided on another Bank financed works contract, details of evidence that demonstrated adequate capacity and commitment to comply with SEA/ SH obligations (as per (d) above)	ate
Name of Employer:	
Name of Project:	
Contract description:	
Brief summary of evidence provided:	
Contact Information: (Tel, email, name of contact person):	

As an alternative to the evidence under (d), other evidence demonstrating adequate capacity and commitment to

comply with SEA/ SH obligations (as per (e) above) [attach details as appropriate].

Current Contract Commitments / Works in Progress

Bidders and each member of a JV should provide information on their current commitments on all contracts that have been awarded, or for which a letter of intent or acceptance has been received, or for contracts approaching completion, but for which an unqualified, full completion certificate has yet to be issued.

Name of contract	Employer, contact	Value of outstanding	Estimated completion	Average monthly
	address/tel/fax	work (current US\$	date	invoicing over the last
		equivalent)		six months
				(US\$/month)
1.				
2.				
3.				
4.				
5.				
etc.				

Financial Situation and Performance

1. Financial data

Type of Financial information in (currency)	Historic information for previousyears,				
	(amount in currency, currency, exchange rate, USD equivalent)				
	Year 1	Year 2	Year 3	Year4	Year 5
Statement of Financial Posit	ion (Information	from Balance Sho	eet)		
Total Assets (TA)					
Total Liabilities (TL)					
Total Equity/Net Worth (NW)					
Current Assets (CA)					
Current Liabilities (CL)					
Working Capital (WC)					
Information	from Income Sta	tement			
Total Revenue (TR)					
Profits Before Taxes (PBT)					
Cash Flow Information					
Cash Flow from Operating Activities					

2. Sources of Finance

Specify sources of finance to meet the cash flow requirements on works currently in progress and for future contract commitments.

No.	Source of finance	Amount (US\$ equivalent)
1		
2		
3		

3. Financial documents

The Bidder and its parties shall provide copies of financial statements for number of years requested by employer pursuant Section III, Evaluation and Qualifications Criteria, Sub-factor 3.2. The financial statements shall:

- (a) reflect the financial situation of the Bidderor in case of JV member, and not an affiliated entity (such as parent companyor group member).
- (b) be independently audited or certified in accordance with local legislation.
- (c) be complete, including all notes to the financial statements.

(d) correspond to accounting periods alreadycompleted and audited. Attached are copies offinancial statements for the number of years requested by employer; and complying with the requirements. Note: If the most recent set of financial statements is for a period earlier than 12 months from the date of bic thereason for this should be justified.

Average Annual Construction Turnover

-	Annual turnover data (construction only)				
Year	Amount Currency	Exchange rate	USD equivalent		
[indicate year]	[insert amount and indicate currency]				
Average Annual Construction Turnover *					

Financial Resources

Specify proposed sources of financing, such as liquid assets, unencumbered real assets, lines of credit, and other financial means, net of current commitments, available to meet the total construction cash flow demands of the subject contract or contracts as specified in Section III, Evaluation and QualificationCriteria.

S/N	Source of financing	Amount (US\$ equivalent)
1.		
2.		
3.		
4.		

General Construction Experience

General Construction Experience						
Starting Year	Ending Year	Contract Identification	Role of Bidder			
		Contract name:				
		Brief Description of the				
		Works performed by the				
		Bidder:				
		Amount of contract:				
		Name of Employer:				
		Name of Employer.				
		Address:				
		Contract name:				
		Brief Description of the				
		Works performed by the				
		Bidder:				
		Amount of contract:				
		Amount of contract.				
		Name of Employer:				
		Address:				
		Contract name:				
		Contract name.				
		Brief Description of the				
		Works performed by the				
		Bidder:				
		Amount of contract:				
		N 65 1				
		Name of Employer:				
		Address:				

Specific Construction and Contract Management Experience

Similar Contract No.			Information		
Contract Identification					
Award date					
Completion date					
Role in Contract	Prime Co	ontractor "	Member in JV	Management Contractor	Sub-contractor
Total Contract Amount				US\$ *	
If member in a JV or subcontractor, specify participation in total Contract amount				*	
Employer's Name:					
Address:					
Telephone/fax number					
E-mail:					
Description of the similarity in accordance with					
Sub-Factor 4.2(a) of Section III:					
1. Amount					
2. Physical size of required works items			.,		
3. Complexity					
4. Methods/Technology					
5. Construction rate for key activities					
6. Other Characteristics					

Construction Experience in Key Activities

All subcontractors for key activities must complete the information through the system as per ITB 34.2 and 34.3 and Section III, Qualification Criteria and Requirements, Sub-Factor 4.2.

1. Key Activity No One:

				Information	
Contract Identification					
Award date					
Completion date					
Role in Contract	Prime Contractor	Member JV 	r in	Management Contractor	Sub-contractor
Total Contract Amount				US\$	
Quantity (Volume, number or rate of production, as applicable) performed under the contract per year or part of the year		in the contract i)	Perce partici (i	pation	Actual Quantity Performed (i) x (ii)
Year 1					
Year 2					
Year 3					
Year 4					
Employer's Name:					
Address: Telephone/fax number E-mail:					
Description of the key activities in accordance with Sub-Factor 4.2(b) of Section III:					

Specific Experience in Managing ES aspects

1. Key Requirement No. 1 in accordance w	vith 4.2 (c):			
Contract Identification				
Award date				
Completion date				
Role in Contract	Prime Contractor	Member in JV	Management Contractor 	Subcontractor
Total Contract Amount			US\$	
Details of relevant experience				
2. Key Requirement No. 2 in accordance w	vith 4.2 (c):			
3. Key Requirement No. 3 in accordance w	vith 4.2 (c):			
4				

Section V - Eligible Countries

Eligibility for the Provision of Goods, Works, and Services in Bank-Financed Procurement

In reference to ITB 4.8, and 5.1, for the information of the Bidders, at the present time firms, goods, and services from the following countries are excluded from this Bidding process: Under ITB 4.8(a) and 5.1 and Under ITB 4.8(b) and 5.1

Not Applicable

Section VI - Fraud and Corruption

(Section VI shall not be modified)

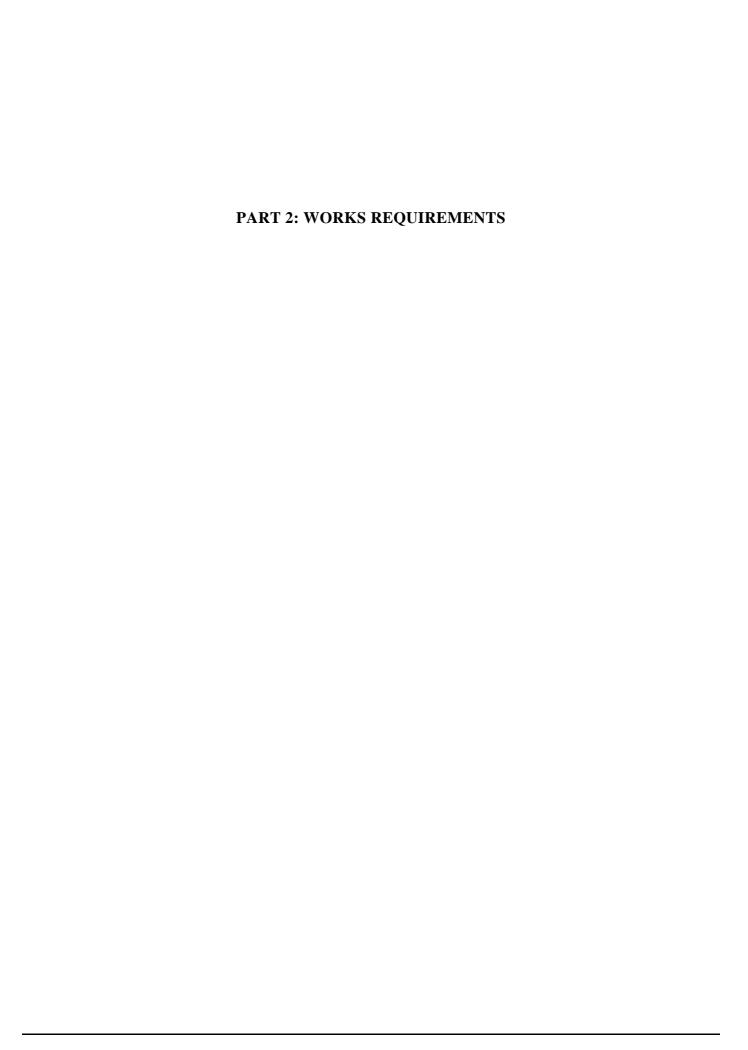
- 1. Purpose
- 1.1 The Bank's Anti-Corruption Guidelines and this annex apply with respect to procurement under Bank Investment Project Financing operations.

2. Requirements

- 2.1 The Bank requires that Borrowers (including beneficiaries of Bank financing); bidders (applicants/proposers), consultants, contractors, and suppliers; any sub-contractors, sub-consultants, service providers or suppliers; any agents (whether declared or not); and any of their personnel, observe the highest standard of ethics during the procurement process, selection, and contract execution of Bank-financed contracts, and refrain from Fraud and Corruption.
- 2.2 To this end, the Bank:
- a. Defines, for the purposes of this provision, the terms set forth below as follows:
- i. "corrupt practice" is the offering, giving, receiving, or soliciting, directly or indirectly, of anything of value to influence improperly the actions of another party;
- ii. "fraudulent practice" is any act or omission, including misrepresentation, that knowingly or recklessly misleads, or attempts to mislead, a party to obtain financial or other benefit or to avoid an obligation;
- iii. "collusive practice" is an arrangement between two or more parties designed to achieve an improper purpose, including to influence improperly the actions of another party;
- iv. "coercive practice" is impairing or harming, or threatening to impair or harm, directly or indirectly, any party or the property of the party to influence improperly the actions of a party;
- v. "obstructive practice" is:
 - (a) deliberately destroying, falsifying, altering, or concealing of evidence material to the investigation or making false statements to investigators in order to materially impede a Bank investigation into allegations of a corrupt, fraudulent, coercive, or collusive practice; and/or threatening, harassing, or intimidating any party to prevent it from disclosing its knowledge of matters relevant to the investigation or from pursuing the investigation; or
 - (b) acts intended to materially impede the exercise of the Bank's inspection and audit rights provided for under paragraph 2.2 e. below.
- b. Rejects a proposal for award if the Bank determines that the firmor individual recommended for award, any of its personnel, or its agents, orits sub-consultants, sub-contractors, service providers, suppliers and/ ortheir employees, has, directly or indirectly, engaged in corrupt, fraudulent, collusive, coercive, or obstructive practices in competing for the contract inquestion;
- c. In addition to the legal remedies set out in the relevant LegalAgreement, may take other appropriate actions, including declaringmisprocurement, if the Bank determines at any time that representatives of theBorrower or of a recipient of any part of the proceeds of the loan engaged incorrupt, fraudulent, collusive, coercive, or obstructive practices during theprocurement process, selection and/or execution of the contract inquestion, without the Borrower havingtaken timely and appropriate action satisfactory to the Bank to address such practices when they occur, including by failing to inform the Bank in a timelymanner at the time they knew of thepractices;
- d. Pursuant to the Bank's Anti- Corruption Guidelines and inaccordance with the Bank's prevailing sanctions policies and procedures, maysanction a firm or individual, either indefinitely or for a stated period oftime, including by publicly declaring such firm or individual ineligible (i) tobe awarded or otherwise benefit from a Bank-financed contract, financially orin any other manner; [1] (ii) to be a nominated [2] sub-contractor, consultant, manufacturer or supplier, or service provider of an otherwise eligible firm being awarded a Bank-financed contract; and (iii) to receive the proceeds of any loan made by the Bank or otherwise to participate further in the preparation or implementation of any Bank-financed project;
- e. Requires that a clause be included in bidding/request forproposals documents and in contracts financed by a Bank loan, requiring (i)bidders (applicants/proposers), consultants, contractors, and suppliers, andtheir sub-contractors, sub-consultants, service providers, suppliers, agentspersonnel, permit the Bank to inspect[3] all accounts,

records and other documents relating to the procurement process, selection and/or contract execution, and to have them audited by auditors appointed by the Bank.

- [1] For the avoidance of doubt, a sanctioned party'sineligibility to be awarded a contract shall include, without limitation, (i)applying for pre-qualification, expressing interest in a consultancy, and bidding, either directly or as a nominated subcontractor, nominated consultant, nominated manufacturer or supplier, or nominated service provider, in respect of such contract, and (ii) entering into an addendum or amendmentintroducing a material modification to any existing contract.
- [2] Anominated sub-contractor, nominated consultant, nominated manufacturer or supplier, or nominated service provider (different names are used depending on the particular bidding document) is one which has been: (i) included by the bidder in its pre-qualification application or bid because it brings specificand critical experience and know-how that allow the bidder to meet the qualification requirements for the particular bid; or (ii) appointed by the Borrower.
- [3] Inspections in this context usually are investigative (i.e., forensic) in nature. They involve fact-finding activities undertaken by the Bank or persons appointed by the Bank to address specific matters related to investigations/audits, such as evaluating the veracity of anallegation of possible Fraud and Corruption, through the appropriate mechanisms. Such activity includes butis not limited to: accessing and examining a firm's or individual's financial records and information, and making copies thereof as relevant; accessing and examining any other documents, data and information (whether in hard copy or electronic format) deemed relevant for the investigation/audit, and making copies thereof as relevant; interviewing staff and other relevant individuals; performing physical inspections and site visits; and obtaining third party verification of information.



SPECIFICATIONS

 $\begin{tabular}{ll} \textbf{Tender Number:} \ LGA/011/TACTIC/P171189/2024/2025/W/01\\ \textbf{List of related files, including specifications, drawings, etc.} \end{tabular}$

LOT NO. LGA/011/TACTIC/P171189/2024/2025/W/01 Upgrading of Roads and Construction of Market and Public Park by June 2025

S/N	Description	File Name	Attachment Type	Download Link
1	DRAWINGS VOL 3	Part 1 Roads Drawings.pdf	Drawings	Download
2	GEOTECHNICAL INVESTIGATION REPORT RECREATION AREA CBD	Geotechnical Reports_Construction of Recreational Area 1.pdf	Reports	Download
3	STANDARD SPECIFICATION VOLUME 2A	1. Volume 2Apdf	Specifications	Download
4	DRAWINGS	Part 4 - Office Block - drawings.pdf	Drawings	Download
5	BOQ PREAMBLE	Vol 4 - BoQ Preamble.pdf	Other	Download
6	SOIL AND MATERIA REPORT VOL 5	Materials_CBD Roads and Drainage1.pdf	Reports	Download
7	DRAWINGS	Part 3-Construction of Recreational Area at Mkoani Area.pdf	Drawings	Download
8	ES REQUIREMENT VOL 2C	3. Volume 2C.pdf	Specifications	Download
9	SCOPE OF WORKS	4. Volume 2D.pdf	Other	Download
10	DRAWINGS	Part 2-Mnarani Market and Parking Area _ Kibaha.pdf	Drawings	Download
11	SPECIAL SPECIFICATION VOL 2B	2. Volume 2B.pdf	Specifications	Download
12	GEOTECHNICAL INVESTIGATION REPORT MNARANI MARKET	Geotechnical Reports_Mnarani Market and Parking 1.pdf	Reports	Download

DRAWINGS

 $\label{thm:condition} \textbf{Tender Number:} \ LGA/011/TACTIC/P171189/2024/2025/W/01\\ \textbf{List of related files, including specifications, drawings, etc.}$

LOT NO. LGA/011/TACTIC/P171189/2024/2025/W/01 Upgrading of Roads and Construction of Market and Public Park by June 2025

S/N	Description	File Name	Attachment Type	Download Link
1	DRAWINGS VOL 3	Part 1 Roads Drawings.pdf	Drawings	Download
2	GEOTECHNICAL INVESTIGATION REPORT RECREATION AREA CBD	Geotechnical Reports_Construction of Recreational Area 1.pdf	Reports	Download
3	STANDARD SPECIFICATION VOLUME 2A	1. Volume 2Apdf	Specifications	Download
4	DRAWINGS	Part 4 - Office Block - drawings.pdf	Drawings	Download
5	BOQ PREAMBLE	Vol 4 - BoQ Preamble.pdf	Other	Download
6	SOIL AND MATERIA REPORT VOL 5	Materials_CBD Roads and Drainage1.pdf	Reports	Download
7	DRAWINGS	Part 3-Construction of Recreational Area at Mkoani Area.pdf	Drawings	Download
8	ES REQUIREMENT VOL 2C	3. Volume 2C.pdf	Specifications	Download
9	SCOPE OF WORKS	4. Volume 2D.pdf	Other	Download
10	DRAWINGS	Part 2-Mnarani Market and Parking Area _ Kibaha.pdf	Drawings	Download
11	SPECIAL SPECIFICATION VOL 2B	2. Volume 2B.pdf	Specifications	Download
12	GEOTECHNICAL INVESTIGATION REPORT MNARANI MARKET	Geotechnical Reports_Mnarani Market and Parking 1.pdf	Reports	Download

ENVIRONMENTAL, SOCIAL, HEALTH AND SAFETY REQUIREMENTS

The Employer should include a suitably qualified Environmental and Social specialist/s.

The Employer should attach or refer to the Employer's environmental and social, policies that will apply to the project. If these are not available, the Employer should use the following guidance in drafting an appropriate policy for the Works.]

Suggested content for Environmental and Social Policy (Statement)

The Works' policy goal, as a minimum, should be stated to integrate environmental protection, occupational and community health and safety, gender, equality, child protection, vulnerable people (including those with disabilities), sexual harassment, gender-based violence, Sexual Exploitation and Abuse (SEA), HIV/AIDS awareness and prevention and wide stakeholder engagement in the planning processes, programs, and activities of the parties involved in the execution of the Works. The policy should set the frame for monitoring, continuously improving processes and activities and for reporting on the compliance with the policy.

The policy shall include a statement that, for the purpose of the policy and/or code of conduct, the term "child" / "children" means any person(s) under the age of 18 years.

The policy should, as far as possible, be brief but specificand explicit, and measurable, to enable reporting of compliance with the policyin accordance with the General Conditions of Contract.

As a minimum, the policy is set out to the commitments to:

- 1. apply good international industry practice to protect and conserve the natural environment and to minimize unavoidable impacts;
- 2. provide and maintain a healthy and safe work environment and safe systems of work;
- 3. protect the health and safety of local communities and users, with particular concern for those who are disabled, elderly, or otherwise vulnerable;
- 4. be intolerant of, and enforce disciplinary measures for illegal activities. To be intolerant of, and enforce disciplinary measures for gender-based violence, inhumane treatment, sexual exploitation, rape, sexual abuse, sexual activity with children, and sexual harassment;
- 5. incorporate a gender perspective and provide an enabling environment where women and men have equal opportunity to participate in, and benefit from, planning and development of the Works;
- 6. work co-operatively, including with end users of the Works, relevant authorities, contractors and local communities;
- 7. engage with and listen to affected persons and organizations and be responsive to their concerns, with special regard for vulnerable, disabled, and elderly people;
- 8. provide an environment that fosters the exchange of information, views, and ideas that is free of any fear of retaliation, and protects whistleblowers;
- 9. minimize the risk of communicable diseases and to mitigate the effects of communicable diseases associated with the execution of the Works;

The policy should be signed by the senior manager of the Employer. This is to signal the intent that it will be applied rigorously.

MinimumContent of ES requirements

In preparing detailed specifications for ES requirements, thespecialists should refer to and consider:

project reports e.g. ESIA/ESMP

consent/permit conditions

required standards including Guidelines

relevant international conventions or treaties etc., national legal and/or regulatory requirements and standards (eg NEMC and OSHA Guidelines)

relevant international standards e.g. TDFA Guidlines

relevant sector standards

grievance redress mechanism including types of grievances to be recorded and how to protect confidentiality e.g. of those reporting allegations of SEA.

SEA prevention and management.

The detail specification for ES should, to the extent possible, describe the intended outcome rather than the method of working. The ES requirements should be prepared in manner that does not conflict with the relevant General Conditions of Contract and Particular Conditions of Contract.

Payment for ES Requirements

The Employer's ES and procurement specialists should consider how the Contractor will cost the delivery of the ES requirements. In the majority of cases, the payment for the delivery of ES requirements shall be a subsidiary obligation of the Contractor covered under the prices quoted for other Bill of Quantity items or activities. For example, normally the cost of implementing work place safe systems of work, including the measures necessary for ensuring traffic safety, shall be covered by the Tenderer's rates for the relevant works. Alternatively, provisional sums could be set aside for discrete activities for example for HIV counselling service, and, and, GBV/SEA awareness and sensitization awareness and sensitization or to encourage the contractor to deliver additional ES outcomes beyond the requirement of the Contract.

BILLS OF QUANTITIES

Lot Description: Upgrading of Roads and Construction of Market and Public Park by June 2025

Code/SN	Description	Unit of Measure	Quantity	Unit Rate	Total
	PART E: OFFICE BUILDING- ELECTE	RICAL INS	TALLATIO	ON	
BILL No 3	MEASURED WORKS				
ELEMENT No.9	ELECTRICAL INSTALLATIONS				
i	Supply and install the following:				
a - LOW VOLTAGE (LV) MAIN CIRCUITS INSTALLATIONS	Supply from Transformer to Main Distribution board DBA; cables through trench 4core x 35mm² XLPE/SWA/PVC/Cu cable	m	60.00		
b	Supply from Generators to Main Distribution board DBA cables through trench 4core x 35mm² XLPE/SWA/PVC/Cu cable	m	60.00		
С	Supply from Main Distribution board (DBA) to UPS and then to Clean Power Distribution Board DBU cables through trench 3core x 10mm² XLPE/SWA/PVC/Cu cable	m	10.00		
d	Supply from Main Distribution board (DBA) to First floor Distribution Board DBF cable through tray/ladder 4core x 16mm² PVC/SWA/PVC/Cu cable	m	15.00		
e	Supply from Main panel board toExternal use and pump Distribution Board (DBP) cable through tray/ladder (i) 4core x 16mm² PVC/SWA/PVC/Cu cable	m	60.00		
ii)	4core x 6mm² PVC/SWA/PVC/Cu cable for fire fighting pump	m	20.00		
iii)	4core x 6mm² PVC/SWA/PVC/Cu cable for booster water pump	m	20.00		
iv)	4core x 4mm² PVC/SWA/PVC/Cu cable for external lights	m	40.00		
MAIN CIRCUITS COMPONENTS	Provide for Coordination with other trade and TANESCO for application, supply and installation of new 33kV service line and 125A, 400V TP&N digital metering unit c/w all necessary installation accessories	Item	1.00		
В	Supply and install 100kVA, 33/0.4kV, 50Hz, DYN11, Delta-star Transformer with transformation ratio adjustment +/- 2x2.5%; poles mounted complete with all necessary installation accessories and earthing system with not more than 10hm	No	1.00		
Supply and fix the following circuit components and accessories to surface and backgrounds requiring plugging; MERLIN GERIN form 4 type B or similar approved with sheet steel	Supply and install 10 ways 125A TP&N distribution board (DBA) integral with 125A TPN MCCB and 25kA surge arrestor complete with all MCCBs and accessories as per drawings	No	1.00		

case; fully shrouded;				
В	Supply and install 6 ways 63TP&N weather proof distribution panel (DBF) integral with 63A TPN RCD incomer and outgoing devices three phase MCCBs and all accessories as per drawings	No	1.00	
С	Supply and install 6 ways 63TP&N weather proof distribution panel (DBP) integral with 63A TPN RCD incomer and outgoing devices three phase MCCBs and all accessories as per drawings	No	1.00	
D	Supply and install 4 ways 45A TP&N distribution board (DBU) integral with 45A TPN MCCB and 25kA surge arrestor complete with all MCCBs and accessories as per drawings	No	1.00	
EARTHING	Supply and installation of Earth protection system for the Transformer Earth chamber with all necessary earth high voltage conductivity electrodes with drive head assemblies and earthing clamps with link to 2 x 1c x 25mm² Copper cable PVC Yellow/Green for neutral terminal and separate earth chamber with link to 1c x 10mm² copper PVC Yellow/Green for transformer casing; Each chamber to have total resistance of not more than 10hm	Item	1.00	
Supply and installation of Earth protection system for the DBA	Two earth chambers spaced at minimum of 6meters with all necessary earth high voltage conductivity electrodes with drive head assemblies and earthing clamps with link to Ligthning air terminal and 1cx25mm² Copper cable PVC Yellow/Green; the total resistance of each earth chamber to be not more than 10hm	Item	1.00	
ii	1core x 16mm² Copper cable PVC Yellow/Green; for the DBF and DBP earthing from DBA	m	60.00	
iii	1core x 10mm² Copper cable PVC Yellow/Green; for the DBU earthing from DBA	m	10.00	
INSTALLATIONS (a)	Supply to accessories and equipment; 3 x 1core x 1.5mm² core PVC/Copper cable and upvc conduit; bends etc, from the switches to the lights lighting circuits; light points; in 78 Nr.	No	78.00	
b	lighting switch circuits; one gang one way; in 22 Nr.	No	22.00	
С	lighting switch circuits; one gang two way; in 6 Nr.	No	6.00	
d	lighting switch circuits; two gang one way; in 7Nr.	No	7.00	
PVC/copper cable (a)	3 x 1core x 2.5mm² PVC/copper cable and upvc conduit; bends etc, from the distribution boards to the outlets Power outlets circuits; socket outlet points in 98 Nr	No	98.00	

b	Air conditioning circuits ; DP outlet points in 19 Nr	No	19.00	
С	Hand driers circuits; DP outlet points in 4	No	4.00	
d	Water heater circuits; DP outlet points in 2 Nr in the kitchen and washing area	No	2.00	
е	Inline Extract fan circuits ; DP outlet points in 4 Nr	No	4.00	
Circuits to isolating devices, fuses, etc from the distribution boards to the	4core x 10mm² XLPE/SWA/PVC/Cu cable; Circuits to 45A TPN isolators for UPS	No	1.00	
ACCESSORIES	Switches; MK Logic Plus Catalogue Reference Nr 10 amp: one gang; one way Ref K4870 WHI	No	22.00	
b	10 amp : one gang ; two way Ref K4871 WHI	No	6.00	
С	10 amp : two gang ; one way Ref K4872 WHI	No	7.00	
d	Switch sockets; MK Logic Plus Cat.Ref.Nr 2 gang 13A flush switch sockets white in colour as MK	No	50.00	
е	Ditto; 2 gang 13A flush switch sockets Red in colour as MK	No	48.00	
f	Double pole switches; MK Logic Plus Catalogue Ref. Nr 20 amp; Ref K 5423 WH1 marked AC units	No	19.00	
g	Ditto; 20 amp; Ref K 5423 WH1 marked WH units	No	2.00	
h	20 amp; Ref K 5423 HD marked WH units	No	4.00	
CLEAN POWER SUPPLY	Unintrupted power supply for clean power with; main control and indicator panels print-out facility; 1 hour standby with 20kVA, 3 phases and 230/400V	No	1.00	
Supply and fix the following lighting equipments and Luminaires; complete with lamps tubes or bulbs; Thorn Catalogue Reference Numbers	Horizontal recessed downlight for 2x18W TC-DEL lamps as Thorn Chalice 190H sap code 96008886 - Type P	No	16.00	
b	Surface mounted luminaire for direct lighting c/w 28W with backlit starburst 2D lamp as Lighting Direct Guam NGU/2D/HF/CL - Type D	No	19.00	
С	1200mm surface/ wall mounted luminaire c/w 2x36W T26 Battern linear fluorescent lamps and twin aluminium narrow beam reflector as as Thorn Primata II sap code 96502778 - Type F	No	14.00	
d	Recessed downlight 16.8W LEDs c/w remote driver as JCC RAKULA code JCC71192 Type B	No	38.00	

e	Recessed downlight c/w 13.8WLED lamp as JCC71192 RAKULA - Type H	No	8.00		
f	Recessed wall light for step and pathways, stainless cover LED 3.2W as JCC711115 Dolomite - Type Q	No	11.00		
g	DENOTES SURFACE MOUNTED LIGHT 1X28W 2D AS LIGHTING DIRECT MAXIMO SAP CODE NDY28/2D/HF/WH/9 LIGHT INDIRECT MAXIMO - Type E	No	5.00		
h	600x600mm LED Slim Panel ECOMAX as Opple	No	29.00		
j	Exit sign single sided as thorn Voyager Elite X SAP CODE 96503790 with Legend Sap code 96218878	No	4.00		
k	Exit sign single sided as thorn Voyager Elite X SAP CODE 96503790 with Legend Sap code 96218879	No	4.00		
1	Exit sign double sided as thorn Voyager Elite SX SAP CODE 96503785 with Legend Sap code 96218882 and accessories Sap code96218865	No	2.00		
m - FINAL CONNECTIONS	In accordance with the Specification Provide all necessary final connections; including cabling flexible conduits, glands, shrouds and fixing devices to water heaters, fans, etc.	Item	1.00		
n - LIGHTNING PROTECTION	Lightning protection system Provide all necessary earth electrodes copper earthing tape, straps, earth plates, lightining terminals, test clamps and forked conductor rod and link to the main earthing 3mm x 25mm copper strip through the columns	m	150.00		
p - Excavating trenches	Excavating trenches in compacted fill to receive above bed and surround; pipes or ducts; 150mm. thick sand bed and surround; backfilling with selected excavated material levelling and compaction in layers; disposal of excavated material off site concrete casting and steel grating cover 500mm wide x average 500mm.deep	m	75.00		
q - SUNDRIES	Provide for all supports fixings anchors insulation blocks and anti vibration devices Provide for all identification plates discs charts and colour coding for Electrical system	Item	1.00		
r - TESTING AND COMMISSIONING	Provide for testing and commissioning the foregoing and requirements described in the Specifications	Item	1.00		
	PART E: OFFICE BUILDING	- Ground F	loor		
BILL No 3	MEASURED WORKS				
ll .	CIDCEDICTIDE (ALL DDOMCIONAL)	1			
ELEMENT No.1	SUBSTRUCTURE (ALL PROVISIONAL)				
ELEMENT No.1 1	Excavation and Earthworks; Clear site of small trees bushes, shrubs,	m2	360.00	1	

	up their roots and removing from site the resulting rubbish.			
b	Excavate over site average 150mm deep to remove vegetable soil and remove from site	m2	360.00	
С	Excavate column pits commencing at stripped level, not exceeding 1.50 metres deep	m3	285.00	
d	Excavate column pits commencing at stripped level, over 1.5m but not exceeding 3.0m deep	m3	56.70	
e	Excavate foundation trench commencing at stripped level and not exceeding 1.50 metres deep.	m3	200.55	
f	Backfilling of selected materials around foundations well rammed and consolidated.	m3	424.20	
g	Load up surplus excavated material and remove from site	m3	159.00	
h	Imported earth filling preferably course sand well rammed and consolidated in layers not exceeding 300mm thick including excavating in borrow pits to make up levels under floor	M3	94.50	
2	Disposal of water:			
A	Allow for keeping excavations free from water (except spring or running water) by pumping, baling or by other means necessary	Item	1.00	
3	Planking and strutting.	I		
A	Allow for the provision and subsequent removal of planking and strutting to uphold and maintain all faces of excavations	Item	1.00	
4	Hardcore			
A	250mm Bed levelled, compacted and blinded with 20mm thick layer of sand to receive polythene membrane (measured separately)	M2	315.00	
5	Soil sterilization:			
A	Treat top of hardcore with "Aldex 48" or other equal and approved anti-termite solution at the rate of 7.00 litres per square metre and strictly in accordance with manufacture's printed instructions.	M2	315.00	
В	Ditto to earth backfilling at a rate of 8.00 litres per linear metre per 300mm width x 210mm depth to one side of peripheral foundation wall	M	96.60	
6	Damp Proof Membrane			<u>'</u>
A	1000 Gauge polythene damp proof membranes; laid in two layers on sand blinded hardcore bed surfaces	M2	2,600.00	
7	CONCRETE WORK:			
	Plain insitu concrete grade '10'			

A	50mm Blinding.	M2	169.05	
	Reinforced insitu concrete grade '25'; vibr	ated; inclu	ding vibratin	g around reinforcements:
a	Foundations footing	m2	16.80	
b	Column bases	m3	44.10	
С	Ground beams	m3	14.70	
d	Columns	m3	1.89	
e	100mm Thick bed	m2	334.00	
8	REINFORCEMENTS:	-		
I	High tensile steel bar reinforcements with bends, hooks, tying wire, ordinary spacers			to BS 4449:1969: including
A	16mm Diameter bars	Kg	1,544.00	
В	12 mm Diameter bars	kg	343.35	
С	8mm Diameter bars	kg	201.00	
II	Fabric Wiremesh			
A	Fabric mesh reinforcements to BS 4483 ref A.393 R8-200mm both directions laid in concrete bed	kg	1,307.00	
9	Formwork:			
	Vertical or battering surfaces			
a	Vertical sides of column bases	M2	117.00	
b	Vertical sides of strip foundation in trenches	m2	47.25	
С	Vertical sides of columns	m2	39.32	
d	Vertical sides of ground beam	m2	120.00	
е	Edges of bed over 75mm but not exceeding 150mm wide	m	89.25	
10	WALLING			
	Solid concrete blocks to BS 6073 Type 'A' o 7N/sq mm; in cement mortar	dense aggre	egate, averag	e compressive strength
A	230mm Wall	M2	187.00	
12	DAMP PROOFING			
A	Hessian based bitumen damp proof course to BS 743 type 5A 230mm wide laid horizontally on blockwork with 150mm end laps	M	179.00	
ELEMENT No.2	FRAMES			
	CONCRETE WORKS:			
II	Reinforced insitu concrete grade '25' inclu	ding vibrat	ing around r	einforcements.
A	Columns	M3	6.30	
В	Suspended Beams/Horizontal Beams	m3	25.20	
С	150mm thick slab	m3	310.00	
Plain in situ concrete Grade '15'	Steps	m3	3.00	
ii	Ditto; Ramps	m3	1.10	
2	REINFORCEMENTS;			1

	High tensile steel bar reinforcements with a bends, hooks, tying wire, spacers and dista			o BS 4449:1969: including
a	16mm Diameter bars	Kg	1,183.35	
b	12mm Diameter bars	Kg	415.00	
c	8mm Diameter bars	Kg	24.15	
3	Formworks			
	Wrought formwork to:			
a	Vertical sides of columns	M2	111.30	
b	Vertical sides of suspended beam	m2	276.15	
С	Sides and soffits of horizontal beams; (slab soffit)	m2	310.00	
d	Edges of bed over 75mm but not exceeding 150mm wide	m	85.05	
ELEMENT No.3	STAIRS AND RAMPS			·
1	CONCRETE WORKS			
	Reinforced insitu concrete grade '25' inclu	ding vibra	ating around rei	nforcements-Stairs
a	150mm Thick landing	M2	4.02	
b	Stairs and Weist	m3	2.18	
2	REINFORCEMENTS			·
	High tensile reinforcement steel bars to B.S spacers and distance blocks.	5 4461:190	69 including ben	ds, hooks, tying wire,
A	12mm Bar	Kg	395.00	
3	FORMWORKS			
	Marine Board formwork to:			
A	Horizontal soffits of stair (sloping soffits of stairs)	M2	9.45	
b	Horizontal soffits of landing	m2	4.20	
С	Sides and soffits of landing beams	m2	2.00	
d	Edges of landing over not exceeding 150mm high	m	3.00	
e	Strings of stair	m2	2.00	
4	Balustrade			
A	Provide all materials, fabricate and fix stainless steelbalustrade system 1200mm high comprising of 50x4mm thick stainless steel hollow tubular uprights spaced at 900mm centres welded to and including stainless steel plate and associated bolts and nuts; including 50x4mm thick stainless steel handrail, 16mm stainless steel vertical bars 250mm c/c and 50x4mm thick intermidiate rails as per detail drawing	M	7.14	
ELEMENT NO.4	WALLING.			
1	BLOCKWORK:			
I	Solid concrete blocks to BS 6073 Type 'A' o 7N/sq mm; in cement mortar:	dense agg	regate, average	compressive strength
a	100mm thick	m2	11.55	

b	150mm thick walling	m2	77.70		
С	230mm thick walling	m2	279.30		
Ш	Precast concrete: Precast concrete grade 25 into position; bedding; jointing and pointing				0 0
a	150mmx 75mm Cill weathered, throated and finished fair all round	m	51.45		
ELEMENT No.6	DOORS:	•		'	
5	OTHER DOORS				
METALWORKS Aluminium doors	Composite double door size 2770 x 2850mm high overall comprising of four shutters divided into two panels, two fixed and two openable complete with all iron mongeries,	No	1.00		
b	Ditto; Size 1770 x 2850mm high overall, double leaf	No	1.00		
Metal grille	Supply and fix mild steel grilles doors comprising of 25x25mm square hollow section mild steel frame, 20x3mm thick flat bars welded together to pattern including all necessary additional materials, iron mongeries, grinding, polishing, priming with red oxide and painting all welded conditions to smooth surfaces welded to metal rods fixed in the wall as per Architect's drawing i) Size 2770 x 2850mm high	No	1.00		
ii	Size 1770 x 2850mm high	No	1.00		
Panelled doors	Panelled doors; Hardwood (Mninga/Mkongo) selected; comprised of 44 x 125mm stiles, top and intermediate rails; 44 x 180mm bottom rails; all once grooved; open panels infilled with 38mm thick moulded hardwood panel; tounged and grooved; including all planted mouldings Ditto; Double leafed doors Size 1800 x 2400mm high; Ref Door schedule D1	No	1.00		
ii	Size 1500 x 2400mm high; Ref Door schedule D2	No	1.00		
iii	Size 1770 x 2400mm high; Ref Door schedule D3	No	2.00		
iv) Ditto; Single leafed doors	Ditto; Single leafed doors Size 1000 x 2250mm high; Ref Door schedule D4	No	1.00		
V	Size 900 x 2250mm high; Ref Door schedule D5	No	11.00		
vi	Size 910 x 2250mm high; Ref Door schedule D6	No	1.00		
vii	Size 710 x 2250mm high; Ref Door schedule D7	No	12.00		
viii) Frames and finishings	45 x 145mm Frame with one labours, fixed to ground	m	205.16		
ix	45 x 145mm Transome	m	31.17		
х	13 x 15mm Glazing beads	m	68.62		
xi	20 x 50mm Moulded architrave	m	205.16		
xii) Sawn hardwood third	25 x 100mm Grounds, plugged	m	205.16		

grade					
IRON MONGERY; Supply and fix the following ironmongery as manufactured by "HAFELE" or other equal and approved fixed to hardwood with matching screws	Three lever cylinder mortice lock Hafele Latchbolt "Satin chrome plated reversible" art no.911.50.788 complete with handle	No	6.00		
ii	Two lever cylinder mortice lock Hafele Latchbolt "Satin chrome plated reversible" art no.911.50.788	No	23.00		
iii	Pairs of Butt Hinge 4"x3"x3mm SSS stainless steel satin	Prs	17.92		
iv	Half Cylinder mortice lock with thumbturn stainless steel satin	No	29.00		
v	Half moon satin finish stainless steel door stopper cat no.937.52.070	No	29.00		
vi	Flush bolts	No	29.00		
vii	Door closer	No	29.00		
GLAZING	6mm Thick O.Q Clear sheet glass glazed with hardwood beads (m/s) Panes over 0.1 not exceed 0.5 square metres	m2	12.81		
Finishing to Doors; Prepare and apply three coats of Polyurethane clear varnish	General wood surfaces	m2	136.75		
ii	Ditto; over 100 not exceeding 200mm girths	m	715.28		
ELEMENT No.7	WINDOWS	1	1		
1	HEAVY DUTY ALUMINIUM ALLOY W	INDOWS-	DOUBLE GI	LAZING	
II	Supply and fix the following aluminium un accessories for sliding/top hung to window aluminium framing (50x100mm Mullions a colour to be approved by the Architect; fix Drawings/Window Schedules:	, 8mm Thic and transon	k toughned o nes) hammer	lear glass p ed finish;1.	anel; Anodized 2-1.4mm thick;
a	Supply and fix composite window unit comprising of 6mm thick one way reflective glass panes on natural anodised aluminium framing, sliding or hinged and fixed casement including all accessories and ironmongery, cutting and pinning lugs and bedding frame in cement mortar and sealing surrounds with approved mastic to approved manufacturer's specification and as per architect drawings i) Window size 2000 x2100mm high (W1)	No	13.00		
b	Window size 1770 x2100mm high (W2)	No	2.00		
c	Window size 1200 x2100mm high (W2)	No	4.00		
d	Window size 2150 x1350mm high	No	4.00		
MILD STEEL GRILLES	Supply and fix mild steel grilles windows comprising of 25x25mm square hollow section mild steel frame, 20x3mm thick flat bars welded together to pattern including all	No	13.00		

	necessary additional materials, iron mongeries, grinding, polishing, priming with red oxide and painting all welded conditions to smooth surfaces welded to metal rods fixed in the wall as per Architect's drawing i) Window size 2000 x2100mm high				
ii	Window size 1770 x2100mm high	No	2.00		
iii	Window size 1200 x2100mm high	No	4.00		
iv	Window size 2150 x1350mm high	No	4.00		
ELEMENT No.8	PLUMBING AND ENGINEERING INSTA	ALLATION	NS	1	
1	SANITARY APPLIANCES				
С	WC suites, white glazed vitreous china; squarter high level; nine litre white glazed vitreous china cistern, brackets; ball valves, flush pipe; operating handle and connecting to soil and vent pipe.	No	2.00		
d	Hand wash basin, with single tap hole, white glazed vitreous china; complete with cold water tap, fixing brackets with screws to backgrounds requiring plugging; bedding waste in white lead.	No	4.00		
f	Disabled WC suites, white glazed vitreous china; nine litre white glazed vitreous china cistern, cover and brackets; ball valves, flush pipe; syphon, overflow outlet, operating handle, wall hanger and connect to soil and vent pipe.	No	1.00		
g	Urinal, while glazed vitreous china; five litre white glazed vitreous china cistern, cover and brackets; ball valves, flush pipe; operating handle and connecting to soil and vent pipe.	No	2.00		
Accessories	a) Toilet roll holder; Cat, No T9003028	No	5.00		
b	6mm silver Mirror, lead backed, size 850 x 600mm with arise edges fixed to wall with mirror screws.	No	4.00		
С	Hand Spray	No	5.00		
d	Supply and install chromium plated shower rose with 15mm diameter supply pipe and mixer valve. Shower tray 760 x 760 x 150 mm, white glazed fireclay.	No	1.00		
е	Supply and install water heaters with capacity 15Litres complete with all associated	No	1.00		
f	Supply and install Soap Dispenser	No	3.00		
g	Supply and install shattaf hose	No	12.00		
h	WC suites, white glazed vitreous china; low level; nine litre white glazed vitreous china cistern, cover and brackets; ball valves, flush pipe; plastic seat and cover; operating handle and connecting to soil and vent pipe.	No	2.00		
2	COLD WATER INSTALLATIONS DIST	RIBUTION	PIPES		
	IPS PIPE PN 20"Class C" painted with spe	ecial paint;	including joints	in running length.Fixing	
The state of the s					

	in accordance with manufacture's instruct	ions		
A - WATERSUPPLY	Allow connection of water supply pipe (25mm) PVC pipe from the public water supply system to the ground water storage tank including excavations, backfilling and disposal.	No	1.00	
B - Water Storage Tanks	Supply and install elevated water storage tank,type "SIMTANK", with storage capacity 3,000L.complete with all accessories for hoisting to position	No	1.00	
С	Supply and install ground water storage tank, type"SIMTANK", with storage capacity 5,000Lcomplete with accessories for hoisting to position	No	1.00	
D	Allow for supply and install ball valve, gate valve and return valve to the ground and elevated tanks.	No	1.00	
Е	Allow for overflow and vent pipe to ground and elevated tanks diameter 40mm.	m	8.00	
F	Supply and lay 25mm diameter PVC pipe from ground water storage to elevated tank including supports and fixtures.	m	16.00	
Water Distribution system; Dizayn PPR 80 green pipes and fittings to BS 1387.	Supply and install 40mm diameter water supply pipe including fittings and accessories (elbows,tees, connectors, bends etc)	m	25.00	
Н	Supply and install 25mm diameter water supply pipe including fittings and accessories (elbows,tees, connectors, bends etc)	m	22.00	
J	Supply and install 20mm diameter water supply pipe including fittings and accessories (elbows,tees, connectors, bends etc)	m	24.00	
K	Supply and install 15mm flexible pipe connectors to wash hand basin (WHB), Water closet (WCs), and kitchen sink.	No	4.00	
L	Supply and fix 15mm diameter corner valves with hand wheel, polished by manufacturer.	No	17.00	
M	Supply and fix 25mm diameter stop valves with hand wheel, polished by manufacturer.	No	4.00	
N	Supply, install, test and commissioning water transfer pumps with capacity 3cu.m per hour- 12mWG as type Grundfos or similar, including starter, timer, control panel, float switch, dry running protection, float valve, and other necessary accessories.	No	1.00	
6	FOUL WATER DRAINAGE	1	, ,	1
i	EXCAVATION			
a	Supply and install 110mm diameter pipe (uPVC) for foulwater including fittings and standard holderbats fixing to wall or slab requiring plugging.	m	16.00	

b	Supply and install 50mm diameter pipe (uPVC) for foulwater including fittings and standard holderbats fixing to wall or slab requiring plugging.	m	12.00	
С	Supply and install 40mm diameter pipe (uPVC) for waste water including fittings and standard holderbats fixing to wall or slab requiring plugging	m	20.00	
d	Allow for elbows, bends connector traps etc to suit the above installation	Item	1.00	
e	Supply and install vent cowl of 110mm diameter	No	2.00	
SEWERAGE	Allow for gully trap, size 250 x 250mm	No	3.00	
b	Excavate trench not exceeding 0.6m deep and average 500mm width and lay sewerage pipes not exceeding 80mm diameter from sanitary fittings or gully traps to manholes.	m	10.00	
С	Excavate trench not exceeding 0.6m deep and average 500mm width and lay sewerage pipes not exceeding 110mm diameter from sanitary fittings or stack pipes to manholes.	m	18.00	
d	Excavate trench not exceeding 1.0m deep and average 500mm width and lay sewerage pipes not exceeding 110mm diameter from manhole to manholes including backfilling	m	42.00	
е	Allow for construction of foulwater manhole of internal dimensions 600 x600mm depth to invert level not exceeding 750mm comprising 200mm plain concrete grade "C" bend 230mm blockwall plastered internally, 100mm concrete cover slab reinforced with and including BRC mesh reinforcement 200mm average concrete benching plastered and including medium frame.	No	8.00	
f	Allow for construction of septic tank of internal dimensions 4500mm length, 1500mm width and 1600mm depth comprising 200mm plain concrete grade "C" bend 230mm blockwall plastered internally, 100mm concrete cover slab reinforced with and including BRC mesh reinforcement 200mm average concrete bending plastered and including medium frame.	No	1.00	
g	Allow for construction of soakpit of internal dimensions 3500mm diameter and 3000mm depth comprising 200mm plain concrete grade "C" 230mm blockwall plastered internally, 100mm concrete cover slab reinforced with and including BRC mesh reinforcement 200mm average concrete benching plastered and including medium frame.	No	1.00	
PORTABLE FIRE EXTINGUISHERS	Supply and install 9kg carbon dioxide portable fire extinguishers	No	2.00	
ELEMENT No. 14	FINISHING			
a)	INTERNAL FINISHINGS			
	1			

i)	Floor finish: (Tiles, slab or block finishings	s)		
a)	Porcelain Tiles			
В	Prepare and apply three coats of black bituminous paint to rendered plinth wall externally	m3	53.55	
A- Sundries	12mm Thick water proof plaster using water proof solution mixed with Cement and sand mortar to approved manufacturer ratio applied externally to plinth wall on concrete or blockwork base	m3	53.55	
ii)	Wall finish:			·
a)	Internal Plastering			
a	Porcelain tiles ex- Italy with cushion edges fixed to screed with approved adhesives and pointed with coloured grout i) 10mm Tiling to floors	m2	289.80	
b	10mm To Landings	m2	4.10	
С	10mm Skirting 100mm high with rounded edge and coved junction with paving	m2	194.25	
d	10mm Treads, 300mm wide with non-slip material on top	m	30.03	
е	10mm Risers 150mm wide with rounded nosing and coved junction with treads	m	30.03	
Plastering in two coats steel trowelled to smooth finish	f) 15mm To Walls	m2	234.15	
g	15mm To soffits of landing	m2	4.20	
h	15mm To strings	m2	1.79	
j	15mm To soffit of slab	m2	289.80	
k	15mm To sides and soffits of beams	m2	277.94	
1	15mm To sloping soffits of stairs	m2	9.45	
TILES, SLABS AND BLOCK FINISHINGS	Glazed ceramic wall tiles with cushion edges to Bs 1281 fixed to backings with adhesive and pointing with white cement 10mm Tiling to walls	m2	87.15	
n	Cut and fit around small pipes, bars and the like	Item	1.00	
Beds and Backings	Cement and sand (1:4) wood floated surface finish 30mm Backing to receive floor tiles	m2	302.90	
p	Ditto; 12mm Backing to receive wall tiles	m2	91.65	
b)	EXTERNAL FINISHINGS			·
i)	Floor finish: (Tiles, slab or block finishings	s).		
A	Rendering in two coats steel trowelled to a smooth finish 15mm To walls	M2	134.40	
ELEMENT No. 15	PAINTING AND DECORATING			
a)	INTERNAL WORK:			
A	Prepare and apply one thinned coat and two full coats of vinyl silk paint To plastered walls	m2	234.15	

В	To plastered soffits of landing	m2	4.20	
С	To plastered sides of strings	m2	1.79	
D	To plastered ceilings and To plastered soffits of slab	m2	289.80	
Е	To plastered sides and soffits of beams	m2	277.94	
F	To plastered sloping soffits of stairs	m2	9.45	
EXTERNAL WORK	Prepare and apply one thinned coat and two full coats of weather guard paint To rendered walls	m2	134.40	
	Part B: Changing R	oom		
BILL No 3	MEASURED WORKS			
ELEMENT No.1	SUBSTRUCTURE (ALL PROVISIONAL))		
1	Excavation and Earthworks;			
A	"Earthwork in excavation using manpower/machine in all kind of soil for foundation trenches of pit, raft etc. including the cost of dressing of sides, ramming of bottom as per drawing, specification & approval of engineer."	M3	48.00	
В	Extra over excavating in hard rock	m3	1.00	
2	Disposal of water:			
A	Allow for keeping excavations the site and excavations free of surface water (except spring or running water) by bailing, pumping or other means.	Lumpsum	1.00	
Disposal	Earth back filling well rammed and consolidated around the foundation	m3	39.00	
ii	Load, wheel and cart away surplus excavated material from site.	m3	2.00	
Imported Granular fill materials	Selected approved backilling well rammed and consolideted layers to make up levels under floors	m3	63.00	
ii	Sand filling worksto make up levels under floors	m2	157.00	
3	Planking and strutting.			
A	Allow for the provision and subsequent removal of planking and strutting to uphold and maintain all faces of excavations.	Lumpsum	1.00	
4	Hardcore			
A	150 mm thick well rammed and compacted bed under floors blinded with 25 mm thick murram or quarry dust.	M2	157.00	
5	Soil sterilization:			
A	Chemical anti-termite treatment, excuted complete by an approved specialist under a ten-year guarantee, to surfaces of hardcore.	M2	225.00	
В	Backfilling, one side of wall foundations and the like at the rate of 8 litres per cubic metres.	M	75.00	
6	Damp Proof Membrane			

A	Cabrodamp or equal and approved damp- proof membrane, laid over blinded hardcore(measured separately) with 300 side and end laps (measured net-allow for laps)	M2	167.00		
7	CONCRETE WORK:				
	Plain insitu concrete grade '15'				
A	100mm Concrete Bed.	M3	2.00		
	Plain insitu concrete grade '20'				
A	In-situ Concrete; Plain, Grade "20" including vibrating around reinforcement Concrete M20	M3	21.00		
	Reinforced insitu concrete grade '25'; vibr	ated; inclu	ding vibrating	g around rei	inforcements:
A	In-situ Concrete; Plain, Grade "25" including vibrating around reinforcement Concrete M25	M3	27.00		
8	REINFORCEMENTS:				
I	High tensile steel bar reinforcements with a bends, hooks, tying wire, ordinary spacers	_		to BS 4449:	1969: including
A	Various Sizes	t	7.00		
9	Formwork:				
	Vertical or battering surfaces				
В	To Beam	m2	131.00		
С	To Slab, Raft, Stairs, Rcc walls, Sill/lintel etc	m2	159.00		
Wax Based Concrete Curing Compound	Application of membrane forming wax based curing compound for RCC vertical structure (column, share walls etc.) to sprayed over the concrete surfaces to retard the loss of water during the concrete curing process	m2	39.00		
12	DAMP PROOFING	II.		<u> </u>	
A	DPC B.S 743 Type 5A; Hessian based; lapped at joints and angles; bedded in cement mortar (1:3) Horizontal 230 mm wide	M	30.00		
Insitu finishings;	cement and sand mortar (1:4); External render. To plinth 12mm thick	m2	20.00		
Painting;	external work; prepare and apply three coats of black bituminous paint on renders surfaces: Walls over 300 mm high	m2	20.00		
ELEMENT NO.4	WALLING.				
1	BLOCKWORK:				
I	Solid concrete blocks to BS 6073 Type 'A' o 7N/sq mm; in cement mortar:	dense aggr	egate, average	e compressiv	ve strength
В	230mm. Walls.	M2	65.00		
ELEMENT :METAL WORKS	Supplying, fabricating and fixing in position of metal related works by connecting plate, angle iron, MS plate, and making metal stair case, MS gate, gratings, grill etc. including necessary hole cutting, grinding,	kg	703.00		

	welding/bolting red oxide paint with all necessary fixtures as per drawing specification and instruction of engineer all complete.				
ELEMENT No.5	ROOFING		1		
6	FLAT ROOF TREATMENTS				
	BEDS or BACKINGS; MORTAR; cement to concrete base.	and sand ((1:3); screeded;	; to roofs;	level or to falls;
A- Flat roof screeding	"Providing, mixing, laying and compacting screeding on floor in true line and level including the cost of curing as per drawing, specification and instruction of engineer. 13.1.1 38 mm thick with (1:2:4 concrete) screeding"	M2	124.00		
B- Water Proofing	Providing & application of two or more coat of elastromeric waterproofing works by using fiber glass reinforcement meeting the standard ASTM D4404-01 for the shear wall, basement, toilet, bathroom, terrace etc. Including the cost of the cleaning the surface all complete elastromeric waterproofing work as per drawing, specification and instrucitons.	m2	124.00		
ELEMENT No.6	DOORS:				
3	HEAVY DUTY ALUMINIUM FRAMELE	ESS GLASS	S DOOR		
В	Supply, fabrication and fixing in position of Aluminium door, window and ventilations made of bronze anodised section including all necessary accessories such as rolers, weather brush, hook locks, slide lock and pull SS handle, tower bolt, dual locks, gaskets, floor springs, water drainages, silicon, glass of 6 mm thick for door & 5 mm th. for window & 16 gauge GI fly screens on all openable windows & 9mm th. laminated particle board for doors 0n toilet and balocny etc for following sections all complete as per drawing, specification and approval of engineer. Doors -Single/Double panel Swing/Sliding/Casement Section size (102*45*1.5mm) fitted with 5mm clear glass or 9mm thick laminated board or ACP board all complete.	m2	13.00		
В	providing and fixing Double glazed 2 or 3 panel Sliding Window of aluminum section in naturally anodized/powder coated colour. Section size (87*56*1.5mm) fitted with 5mm clear glass with fly mesh shutter all complete.	m2	13.00		
ELEMENT No.8	PLUMBING AND ENGINEERING INST.	ALLATIO	NS		
1	SANITARY APPLIANCES				
a	Supply, install, test and commission, Sanitary Appliance as per specifications and schedule of sanitary fitting, (ARROW BRAND) However units of other manufacturers approved equal will be	Set	3.00		

	accepted. "Supply and installation of Commode of approved make White glazed earthenware close coupled Europen Water Closet set with standard Bakelite seat cover, nylone connector pipe complete with testing and ready for operation. Sanitary ware: Hindware, Parryware, Kholer or equivalent CP fixtures: Hindware, Parryware, Kholer / Jaguar or equivalent SWR pipe: Aajaya/Marvel / Supreme or equivalent Water supply pipe and fitting: Aajaya / Raksya / Astral / Ashirbad or equivalent"			
b	"Supply and installation of Disb. Commode of approved make White glazed earthenware close coupled Europen Water Closet set with standard Bakelite seat cover, nylone connector pipe complete with testing and ready for operation. Sanitary ware: American Standard, Duravit, Grohe or equivalent CP fixtures: Hindware, Parryware, Kholer / Jaguar or equivalent SWR pipe: Aajaya/ Marvel / Supreme or equivalent Water supply pipe and fitting: Aajaya / Raksya / Astral / Ashirbad or equivalent"	Set	1.00	
С	Providing and fixing in position 580 mm size Orissa Pan Hind ware Special or Parry ware Special or equivalent Chinaware Flat Pan with 10 liters capacity white glazed flushing cistern including CP flushing bend, CP angle valve, CP connector, flushing valve, seat cover connection to water and soil lines all complete with testing and ready for operation as per drawings, specifications and instruction	Set	2.00	
d	"Supply and installation of 50.6cm X 46cm white glazed porcelain clay Disabal wash basin with grab bar central hole single lever Piller cock 15 mm nylon Connector with both ends couplings 32 mm CP bottle trap, pup up waste Coupling with testing and ready for operation. (Cold water) Sanitary ware: Duravit / Grohe / American Standard or equivalent. CP fixtures: Grohe / American Standard / Jaguar or equ. Water supply pipe and fitting: Aajay / Raksya / Astral / Ashirbad or equivalent."	Set	1.00	
e	"Supply and installation of 42.2cm X 60 cm white glazed porcelain clay Under Counter wash basin with central hole single lever Piller cock, 15 mm nylon Connector with both ends couplings, 32 mm CP bottle trap, pup up waste Coupling with testing and ready for operation. (Cold water) Sanitary ware: Hindware, Parryware, Kholer or equivalent. CP fixtures: Hindware, Parryware, Kholer / Jaguar or equ. Water supply pipe and fitting: Aajay / Raksya / Astral / Ashirbad or equivalent."	Set	5.00	
f	Supply and installation of shwer set with all	No	7.00	

	complete set ready for operation.				
g	Porcelain clay white glaze Large flat back urinal size 61x41x38cm with 32mm CP bottle trap all complete with testing and ready for operation.	Set	2.00		
h	80cm X 36.5cm X 14cm thick white glazed earthenware urinal partition all complete.	Set	2.00		
j	15mm C.P. water spray with 1.2m long flexible pipe.	No	4.00		
k	Chrome plated Toilet Paper Holder	No	4.00		
1	Chrome plated Sava Soap dish (heavy type)	No	9.00		
m	Chrome plated Sava Towel Rod 24"x½" model (FFAS6588-908500BF0)	No	9.00		
n	15mm diameter angle valve with wall flange.	No	17.00		
p	Mirror, special quality plate glass size 450 x 600 x 6mm thick with alkali resistant coating one side, fixing with domex screws to background requiring plugging	No	5.00		
q	Supply and installation of Bib cock	No	2.00		
S	PVC multiflorous trap /floor trap with cockroach trap	No	15.00		
t	Supply and installation of AISI 304 brushed stainless steel Hinz type grab bar 600 mm all complete set ready for operation.	Set	1.00		
u	Supply and installation of AISI 304 brushed stainless steel band type grab bar all complete set ready for operation.	Set	1.00		
2	COLD WATER INSTALLATIONS DISTI	RIBUTION	PIPES		
	IPS PIPE PN 20"Class C" painted with spein accordance with manufacture's instruction		including jo	ints in runn	ing length.Fixing
a	Supply, install, test and commission PPR pipe (DIZAYN GROUP) and tubing class "6" with PN10 to BS 4554 with screwed and socketed joints to BS 143 and 126 of approved manufacture. Pressure pipe work, installed, jointed and tested complete as per BS standards with pipe fittings, bends, accessories, supports, hangers using clamps with rubber inlay, threaded rods, galvanized steel channels, sleeves, pipe marking, expansion joints, including earthwork, backfill, concrete encasement, all as specified and shown on drawings, Ø 20mm Pipe	M	30.00		
b	∅25mm Pipe	m	17.00		
С	∅32mm Pipe	m	13.00		
d	∅40mm Pipe	m	15.00		
e	∅50mm Pipe	m	3.00		
f-	"Supply and installation of forged brass lever operator/gate valve of full flow with	m	1.00		

	forged brass ball (Machine and mirror smooth finish with hard chrome plated) and spindle with setting and gland of superior quality having minimum working pressure of 10 kg all complete. " Ø 32mm Pipe				
j	Ø40mm Pipe	m	2.00		
1	Supply and install 2,000 litres capacity ELEVATED water tanks (Simtanks), including fixing inlet supply pipe, overflow pipe, wash out pipe, ball valve box with standard top acess and connection to water supply pipe as per drawing.	No	1.00		
m	Supply and installation of 1 HP Electrical motor pump with base plate nuts, bolts etc Monoblock with all complete set ready for operation.	Set	2.00		
5	WASTE AND VENT PIPES:				
	UPVC pipes;Class 'B'; including fittings in	running le	ength.		
a	Supply and instal uPVC pipes of class 'B' to BS Standards and fittings in running length as follows uPVC pipe work installed, jointed and tested complete, to BS 8301, BS 4541, BS 5255, BS 4660 and BS 5481 as applicable including supports, pipe fittings, bends, Accessories, hangers, fixing at high level,insulation of the Exposed Pipes over the ceiling, Concrete encasement, Earthwork, backfilling, cleanouts, roding eyes, all as specified And shown on drawings Ø 50mm Pipe	m	15.00		
b	⊘75mm Pipe	m	34.00		
c	∅110mm Pipe	m	39.00		
6	FOUL WATER DRAINAGE				
ii	GULLY TRAPS				
a	Supply and installation of HDPE -Double wall Corrugated pipe (DWC) (SN8) with all necessary fitting including excavation for laying the pipe in the trench, 100mm thick sand bedding, testing of joints and backfilling of soil all complete as per drawings, specifications and acceptance of engineer-in-charge. Pipework Ø 110mm Pipe	m	20.00		
b	∅160mm Pipe	m	6.00		
С	∅200mm Pipe	m	15.00		
Soakaway Pit	Size 5000mm diameter x2800mm depth	No	1.00		
Manhole Chambers	Size (450x450x1000)mm	No	3.00		
ii	Size Man hole dia 600 mm ,Depth 2000 mm	No	2.00		
Rain water Chambers	Size (450x450 x1200)mm	No	2.00		
ELEMENT No. 14	FINISHING	•		-	
a)	INTERNAL FINISHINGS				

a)				
,	Porcelain Tiles			
A	Non-glazed porcelain tile fixing on floor and skirting of approved color, brand,pattern & thickness in proper line & level laid in required thickness base plaster of 1:4 cement sand mortar and green morter with 4mm joints filled with special tile grout as per drawing, specification and instruction all complete.	M2	34.00	
BEDS OR BACKINGS	Cement and sand screed (1:3) steel trowelled to a smooth floor finish laid on concrete bed,internally. 38mm thick screed to floor	m2	280.00	
ii	Providing, mixing, laying cement sand punning with 1:1 cement sand mortar on floors, wall in true line & level including curing as per drawing, specification and instructions of engineer all complete. Cement slarry Generally to floor surfaces	m2	192.00	
ii)	Wall finish:			
a)	Internal Plastering			
A	Plaster;12.5mm first coat of cement and sand (1:3);3mm second coat of cement and lime putty(1:5);steel trowelled to smooth: 15mm two coat work;to concrete or blockwork base;generally to walls, internally and externally.	M2	459.00	
В	20mm two coat work;to concrete or blockwork base;generally to walls, internally and externally	m2	299.00	
С	Glazed porcelain wall tiles, imported from Italy or other approved equal; with approved colour; glazed; to regular pattern; bedding and jointing in cement mortar (1:4); grouting joints with coloured cement Walls tiles to approved sizes	m2	83.00	
ELEMENT No. 15	PAINTING AND DECORATING			
a)	INTERNAL WORK:			
A	Painting, Internal work, three coats, silk acrylic emulsion paint, plaster surface Walls and Ceiling generally	m2	443.00	
b)	EXTERNAL WORK:			
i)	External Painting			
A	Painting, External work, three coats weather guard paint; cement render surfaces Walls and Ceiling generally	M2	315.00	
STEEL SURFACES PAINTING	Prepare and apply two or more coats of Synthetic Enamel Paint over timber/iron surface including one coat of primer to give an even and uniform shade as per drawing, specification and instrucitons. Gerally to grilles/steel surfaces Part A: General	m2	24.00	

SERIES 1000	GENERAL						
	General Requirements and Provisions						
12.02	Relocation of Services						
a	Arrange and pay for removal and/or alteration to services provided by agencies for electricity supply, water, sewarage, or telecommunication	PS	1.00	500000000	500,000,000.00		
b	Allow for Contractor's overheads and profits as a percentage of item (a) above	%					
Section 1300	Contractor's Establishment On Site and G	eneral Obl	igations				
13.01	Contractor's General Obligations						
a	Sureties	PS	1.00	100000000	100,000,000.00		
b	Allow for Contractor's overheads and profits as a percentage of item (c) above	%					
С	Insurance of Works	PS	1.00	7000000	70,000,000.00		
d	Allow for Contractor's overheads and profits as a percentage of item (d) above	%					
e	Insurance of Constructional Plant & Equipment	PS	1.00	50000000	50,000,000.00		
g	Allow for Contractor's overheads and profits as a percentage of item (e) above	%					
h	Third Party Insurance	PS	1.00	50000000	50,000,000.00		
j	Allow for Contractor's overheads and profits as a percentage of item (f) above	%					
13.02	Sign board		•				
a	Allow for erection of standard project sign board at approved locations	No.	5.00				
13.03	Road Safety Awareness Programme						
a	Instituting Road Safety improvement, Training and Awareness Programs throughout the Contract period	Month	15.00				
b	Allow Provisional sum for Road Safety Training	PS	1.00	40000000	40,000,000.00		
С	Allow for Contractor's overheads and profits as a percentage of subitem 13.03(b)	%					
Section 1400:	Engineer's Accommodation and Attendance	e Upon Er	ngineer and h	is Site Perso	nnel		
14.06	Four wheel drive double cabin pick-up for the Engineer and Employer:						
a	Provide vehicles for the Engineer, (Four Wheel Drive Double Cabin Pick - up as per Special Specification SS1407.01 and SS1412.01) approved by the Engineer (2 Nos)	PS	1.00	300000000	300,000,000.00		
b	Allow for Contractor's overheads and profits as a percentage of subitem 14.06	%					
Testing Of Materials And Workmanship	Special tests requested by the Engineer/Project Manager: Special Tests on Selected Construction Materials and items to be carried out by an independent laboratory chosen by the Engineer	PS	1.00	20000000	20,000,000.00		

ii	Allow for Contractor's overheads and profits as a percentage of item (m) above	%					
14.07	Survey Equipment for the Enginer			•			
a	Provide specified survey equipment for the Engineer	PS	1.00	70000000	70,000,000.00		
b	Allow for Contractor's overheads and profits as a percentage of subitem 14.07	%					
С	Maintain specified survey equipment for the Engineer (Ownership of survey equipment to revert to the Employer)	Month	24.00				
Section 1700	Environmental Protection and Waste Disposal Environmental Protection and Waste Disposal						
17.14	Environmental Protection and Waste Disp	osal					
i	Monthly Rates to cover costs of compliance with all Environmental protection and Waste disposal measures to be carried out in accordance with approved ESIA/ESMP by Environmental Authority as outlined in Volume 2C of the Bidding Documents and for compliance with the general requirements of Clause 1700 of the Standard Specification		15.00				
ii	Monthly rate to cover costs for compliance with provisional Health and Safety Management Plan (HSMP)	Month	15.00				
Section 1800:	STD and HIV/AIDS alleviation measures						
18.01	STD and HIV/AIDS Provisional						
(a)	Instituting; COVID-19, HIV & AIDS, STIs, STDs and Child Abuse, Sexual Harassment Prevention and Awareness Programs	PS	15.00	3000000	45,000,000.00		
(b)i	Allow Provisional sum for HIV/AIDS Training	PS	1.00	25000000	25,000,000.00		
(b) ii	Allow for Contractor's overheads and profits as a percentage of item (L) above	%					
	PART E: OFFICE BUILDING- ICT AN	ND PA INST	FALLATION	1			
BILL No 3	MEASURED WORKS						
ELEMENT No. 13	ICT INSTALLATION						
a)	Supply, install, test and commision the following: to the satisfaction of engineers						
i)	EQUIPMENT						
a	CABINET 22U SERVER RACK	pcs	1.00				
b	ROUTER	pcs	1.00				
С	NETWORK SWITCH 48 PORTS	pcs	2.00				
d	WIRELESS ACCESS POINT	pcs	4.00				
e	PATCH PANEL 48 PORTS	pcs	2.00				
f	CABLE MANAGER	pcs	2.00				
g	PATCH CODE 1M	pcs	96.00				
h	DROP CABLE 3M	pcs	96.00				
j	POWER DISTRIBUTION UNIT (PDU)	pcs	2.00				
k	UTP CABLE CAT6	Roll	6.00				
N.	OH CABLE CATO	KUII	0.00				

		pes			
m	FACE PLATE DOULBLE	pcs	46.00		
n	MODULES KEYSTONE CAT6	pcs	96.00		
PART C: MARKET - Plumbing And Mechanical Installations					
BILL No 3	MEASURED WORKS				
ELEMENT No.8	PLUMBING AND ENGINEERING INSTALLATIONS				
1	SANITARY APPLIANCES				
a	Supply, install, test and commission, Sanitary Appliance as per specifications and schedule of sanitary fitting, (ARROW BRAND) However units of other manufacturers approved equal will be accepted. "Supply and installation of Commode of approved make White glazed earthenware close coupled Europen Water Closet set with standard Bakelite seat cover, nylone connector pipe complete with testing and ready for operation. Sanitary ware: Hindware,Parryware,Kholer or equivalent CP fixtures: Hindware,Parryware,Kholer / Jaguar or equivalent SWR pipe:Aajaya/ Marvel / Supreme or equivalent Water supply pipe and fitting: Aajaya / Raksya /	Set	11.00		
b	Astral / Ashirbad or equivalent" "Supply and installation of Disb. Commode of approved make White glazed earthenware close coupled Europen Water Closet set with standard Bakelite seat cover, nylone connector pipe complete with testing and ready for operation. Sanitary ware: American Standard, Duravit, Grohe or equivalent CP fixtures: Hindware,Parryware,Kholer / Jaguar or equivalent SWR pipe:Aajaya/ Marvel / Supreme or equivalent Water supply pipe and fitting: Aajaya / Raksya / Astral / Ashirbad or equivalent"	Set	2.00		
С	Providing and fixing in position 580 mm size Orissa Pan Hind ware Special or Parry ware Special or equivalent Chinaware Flat Pan with 10 liters capacity white glazed flushing cistern including CP flushing bend, CP angle valve, CP connector, flushing valve, seat cover connection to water and soil lines all complete with testing and ready for operation as per drawings, specifications and instruction	Set	8.00		
d	Supply and installation of 37" long and 8" deep Stainless steel Single bowl kitchen sink with drain board 15 mm nylon Connector with both ends couplings, 32 mm CP bottle trap, waste Coupling, Swivel Cock with testing and ready for operation.	Set	24.00		
e	" Supply and installation of 42.2cm X 60 cm white glazed porcelain clay Under Counter wash basin with central hole single lever Piller cock, 15 mm nylon Connector with	Set	18.00		

2.00

pcs

EXTENSION CABLE

	both ends couplings, 32 mm CP bottle trap, pup up waste Coupling with testing and ready for operation. (Cold water) Sanitary ware: Hindware,Parryware,Kholer or equivalent. CP fixtures: Hindware,Parryware,Kholer / Jaguar or equ. Water supply pipe and fitting: Aajay / Raksya / Astral / Ashirbad or equivalent. "			
f	Supply and installation of 42.2cm X 60 cm white glazed porcelain Padestal Basin single lever Piller cock, 15 mm nylon Connector with both ends couplings, 32 mm CP bottle trap, pup up waste Coupling with testing and ready for operation. (Cold water) Sanitary ware: Duravit / Grohe / American Standard or equivalent	Set	1.00	
g	"Supply and installation of 50.6cm X 46cm white glazed porcelain clay Disabal wash basin with grab bar central hole single lever Piller cock 15 mm nylon Connector with both ends couplings 32 mm CP bottle trap, pup up waste Coupling with testing and ready for operation. (Cold water) Sanitary ware: Duravit / Grohe / American Standard or equivalent. CP fixtures: Grohe / American Standard / Jaguar or equ. Water supply pipe and fitting: Aajay / Raksya / Astral / Ashirbad or equivalent."	Set	2.00	
h	Porcelain clay white glaze Large flat back urinal size 61x41x38cm with 32mm CP bottle trap all complete with testing and ready for operation.	Set	10.00	
j	80cm X 36.5cm X 14cm thick white glazed earthenware urinal partition all complete.	Set	8.00	
k	15mm C.P. water spray with 1.2m long flexible pipe.	No	13.00	
1	Chrome plated Toilet Paper Holder	No	13.00	
m	Chrome plated Sava Soap dish (heavy type)	No	11.00	
n	Chrome plated Sava Towel Rod 24"x½" model (FFAS6588-908500BF0)	No	7.00	
p	15mm diameter angle valve with wall flange.	No	77.00	
q	Mirror, special quality plate glass size 450 x 600 x 6mm thick with alkali resistant coating one side, fixing with domex screws to background requiring plugging	No	21.00	
r	Supply and installation of Bib cock	No	22.00	
S	PVC multiflorous trap /floor trap with cockroach trap	No	55.00	
t	Supply and installation of AISI 304 brushed stainless steel Hinz type grab bar 600 mm all complete set ready for operation.	Set	2.00	
u	Supply and installation of AISI 304 brushed stainless steel band type grab bar all complete set ready for operation.	Set	2.00	

2	COLD WATER INSTALLATIONS DISTRIBUTION PIPES					
	IPS PIPE PN 20"Class C" painted with special paint; including joints in running length. Fixing in accordance with manufacture's instructions					
A - COLD/HOT WATER INSTALLATION	Supply, install, test and commission PPR pipe (DIZAYN GROUP) and tubing class "6" with PN10 to BS 4554 with screwed and socketed joints to BS 143 and 126 of approved manufacture. Pressure pipe work, installed, jointed and tested complete as per BS standards with pipe fittings, bends, accessories, supports, hangers using clamps with rubber inlay, threaded rods, galvanized steel channels, sleeves, pipe marking, expansion joints, including earthwork, backfill, concrete encasement, all as specified and shown on drawings, (i) 20mm Pipe	m	104.00			
ii	Ditto; ∅25mm Pipe	m	133.00			
iii	Ditto; Ø32mm Pipe	m	73.00			
iv	Ditto; Ø40mm Pipe	m	77.00			
v	Ditto; Ø50mm Pipe	m	48.00			
B - Pipe installations	"Supply and installation of forged brass lever operator/gate valve of full flow with forged brass ball (Machine and mirror smooth finish with hard chrome plated) and spindle with setting and gland of superior quality having minimum working pressure of 10 kg all complete. " Ø 20mm Pipe	m	1.00			
ii	Ditto; ∅25mm Pipe	m	3.00			
iii	Ditto; ∅32mm Pipe	m	2.00			
iv	Ditto; Ø40mm Pipe	m	9.00			
v	Ditto; Ø 50mm Pipe	m	1.00			
C - Equipments	Supply and install 2,000 litres capacity ELEVATED water tanks (Simtanks), including fixing inlet supply pipe, overflow pipe, wash out pipe, ball valve box with standard top acess and connection to water supply pipe as per drawing.	No	4.00			
ii	Supply and installation of 0.5 HP Electrical motor pump with base plate nuts, bolts etc Monoblock with all complete set ready for operation.	Set	2.00			
iii	Supply and installation of Drinking water fountain with all complete set ready for operation.	Set	4.00			
5	WASTE AND VENT PIPES:					
	UPVC pipes; Class 'B'; including fittings in	running	g length.			
a	Supply and instal uPVC pipes of class 'B' to BS Standards and fittings in running length as follows uPVC pipe work installed, jointed and tested complete, to BS 8301, BS 4541, BS 5255, BS 4660 and BS 5481 as	m	98.00			

		T			
	applicable including supports, pipe fittings, bends, Accessories, hangers, fixing at high level,insulation of the Exposed Pipes over the ceiling,Concrete encasement, Earthwork, backfilling,cleanouts,roding eyes, all as specified And shown on drawings Ø 50mm Pipe				
b	Ditto; Ø75mm Pipe	m	200.00		
С	Ditto; Ø110mm Pipe	m	234.00		
d	Ditto; Ø 160mm Pipe	m	154.00		
6	FOUL WATER DRAINAGE				
i	EXCAVATION				
Pipework	Supply and installation of HDPE -Double wall Corrugated pipe (DWC) (SN8) with all necessary fitting including excavation for laying the pipe in the trench, 100mm thick sand bedding, testing of joints and backfilling of soil all complete as per drawings, specifications and acceptance of engineer-in-charge. Pipework (i) Ø 160mm Pipe	m	68.00		
ii	Ditto; ∅200mm Pipe	m	60.00		
iv	SEPTIC TANK				
A - Septic Tank	Construction of Septic tank/ Soakaway pit/ Manholes/ Rainwater Chamber of different sizes of 100 mm thick PCC (1:2:4) in foundation above gravel soling, 230 mm thick block wall, 120mm thick RCC slab for cover(M20), 12.5mm thick cement plaster (1:3) all inside the wall and benching top and bottom of the slab including neat cement finish with SMC/FRP Man hole Frame 570mm, cover 475 mm square, 5 tons Capacity frame 45mm th. Cover 28 mm th. and all necessary earth work in excavation in all kinds of soil as per drawing Septic Tank Size (14600x3400x1150+450)mm	No	1.00		
ii	Ditto; Size (12400x3100x1150+450)mm	No	1.00		
B - Soakaway pit	Size 5000mm diameter x2800mm depth	No	2.00		
C - Manhole Chambers	i) Size (450x450x1000)mm	No	14.00		
ii	Ditto; Size (600x600x1000)mm	No	13.00		
D - Rain water Chambers	Size (450x450 x1200)mm	No	8.00		
E - PRIME COST SUMS	Prime Cost Sums for work to be excuted by Statutory or Regulatory Authority Domestic water Connection Provide for water connection to water distribution pipe by Government Water Supply Agency including meter Chamber and installations as per Suprevising Engineers Instructions.	PS	1.00	20000000	20,000,000.00
F - PROVISIONAL SUMS	Provisional Sums for work to be excuted by Nominated sub-contractors Public Sewer Connection Allow for Main sewer construction and connection to nearest	PS	1.00	10000000	10,000,000.00

	existing Public sewer, including testing and commissioning to Client.				
ii - Public Storm Water Connection	Public Storm Water Connection Allow for Storm Water construction and connection to nearest existing Public sewer, including testing and commissioning to Client.	PS	1.00	10000000	10,000,000.00
	Part A: Prelimina	ry			
BILL NO. 1	PRELIMINARIES AND GENERAL MAT	TERS			
PART C	PRELIMINARY ITEMS AND GENERAL	MATTER	S		
II	EQUIPMENT, PLANTS, TOOLS AND VI	EHICLES			
a	The Contractor shall be responsible for the provision of all plant, tools, and vehicles and workmen required for the Works except in so far as may be stated otherwise herein or except for such items specifically and only required for the use of and provided by Client appointed agents as described herein.	lump sum	1.00		
III	SAFETY, HEALTH AND WELFARE OF	THE WOR	RK PEOPLE		
a	The Contractor shall be responsible for and shall ensure the safety and welfare of his work people, and those of his Subcontractors, Client appointed agents, Nominated Suppliers and persons employed directly by the Employer. Allow for securing OSHA certificate, providing and maintaining on the site adequate medical facilities and approved first aid equipment kept fully replenished and in an accessible position. The contractor shall comply and observe all neccesary measures against Covid-19 as directed by Government Authorities.	lump sum	1.00		
b - Labour and fair wages	The Contractor shall provide all labour and shall include for all costs arising from the current Government regulations regarding annual leave and passages, medical facilities, public holidays, overtime, training levy, income tax, housing, travelling allowances, wages and salaries, and any other statutory requirement current at the date of tender. The Contractor shall pay rates of wages and observe hours and conditions of labour not less favourable than the minimum rates of remuneration and minimum conditions of employment applicable in the district in which the work is carried out as laid down by the Regulations of Wages and Conditions of Employment Act, Building and Construction Industry Wages Council. The relevant notice must be kept posted upon the site where it can be conveniently read by the employees concerned.		1.00		
IV	NOTICES AND FEES TO LOCAL AUTH	ORITIES	AND PUBLI	C UNDERT	AKINGS
a	The Contractor shall give all notices in accordance with the Conditions of Contract. The Contractor shall pay all fees and charges	lump sum	1.00		

V	required in the Conditions of Contract, regulatory authorities and any Local Authority where the Works are being executed. The amount of all such fees and charge shall be deemed to be included in the Contract Sum. Those in respect of the following items are included elsewhere in this Document if applicable to the Works. Hoardings Water for the work or Statutory Undertakings. SITE LEVELS AND SETTING OUT THE	WORKS		
			1.00	
a	The Contractor shall set out the Works in accordance with the dimensions and levels shown on the Drawings and shall be responsible for the correctness of all dimensions and levels so set out by him and will be required to amend all errors arising from inaccurate setting out at his own cost and expense. In the event of any error or discrepancy in the dimensions or levels marked on the Drawings being discovered such errors or discrepancies must be reported by the Contractor to the Project manager for his immediate attention. No work shall be commenced by the Contractor until he has received written instructions from the Project manager to adjust such discrepancies which may be proved. Upon receipt of such instructions the Contractor shall there upon be responsible for the accurate setting out of the works, giving effect to the adjustments necessary to comply with such instructions, and no claim for extra expense based on any discrepancy or error in the dimensions or levels shown on the Drawings may be made thereafter.	lump sum	1.00	
VI	CONTRACTOR'S SUPERVISION	1		
a	The Contractor shall provide full and adequate supervision during the progress of the works and shall keep a competent and authorized Agent or General foreman, approved by the Project manager (which approval may be withdrawn at any time) constantly on the works. Such authorized Agent or General Foreman shall give his whole time to the supervision of the works and must be able to read and speak English, to receive and act upon (on behalf of the Contractor) all instructions, directions, or orders issued by the Project manager or his representative. No work shall be carried out at night or on gazetted holidays unless authorized by the Project manager in writing.	lump sum	1.00	
b - Police regulations	The Contractor shall at all times observe any police regulations including those regarding the loading or unloading or any waiting by vehicles on the public highway and the Contract Sum shall be deed to include for strictly compliance therewith.	Lump	1.00	

c - SUFFICIENCY OF TENDER	The Contractor shall be deemed to have satisfied himself before tendering as to the correctness and sufficiency of his tender for the works and of the rates and stated in the priced Bills of Quantities. Rates and prices quoted shall cover all his prices obligations under the contract and all matters and things necessary for the proper completion and maintenance of the works.	lump sum	1.00	
d - Pricing and Correction of Bills of Quantities, etc.	Pricing and Correction of Bills of Quantities, etc. costs relating to items which are not priced will be deemed to have been included elsewhere in these Bills of Quantities	lump sum	1.00	
e - Details to be private and Confidential	The Drawings, Bills of quantities and Contract Documents applicable to this contract are restricted by copyright. The Contractor shall treat the details of this Contract as private and confidential for his own information only and shall not publish or disclose the details of the Contract in any trade or technical paper or elsewhere (except as necessary for the purpose hereof) without the previous consent in writing of the Employer.	lumpsum	1.00	
f - Copyright	The copyright of these Bills of Quantities is vested in the Employer and they may not be reproduced in whole or in part without the Employer's written permission	lump sum	1.00	
g- Prime cost (P.C.) items	The words "Prime Cost" (or the initials ("P.C.") wherever appearing in these Bills of Quantities, shall mean net cost exclusive of any trade, cash or other discount whatsoever but inclusive of the cost of packing, carriage and delivery. Such cost shall be the sums due to Agents approved by the Client or Supplier after adjustment where applicable in respect of measurements or rates. Any increases or decreases in these Prime Cost sums resulting from the adjustments and properly paid by the Contractor, shall be added to or deducted from the Contract Sum in the final account. In substantiation the Contractor will be required to produce to the Project manager all quotations, invoices and receipted accounts as shall be necessary to show the details of the sums actually paid. Any sum added by the Contractor in these Bills of Quantities in respect of profit upon any Prime Cost sum will be deducted at the final settlement of accounts and a sum will be added, the amount of which will bear the same proportion to the sum added as the net amount properly expended bears to the original P.C. Sum	lump sum	1.00	
h - Particulars to be supplied when inviting quotation under P.C. Sums	When inviting quotations for the supply of goods or the execution of work described under P.C. Sums, full particulars as contained herein (except the sums provided), and shown on the drawings in respect of the goods or work in question shall in all cases	Lump	1.00	

	be supplied by the contractor to the persons, firms or companies quoting. All such invitations shall contain a stipulation that the quotations must state a guaranteed time for delivery or fixing, as the case may be, from the date when the particulars are supplied, in the case of materials to be delivered on the site in bulk, the person, firm or company quoting musts guarantee the delivery of the quantity required, (uniform with the approved samples), by and at the time required to suit the progress of the building operations. The Contractor shall, with such invitations, supply full details of the times at which such delivery and/or fixing will be required in order that such guaranteed times may be stated.			
j - Maintenance of public and private roads and services	The Contractor shall be responsible for all damage to roads, (whether public or private), crossovers, services and the like arising out of, or in the course of, or by reason of the execution of the works and shall be responsible for observing any by- laws or other regulation imposed by a competent authority regarding the keeping of such roads free from mud, filth, etc, arising as aforesaid.	lump sum	1.00	
k - Pricing & Prebid Site Visit	Contractor shall have to visit the site before pricing bidding BoQ for submission. The site shall assist in familirazation with the site as well as pricing. Any loss due to ernerously pricing of an item for not visiting the shall be borne by contractor.	Lump	1.00	
IX	TRESPASS AND NUISANCE			
a	All reasonable means shall be used to avoid inconveniencing adjoining owners and occupiers. No workmen or plant employed on the works shall be allowed to trespass upon adjoining properties. If the execution of the works requires that workmen or plant must enter upon adjoining property, the necessary permission shall be first obtained by the Contractor who shall see that these instructions are carried out. The Contractor shall indemnify the Employer against any claim or action for damages on account of any trespass or other misconduct of the Contractor's employees. The Contractor shall not obstruct any public way or otherwise do or suffer to be done anything which may amount to a nuisance or annoyance, and shall not interfere with any right of way or right to adjoining property, and any notice received by him or left upon the site requiring the discontinuance or suspension of any part of the works shall at once be forwarded by him to the Project manager or, if given verbally, shall at once be communicated by him to the Project manager in writing, and the Contractor shall keep the Employer indemnified against any	lump sum	1.00	

	claim or loss consequent upon any act, neglect or omission of the Contractor, his agents, servants or workmen in this respect.				
XI	SITE OFFICE ACCOMMODATION ANI	TEMPOR	RARY STRU	CTURES	
a - Temporary buildings for use by the Contractor	The contractor shall, at his own cost, supply and erect all temporary buildings, sheds, mess rooms and stores with floors at least 150mm above ground level. No office, stores or other temporary buildings shall be erected on the site without first obtaining the consent of the Project Manager/Project manager as to the type of temporary building to be supplied and the position in which they are to be erected.	lump sum	1.00		
b - Temporary latrines	Temporary latrines shall be provided, maintained and removed on completion by the Contractor to the satisfaction of the Project manager and Local Authorities.	lump sum	1.00		
c - Temporary hoarding	The works shall be enclosed by the Contractor with a fence not less than 2.50m high neat and uniform in appearance to the approval of the Project manager. The fence shall be a sufficient obstacle to prevent the ingress of unauthorized persons or children and shall be complete with all necessary padlocked entrance gates, fans and screens as may be requisite to ensure the safety of the public or adjoining owners and of the works. Any commercial paint on the hoarding shall be done at the approval of the Employer. The Contractor shall maintain the fence, gates, and screens, obtain all necessary licenses and pay all fees in connection therewith, the amounts of which shall be deemed to be included in the Contract Sum. The Contractor shall allow for moving or adapting the fencing as and when required during the progress of the works and shall dismantle and remove at completion of the work, but not until all danger to the public has passed and shall make good all work disturbed.	lump sum	1.00		
d - General scaffolding	Provide all scaffolding, (tubular steel or timber), that may be required for the works.	lumpsum	1.00		
e - Water for the work	The contractor shall at his own expense use whatever means at his disposal, provide on the site plentiful, suitable and clean water for use of the works. The Contract Sum shall be deemed to include for all costs and charges of whole water to be used in the works.	lump sum	1.00		
f - Temporary lighting and power for the works	The Contractor shall provide all artificial lighting, electric power and the energy required for the execution of the work. The provision of light and, where appropriate, power for Agents appointed by the Client and Local Authorities is included in the items of general and special attendance in Provisional and Prime Cost Sums. The	Lump	1.00		

	Contract sum shall be deemed to include for all fees and charges for all temporary services and clearing away on completion, and for the cost of all electricity consumed for the works.			
g - SERVICES INSTALLATIONS	The contractor with the domestic subcontractors shall allow sum to cover for the following in relation to all service works to be installed in building covering the whole scope of work; Prepare shop/working drawings- 3Nos hard copies-A3 size paper (soft and hard). Allow for labelling for service fittings/equipments. Allow for test results for fittings/equipments. Allow for service and maintenance after every three months during defect liability period of one year. Allow for training Allow for warranty	lump sum	1.00	
XVI	SAMPLES			
a	Samples of proposed materials and workmanship shall, if required by the Project manager, be submitted for approval, and those samples will be left on site by the Project manager who shall have power to reject all such materials and condemn such workmanship that does not correspond with the approved sample. The following samples (and others as directed by the Project manager) shall be provided; tiles, doors, sanitary fittings, electrical fittings, painting, and glass panels.	lump sum	1.00	
XVII	TESTING, QUALITY CONTROL AND A	SSURANC	E	
a	The Project manager may, whenever he considers it desirable, test any materials before they leave the maker's premises as well as after delivery on the site, and the Project manager shall be at liberty to reject any materials after delivery should he consider them unsatisfactory, notwithstanding the preliminary test and approval of the materials at the maker's premises. The costs of these tests are to be borne by the Contractor. When directed by the Project manager, samples of materials (the samples being taken by approved sampling methods) are to be supplied by the Contractor for laboratory tests and shall be delivered by the Contractor at his own cost to the Project manager office or as otherwise directed. The Contractor shall, whenever so instructed by the Structural Engineer, prepare all equipment for pile testing as specified in the measured works section. The Contractor shall keep photographs of instruments readings, ensure safety of performers and observers of pile testing. The Contractor shall, whenever so instructed by the Project manager, cut out sections of work executed or samples of materials incorporated therein and shall deliver them where directed for the purpose of testing. All	lump sum	1.00	

	work disturbed shall be made good forthwith by the Contractor. All costs incurred in cutting out, making good and delivering as aforesaid, shall be borne by the Contractor unless the result of the test shows that the materials etc, are in accordance with this Contract. The contractor shall and as Project manager may instruct during execution, provide samples for all kind of testing including physical destructive Testing Contactor shall provide at least a 10 year guarantee from a supplier of any material whenever requested by client with PM Approval; Such as Water proofing material, Anti-termite materials, Glass Works, Painting, Curtain Walls, Aluminium material, Granite/Marble, Mashrabya Screens,Porcelain tiles, Clading material, acoustic material, signages, ceramic tiles, vinyl Tiles, Carpets, Elevators, Lights, Cables, ceilling tiles, Sanitary wares, Furnitures, Ironmongeries, Pumps, Roofing sheet, Pipes, ventilation devices. The contractor shall make sure that all materials are tested at authorized Testing in laboratories with the consent of Consultants.			
XVIII	WATCHING AND SECURITY OF THE S			
a	The Contractor shall provide all watching and security and everything else necessary by day and night for the due protection and Security of the Works and the public and other persons. He shall provide all barriers, notices, watchmen to prevent access of unauthorized persons into the site. The Contractor will be liable for all consequences of theft from the site of his own or Subcontractors or Suppliers materials or equipment. Any such theft will not relieve the Contractor of his liability for completion the Works on time.	lump sum	1.00	
XIX	PROTECTION OF WORKS			
a - Protection of works	The Contractor shall allow for and provide and/or maintain during the execution of the Works all shoring, strutting, needling and other supports and shall take all other precautions and adopt such expedients as may be necessary to preserve the stability of all buildings, structures, fences, walls, land and property, roads and footpaths, sewers, drains, gullies and other services (including those of adjoining owners) that may in any way be affected by the work to be executed under the Contract immediately he has taken possession of the Site and until completion of the Works. The Contractor shall hold the Employer completely indemnified against all or any claim for damage or losses accruing from any settlement resulting from such shoring and strutting or lack thereof and the striking and removal of same. Any damage and/or settlement that may be	lump sum	1.00	

		T	ı	1
	caused arising out of or directly or indirectly consequent upon the aforesaid protective measures or the lack thereof or the carrying out of the Works is to be made good by the Contractor at his own expense to the satisfaction of the Project manager and all other parties concerned. The Contractor shall cover up and protect all finished work liable to damage including provision of temporary roofs, gutters, drains, etc., until the completion of the Works. The entire responsibility in respect of all matters mentioned or referred to in this clause shall rest with the Contractor not withstanding any approval given by the Project manager to, or concurrence in, the action taken or proposed to be taken by the Contractor, in pursuance of his obligations.			
b - Disposal of water for all sections of the works	Disposal of water for all sections of the works Allow for keeping the site and buildings free from water arising from whatsoever cause. The Contractor shall notify the Project manager as soon as water percolation or water-logging becomes apparent and he shall obtain the written permission of the Project manager before carrying out any continuous pumping or other method of removal of water which may lower the water level on adjoining sites. The Contractor shall ensure that no nuisance is caused by the outfall of pumped water and shall obtain the necessary permission before connecting temporary drainage to existing drains and/or sewers. Any fees and charges in connection with such work shall be deemed to be included in the Contract Sum.	Lump sum	1.00	
c - Site levels	Before commencing work the Contractor must arrange for and agree with the Project manager the existing site levels and similarly establish and agree a bench mark. The levels and bench mark thus agreed will then be used for the duration of works for all purposes.	lump sum	1.00	
d - Overtime	The Contractor shall allow in his tender for any extra costs for overtime working he considers will be necessary in order to complete the work by the contract Date for Completion.	Lump	1.00	
e - Housing labour on the site	No labour, with the exception of watchmen, may be housed on the site and the Contractor must allow for all costs in moving labour to and from the site at such times and by routes approved by the Police and Local Authorities.	Lumpsum	1.00	
f - Area to be occupied by the Contractor	The area of the site which may be occupied by the Contractor for use as storage and for the purpose of erecting workshops, etc., shall be agreed between the Project manager and the Contractor.	Lump sum	1.00	
g - Protection of persons	Protection of persons and property The	lump sum	1.00	

and property	Contractor shall provide for the efficient of the public, the Employer's servants and property and all other persons occupying or using the premises, also of adjoining or neighboring property during the progress of the works included in or required to be done on connection with the Contract. This shall include provision of scaffolding and protective netting around and to the full height of the building, maintain the same until completion of the Works. The Contractor shall take all precaution to eliminate as far as possible the danger to the public and other persons arising from the entry and exit of vehicles to and from the site.				
XX	PROGRESS CHART, PROGRESS REPO	RTS AND	PROGRESS	PHOTOGI	RAPHS
a	Immediately after signing the Contract the Contractor is to prepare a time and progress chart showing the time and order in which he proposes to carry out the works within the total construction time stated in the Contract. The chart shall show in detail the construction time and order in which each section of the work is to be carried out and be subdivided into trades or tasks. Where the Contract is made up of individual buildings a separate chart shall be provided for each. Upon the letting of Subcontracts the Contractor is to incorporate similar times and details of each separate Subcontractor's work (which information is to be provided by the Subcontractor) and the chart shall be so designed to accommodate this information. At the end of each week the Contractor is to mark on the chart, in a different colour, the actual time taken to complete the respective stages and sections of the work. The Contractor shall also show upon the chart the anticipated weekly labour strength required upon the site (divided into labourers and craftsmen) and shall similarly mark up the actual numbers employed. Copies of the completed chart are to be supplied to the Project manager Two days before each of the scheduled site meeting the Contractor shall submit a progress report in triplicate to the Project Manager indicating the periodic progress and giving details of any delays caused by inclement weather or other reasons beyond his control. The report must include information on labour employed, and the progress of all trades, including Agents appointed by the Client. Also the Contractor shall submit three copies of progress photographs clearly indicating the date and time of the activity shown on the photograph.	lump sum	1.00		
b - Checking schedules, drawings	Checking schedules, drawings, etc The Contractor shall be responsible for checking all schedules and drawings supplied by the	Lump sum	1.00		

					T
	Project manager and all shop drawings approved by the Project manager. In the event of any discrepancy being found between such schedules and drawings or if the Contractor considers that additional detail drawings are required, then in either case the Contractor shall report such discrepancy to the Project manager for instruction or apply in writing for such detail at least 28 days before the works concerned are to be executed. The Contractor shall ascertain from the drawings or otherwise any holes, recesses, plugs, etc, which may be required in time to form these as the works proceed. No extra payment will be allowed for cutting or forming such holes, recesses, or plugging, Subsequently. The Contractor's attention is drawn to the requirements for the submission of samples, shop drawings, certificates and guarantees contained in previous or subsequent items of this Document.				
XXI	REMOVING RUBBISH, WASTES, PLAN	TS AND C	LEANING (OF THE BU	ILDINGS
a - Removal of plant, rubbish, etc.	The Contractor shall, upon completion of the Works remove and clear away all temporary buildings, plant, rubbish and unused materials, and shall leave the whole of the Site of the Works in a clean and tidy state to the Satisfaction of the Project manager. He shall also remove all rubbish and dirt from the Site at weekly intervals or as directed by the Project manager.	lump sum	1.00		
b - Final cleaning of building and site	Before handing over any building the Contractor shall properly clean all floors and finished surfaces, clean glass inside and outside and leave all sanitary and other appliances in full working order. He shall also cut and weed all grassed areas, clean down external steps, paths and roads and leave the whole in perfect condition ready for occupation.	lump sum	1.00		
c - As Built Drawings	The contractor shall produce and submit to the Employer 3 copies of "As Built Drawings" (1 original and 2 photocopies) in A3 paper size and in PDF format (Soft copy Drawings saved in flash drive) of all building works and operational & maintenance manuals- 3Nos hard copies- A4 size paper (softcopy and hardcopy) PART C: MARKET - Electrics	lump sum	1.00		
BILL N. 3		a mstallaŭi	UIIS		
BILL No 3 ELEMENT No.9	MEASURED WORKS ELECTRICAL INSTALLATIONS				
i	Supply and install the following:				
a)	DISTRIBUTION SYSTEM				
A - Main LT Panel	"LT Panels suitable for 415 V, 3 phase, 4 wire, 50 Hz power distribution system. The PCC panel shall be fabricated using CRCA	Set	1.00		

	sheet steel of 14/16 SWG thickness, with a durable powder-coated finish to ensure corrosion resistance and longevity. The design will include precise cut-outs for instruments and switches, ensuring easy installation and accessibility. Adequate provision for earthing will be made, with the inclusion of suitable lugs and terminals to ensure safety and compliance. All design and components will adhere to IEC 61439 standards for low-voltage switchgear, ensuring reliability and performance. Additionally, the component ratings and quantities will be customized based on the specific power requirements of the site to meet project demands effectively. " Main LT Panel "Main LT Panel with Followings: Incomer 2 Nos. 1250 A 4 Pole ACB, 65 kA (EDO Type) 1 Set of 1500 A TPN CU BUSBAR 1 no of Earth Cu. Bus bars Overload, Earth fault relay 1 no of three pole surge arrestor Multifunction Meter (LCD display), 3Ph, Parameters: V, A, F, PF, kW, kVA, kVAR, kWh, kVAh, kVARh, Runhours, On hours, Phase angle, Interrupts, THD, Events (High-Low), Neutral Current, CL: 0.5s, Aux Sup: 90-300V AC/DC, With: RS485 TNC Switch Outgoing: 4 No.of 630 Amp 4P ACB, 50 kA (EDO Type) 1 No.of 500 Amp 4P MCCB, 36 kA (for APFC) 2 Nos.of 250 Amp 4P MCCB, 36 kA 1 Nos.of 80 Amp TPN MCCB, 25 kA R-Y-B and RGA indicator lamps and fuse Including CT, PT, Interlocking and Cable glands for incoming and outgoing cables"			
B- Panel Board	"Distribution Panel-1 with Followings: 1 No. 500 A 4 Pole MCCB, 36 kA Incomer 1 Set of 600 A TPN CU BUSBAR 1 no of Earth Bus bars Outgoing: 3 Nos.of 250 Amp FP MCCB, 25 kA 2 Nos.of 32 Amp FP MCB, 10 kA 6 Nos.of 20 Amp DP MCB, 10 kA R-Y-B indicator lamps and fuse including Cable shoes, glands for incoming and outgoing cables"	Set	1.00	
ii	"Distribution Panel-2 and Panel-3 with Followings: 1 No. 500 A 4 Pole MCCB, 36 kA Incomer 1 Set of 600 A TPN CU BUSBAR 1 no of Earth Bus bars Outgoing: 3 Nos.of 250 Amp FP MCCB, 25 kA 2 Nos.of 32 Amp FP MCB, 10 kA 2 Nos.of 20 Amp DP MCB, 10 kA R-Y-B indicator lamps and fuse including Cable shoes, glands for incoming and outgoing cables"	Set	1.00	
iii - MDB For Mini Mart	"MDB For Mini Mart with Followings: 1 No. 63 A 4 Pole MCB, 16 kA Incomer 1 Set of 80 A TPN CU BUSBAR 1 no of Earth Bus bars Outgoing: 6 Nos. of 25 Amp DP MCB, 10 kA 6 Nos. of 20 Amp DP MCB, 10 kA R-Y-B indicator lamps and fuse including Cable shoes, glands for incoming	Set	1.00	

	and outgoing cables"			
iv	"MDB For Canteen with Followings: 1 No. 63 A 4 Pole MCB, 16 kA Incomer 1 Set of 80 A TPN CU BUSBAR 1 no of Earth Bus bars Outgoing: 2 Nos.of 32 Amp TP MCB, 10 kA 3 Nos.of 32 Amp DP MCB, 10 kA 3 Nos.of 25 Amp DP MCB, 10 kA R-Y-B indicator lamps and fuse including Cable shoes,glands for incoming and outgoing cables"	Set	1.00	
V	"Solar MDB for Canteen Blockwith Followings: 1 No. 25 A 4 Pole MCB, 10 kA Incomer 1 Set of 40 A TPN CU BUSBAR 1 no of Earth Bus bars Outgoing: 3 Nos.of 16 Amp DP MCB, 10 kA 3 Nos.of 10 Amp DP MCB, 10 kA R-Y-B indicator lamps and fuse icluding Cable shoes for incoming and outgoing cables"	Set	1.00	
vi - Solar Mini mart-DB-1	"Solar Mini mart-DB-1 with Followings: 1 No. 20 A DP MCB, 10 kA Incomer 1 Set of 40 A DP CU BUSBAR 1 no of Earth Bus bars Outgoing: 6 Nos.of 6 Amp SP MCB, 10 kA R-Y-B indicator lamps and fuse icluding Cable shoes for incoming and outgoing cables"	Set	1.00	
vii SUB DISTRIBUTION BOARD:	Supply, installation, testing and commissioning of Sub Distribution Board (Final Distribution Board) all complete Accessories, Cu Bus Bar, Cu Neutral and Earth Links. It should be The wall-mounting enclosure, made from high-quality electrogalvanized steel (up to 1.6mm thick), is designed for indoor applications to accommodate all types of electrical switchgear and control gear assemblies, featuring a removable gland plate, Powder-coated mounting plate, compliance with IEC and NEMA standards, double-door construction, and a 3-point cam lock for uniform locking on larger sizes. All Circuit Breaker and Distribution board are as per Technical Specifications and IEC 60947-2 "10 way IP 65 SPN DB Double Cover Glazed Door with Followings: (2 Module Incomer+10 Module Outgoing) 1 No. 32 A, DP, 10 kA MCB 8 Nos. of 6,10,16 amp MCB SP 1 Nos. of 24 Amp DP RCCB, 30mA"	Set	2.00	
viii	Ditto; "10 way SPN DB Double Cover Glazed Door with Followings: (2 Module Incomer+10 Module Outgoing) 1 No. 24 A, DP, 10 kA MCB 8 Nos. of 6,10,16 amp MCB SP 1 Nos. of 24 Amp DP RCCB, 30mA"	Set	2.00	
ix	Ditto; "12 way SPN DB Double Cover Glazed Door with Followings: (2 Module Incomer+10 Module Outgoing) 1 No. 24 A, DP, 10 kA MCB 8 Nos. of 6,10,16 amp MCB SP 1 Nos. of 24 Amp DP RCCB, 30mA"	Set	2.00	

x	"16 way SPN DB Double Cover Glazed Door with Followings: (2 Module Incomer+6 Module Outgoing) 1 No. 40 A, DP, 10 kA MCB 12 Nos. of 6,10,16 amp MCB SP 1 Nos. of 24 Amp DP RCCB, 30mA"	Set	2.00	
xi	"6 way TPN DB Double Cover Glazed Door with Followings: (4 Module Incomer 6+6+6 Module Outgoing) 1 No. 32 A, 4P, 10 kA MCB 12 Nos. of 6,10,16 amp MCB SP 3 Nos. of 32 Amp DP RCCB, 30mA"	Set	2.00	
xii	"8 way TPN DB Double Cover Glazed Door with Followings: (8 Module Incomer 8+8+8 Module Outgoing) 1 No. 40 A, 4P, 10 kA MCB 18 Nos. of 6,10,16 amp MCB SP 3 Nos. of 40 Amp DP RCCB, 30mA"	Set	2.00	
xiii	"10 way TPN DB Double Cover Glazed Door with Followings: (8 Module Incomer 10+10+10 Module Outgoing) 1 No. 63 A, 4P, 10 kA MCB 24 Nos. of 6,10,16 amp MCB SP 3 Nos. of 63 Amp DP RCCB, 30mA"	Set	1.00	
b)	POWER POINTS			
A - POWER SOCKET POINT WIRING:	Supply, installation, testing, and commissioning of 3-pin 6A/16A universal Twin socket with switch, socket point wiring using 2 nos of 4 sq. mm and 1 no of 1.5 sq. mm FRLS copper wires, routed through 25 mm PVC HMS conduit from the DB to various points as per the approved drawings and specifications. The installation includes modular power switches, sockets, boxes, conduits, fittings, and all necessary accessories, in compliance with IEC, BS, and IS standards. (Cost Including of Power socket with switch and Metal box)	Pts	18.00	
ii	Supply, installation, testing, and commissioning of 3-pin 6A/16A universal socket with switch, socket point wiring using 2 nos of 4 sq. mm and 1 no of 1.5 sq. mm FRLS copper wires, routed through 25 mm PVC HMS conduit from the DB to various points as per the approved drawings and specifications. The installation includes modular power switches, sockets, boxes, conduits, fittings, and all necessary accessories, in compliance with IEC, BS, and IS standards. (Cost Including of Power socket with switch and Metal box)	Pts	902.00	
iii	Supply, installation, testing, and commissioning of Solar power 3-pin 6A universal socket, with socket point wiring using 2 nos of 2.5 sq. mm and 1 no of 1.5 sq. mm FRLS copper wires, routed through 25 mm PVC HMS conduit from the DB to various points as per the approved drawings and specifications. The installation includes modular power switches, sockets, boxes, conduits, fittings, and all necessary	Pts	4.00	

	accessories, in compliance with IEC, BS, and IS standards. (Cost Including of Power socket with switch and Metal box)			
c)	LIGHT FITTINGS, FANS AND SWITCH	ES		
A - LIGHT POINT WIRING	"Supply, installation, testing, and commissioning of light point wiring from the designated Distribution Board (DB) to various points, using two 2.5 sq.mm FRLS copper conductor wires through 25 mm PVC conduits, including modular switches, switchboards, boxes, conduits, fittings, and all necessary accessories, as per IEC/BS/IS standards. The rate for point wiring shall cover circuit wiring from the DB to the first light, fan, or control switch, and looping between switches, lights, and fans for one-way or two-way control, as per the drawings and specifications. Cable jointing is strictly prohibited except at switches and fixtures, ensuring compliance with IEC/BS/IS standards. (Cost Including Metal box and Modular switch)" Light Point Wiring, One Way	Pts	958.00	
ii	Ditto; Light Point Wiring, Twe Way	Pts	4.00	
B - LIGHT FIXTURES:	Supply, installation, testing, and commissioning of the following light fixtures, complete in all respects as per the drawings and specifications. The fixtures shall comply with the technical specifications and be selected from samples approved by the client and the electrical engineer. Fixtures should comply with standards such as IES LM-79, IES LM-80, TM-21, IEC 60598, and IEC 62471 for safety, efficiency, and photometric performanceThe light fixtures must be certified as per LM-79 and LM-80 standards and bear certifications such as CE, RoHS, UL, ETL, or equivalent. 8 watt recessed/surface diffused round backlit LED with aluminium PDC housing, Lumen efficacy > 100 lm/watt, high efficiency non yellowing polycarbonate diffuser, deep down optics for glare free light, Driver must have Constant current/constant voltage, flicker-free, and surge-protected protection, Total Harmonic Distortion (THD): ≤ 10%, Power Factor (PF): ≥ 0.9, CCT 4000 - 6500 depending on the application, CRI ≥ 80 life span minimum 50000 Hrs at L70, at least 5 years warranty.	Set	3.00	
ii	Ditto; 12 watt recessed/surface diffused round backlit LED with aluminium PDC housing, Lumen efficacy > 100 lm/watt, high efficiency non yellowing polycarbonate diffuser, deep down optics for glare free light, Driver must have Constant current/constant voltage, flicker-free, and	Set	6.00	

	surge-protected protection, Total Harmonic Distortion (THD): ≤ 10%, Power Factor (PF): ≥ 0.9, CCT 4000 - 6500 depending on the application, CRI ≥ 80 life span minimum 50000 Hrs at L70, at least 5 years warranty.			
iii	Ditto; 15 watt recessed/surface diffused round backlit LED with aluminium PDC housing, Lumen efficacy > 100 lm/watt, high efficiency non yellowing polycarbonate diffuser, deep down optics for glare free light, Driver must have Constant current/constant voltage, flicker-free, and surge-protected protection, Total Harmonic Distortion (THD): ≤ 10%, Power Factor (PF): ≥ 0.9, CCT 4000 - 6500 depending on the application, CRI ≥ 80 life span minimum 50000 Hrs at L70, at least 5 years warranty.	Set	39.00	
iv	18 watt recessed/surface diffused round backlit LED with aluminium PDC housing, Lumen efficacy > 100 lm/watt, high efficiency non yellowing polycarbonate diffuser, deep down optics for glare free light, Driver must have Constant current/constant voltage, flicker-free, and surge-protected protection, Total Harmonic Distortion (THD): ≤ 10%, Power Factor (PF): ≥ 0.9, CCT 4000 - 6500 depending on the application, CRI ≥ 80 life span minimum 50000 Hrs at L70, at least 5 years warranty.	Set	5.00	
V	24 watt recessed/surface diffused round/square backlit LED with aluminium PDC housing, Lumen efficacy > 100 lm/watt , high efficiency non yellowing polycarbonate diffuser, deep down optics for glare free light, Driver must have Constant current/constant voltage, flicker-free, and surge-protected protection, Total Harmonic Distortion (THD): ≤ 10%, Power Factor (PF): ≥ 0.9, CCT 4000 - 6500 depending on the application, CRI ≥ 80 life span minimum 50000 Hrs at L70, at least 5 years warranty.	Set	7.00	
vi	Ditto; 40 watt recessed/surface diffused 600x600 mm backlit LED with aluminium PDC housing, Lumen efficacy > 100 lm/watt , high efficiency non yellowing polycarbonate diffuser, deep down optics for glare free light, Driver must have Constant current/constant voltage, flicker-free, and	Set	92.00	

vii	surge-protected protection, Total Harmonic Distortion (THD): ≤ 10%, Power Factor (PF): ≥ 0.9, CCT 4000 - 6500 depending on the application, CRI ≥ 80 life span minimum 50000 Hrs at L70, at least 5 years warranty. 9-12 Watt LED Slim Mirror Light with	Set	7.00	
	luminous flux of not less than 100 lm/watt, CCT between 4000 -6500K. CRI >85. burning hours > 50000 Hrs.			
viii	9 - 12 W LED , Wall BracketBulk Head light with luminous flux of not less than 90 lm/watt, CCT between 4000 -6500K. CRI >85 burning hours > 50000 Hrs.	Set	3.00	
ix - CEILING / EXHAUST FAN:	Supply, installation, testing, and commissioning of ceiling, wall and Exhaust fans complete with all necessary accessories, including suspension rods, brackets, and wiring, as per the approved drawings and specifications. The fans shall be of IEC/BS/IS standard. The fans should have a high-efficiency motor, corrosion-resistant blades, and speed control options. Each fan shall be supplied with appropriate mounting kits and should be installed and tested in compliance with IEC standards and the project's electrical requirements. The fans shall be certified for CE, RoHS, and ISI marking, ensuring high quality and safety. 48" Ceiling Fan, Sweep 1200 mm, Power consumption 74 W, Speed 380 RPM, Air delivery 230 CMM, 100% copper motor, double ball bearings, dynamically balanced blades and anti-rust aluminium body	No	4.00	
X	Ditto; 16" Wall Fan, Sweep 400 mm, Power input 50 watts, speed 1300 rpm, air delivery 15 cmm, 3 modes of operations with Corrosion resistant powder coated guards	No	4.00	
xi	Ditto; 9 " Exhaust Fan, motor speeds no. 1, 4 no. of blades, sweep size 380 mm, Aerodynamically designed & Balanced Blade, Metallic finish.	No	10.00	
xii	Ditto; 5 Step Fan Regulator, Poly Carbonate.	No	4.00	
LIGHT FIXTURES: ix	20 Watt, 4 ft. long IP 65 LED Non Corrosive Weatherproof Lighting, Lumen efficacy > 100 lm/watt, high efficiency non yellowing polycarbonate diffuser, deep down optics for glare free light, Driver must have Constant current/constant voltage, flicker-free, and surge-protected protection, Total Harmonic Distortion (THD): ≤ 10%, Power Factor (PF): ≥ 0.9, CCT 4000 - 6500 depending on the application, CRI ≥ 80 life span minimum 50000 Hrs at L70, at least 5 years warranty.	Set	11.00	

d)	WIRING AND CABLES			
a	Supply, Installation and Testing Power cable with aluminum conductor 1100 volt grade, XLPE insulation, and armoring, compliant with IEC, BS, or IS standards of cable from Transformer to MCP and internal power cable to other power pane laid underground/ Overgorund through HDPE pipe and laid through cable tray as per specification. (Excluding the cost of cable tray) 6 mm2 2 core Copper XLPE Armoured Conductor	m	3,200.00	
b	Ditto; 10 mm2 2 core Copper XLPE Armoured Conductor	m	1,400.00	
С	Ditto; 16 mm2 2 core Copper XLPE Armoured Conductor	m	48.00	
d	Ditto; 4 mm2 3 core Copper XLPE Armoured Conductor	m	160.00	
e	Ditto; 6 mm2 4 core Copper XLPE Armoured Conductor	m	80.00	
f	Ditto; 10 mm2 4 core Copper XLPE Armoured Conductor	m	40.00	
g	Ditto; 16 mm2 4 core Copper XLPE Armoured Conductor	m	60.00	
CABLE SHOES AND CABLE GLANDS (a)	Supply and installation of cable shoes at both ends of armored and un-armored cables from Transformer to MCP and from MCP to various DBs. 4-16 sq.mm. Cable Shoe	No	624.00	
b	Ditto; 25 sq.mm. Cable Shoe	No	13.00	
С	Ditto; 35 sq.mm. Cable Shoe	No	7.00	
d	Ditto; 50 sq.mm. Cable Shoe	No	13.00	
е	Ditto; 3.5 core 120 sq. mm. Aluminium Cable Glands	No	7.00	
f	Ditto; 3.5 core 150 sq. mm. Aluminium Cable Glands	No	13.00	
h	Ditto; 3.5 core 185 sq. mm. Aluminium Cable Glands	No	13.00	
j	Ditto; 3.5 core 240 sq. mm. Aluminium Cable Glands	No	16.00	
k	Ditto; 3.5 core 300 sq. mm. Aluminium Cable Glands	No	32.00	
TELEPHONE AND EPABX (a)	Supply, installation, Testing and Commissioning of telephone point wiring from telephone junction box to individual point with 2 pair drop wire (0.5mm copper wire) through 20 mm internal dia PVC conduit concealed as per drawing and specification	Pts	8.00	
b	Supply, installation, Testing and Commissioning of RJ 11 with GI box. as per Technical Specifications.	No	8.00	
С	Supply, installation, Testing and Commissioning of telephone junction box(TJB) made of 18 swg ms sheet cubical,	No	3.00	

	concealed type with enamel paint complete with 4 IDC connector as per drawing and specification			
d	Supply, installation, Testing and Commissioning of 5 Pair Cable Wire (5X2X0.45) mm Heavy through Rigid PVC Pipe.	m	260.00	
e	Supply, installation, Testing and Commissioning of 10 Pair Cable Wire (10X2X0.45) mm Heavy through Rigid PVC Pipe.	m	180.00	
f	Supply, installation, Testing and Commissioning of 20 Pair Cable Wire (20X2X0.45) mm Heavy through Rigid PVC Pipe.	m	100.00	
g	Supply, installation, Testing and Commissioning of 50 Pair Telephone DB with Crown tag	No	1.00	
h	Supply, installation, Testing and Commissioning of 2/20 Drop Wire.	m	140.00	
j - SUPPLY, INSTALLATION AND COMISSIONING OF EPABX SYSTEM MAKE OF ALKATEL, ALLCOM, PANASONIC OR SIMILLAR EQUIVALENT.	8-72 Lines EPABX	No	1.00	
SECURITY CAMERA (a)	Supply, installation, testing, and commissioning of internal security cameras, including high-definition cameras (minimum 1080p resolution) with night vision, motion detection, and wide dynamic range (WDR) features, along with suitable mounting brackets, cabling (Cat6 or RG59 with power), connectors, and all necessary accessories. The cameras shall be housed in aesthetically designed enclosures suitable for indoor use and shall comply with IEC, BS, and IS standards, ensuring seamless integration with the central monitoring system as per project specifications.	No	4.00	
b	Supply, installation, testing, and commissioning of external security cameras, including weatherproof IP-rated enclosures (minimum IP66), high-definition cameras (minimum 1080p resolution) with night vision, motion detection, and wide dynamic range (WDR) features, along with mounting brackets, junction boxes, cabling (Cat6 or RG59 with power), connectors, and all necessary accessories. The system shall comply with IEC, BS, and IS standards and integrate with the central monitoring system as per project specifications	No	2.00	
С	Supply, installation, testing, and commissioning of PTZ (Pan-Tilt-Zoom)	No	1.00	

	cameras with high-definition resolution (minimum 1080p), 360° rotational coverage, optical zoom (minimum 20x), night vision, motion tracking, and weatherproof IP66-rated enclosures. The scope includes suitable mounting brackets, junction boxes, cabling (Cat6 or RG59 with power), connectors, power supply units, and integration with the central monitoring system. All components shall comply with IEC, BS, and IS standards and meet project specifications.			
d	Supply, installation, testing, and commissioning of a 32-channel Network Video Recorder (NVR) with support for high-definition IP cameras, built-in storage (minimum 8TB, expandable), H.265 video compression, ONVIF compliance, remote viewing capability, and HDMI/VGA outputs for live monitoring. The scope includes power supplies, necessary connectors, and integration with the surveillance system, ensuring compliance with IEC, BS, and IS standards.	No	1.00	
e	Supply, installation, testing, and commissioning of a PoE network switch with a minimum of 8 ports, supporting IEEE 802.3af/802.3at standards, Gigabit Ethernet connectivity, integrated power supply, and sufficient power budget to support connected devices such as IP cameras. The scope includes necessary mounting accessories, patch cables, and integration with the surveillance or network system, ensuring compliance with IEC, BS, and IS standards.	No	1.00	
f	Supply, installation, testing, and commissioning of a PoE network switch with a minimum of 16 ports, supporting IEEE 802.3af/802.3at standards, Gigabit Ethernet connectivity, integrated power supply, and sufficient power budget to support connected devices such as IP cameras. The scope includes necessary mounting accessories, patch cables, and integration with the surveillance or network system, ensuring compliance with IEC, BS, and IS standards.	No	2.00	
g	Supply, installation, testing, and commissioning of a PoE network switch with a minimum of 24 ports, supporting IEEE 802.3af/802.3at standards, Gigabit Ethernet connectivity, integrated power supply, and sufficient power budget to support connected devices such as IP cameras. The scope includes necessary mounting accessories, patch cables, and integration with the surveillance or network system, ensuring compliance with IEC, BS, and IS standards.	No	2.00	
h	Supply, installation, testing, and	No	1.00	

	commissioning of a 48-inch LED monitor with full HD or 4K resolution, HDMI/VGA input support, wide viewing angle, and suitable for 24/7 operation in a surveillance control room environment. The scope includes wall mounting brackets or table stands, necessary cables, and connectors, ensuring compliance with IEC, BS, and IS standards.			
j	Supply, installation, testing, and commissioning of CAT6 A Cable with PVC conduit with complete accessories.	m	1,400.00	
CABLE TRAY (a)	Supply, installation, testing, and commissioning of ladder-type cable trays size 500 x 75 made of galvanized steel with powder coated with a minimum thickness of 2mm, including all necessary bends, tees, couplers, support brackets, and hardware. The scope includes earthing of the tray using GI earthing strips (minimum 25mm x 6mm) with proper connectors, ensuring compliance with IEC, BS, and IS standards for safety and durability. The cable trays are designed for optimal load distribution and cable management in both indoor and outdoor environments.	m	32.00	
b	Supply, installation, testing, and commissioning of ladder-type cable trays size 300 x 75 made of galvanized steel with powder coated with a minimum thickness of 2mm, including all necessary bends, tees, couplers, support brackets, and hardware. The scope includes earthing of the tray using GI earthing strips (minimum 25mm x 6mm) with proper connectors, ensuring compliance with IEC, BS, and IS standards for safety and durability. The cable trays are designed for optimal load distribution and cable management in both indoor and outdoor environments.	m	32.00	
c	Supply, installation, testing, and commissioning of perforated cable trays size 300 X75 mm, made of GI with powder coated with a thickness of not less than 2mm, including bends, tees, couplers, support brackets, and all necessary hardware. The scope includes earthing of the tray using GI strips (minimum 25mm x 6mm) with appropriate connectors and compliance with IEC, BS, and IS standards for safe and reliable installation.	m	40.00	
d	Supply, installation, testing, and commissioning of perforated cable trays size 200 X 50 mm, made of GI with powder coated with a thickness of not less than 2mm, including bends, tees, couplers, support brackets, and all necessary hardware. The scope includes earthing of the tray using GI strips (minimum 25mm x 6mm) with appropriate connectors and	m	80.00	

compliance with IEC, BS, and IS standards for safe and reliable installation.			
Supply, installation, testing, and commissioning of perforated cable trays size 150 X 50 mm, made of GI with powder coated with a thickness of not less than 2mm, including bends, tees, couplers, support brackets, and all necessary hardware. The scope includes earthing of the tray using GI strips (minimum 25mm x 6mm) with appropriate connectors and compliance with IEC, BS, and IS standards for safe and reliable installation.	m	120.00	
Supply, installation, testing, and commissioning of perforated cable trays size 100 X 50 mm, made of GI with powder coated with a thickness of not less than 2mm, including bends, tees, couplers, support brackets, and all necessary hardware. The scope includes earthing of the tray using GI strips (minimum 25mm x 6mm) with appropriate connectors and compliance with IEC, BS, and IS standards for safe and reliable installation.	m	176.00	
120 SQMM 3 Core 11 KV HT XLPE Aluminium Armored Cable.	m	60.00	
STANDBY GENERATOR			
Supply, installation, testing, and commissioning of a 300 kVA diesel generator set comprising the following: a 3-phase, 415 V, 50 Hz, enclosed-type exhaust system with silencer, liquid-cooled diesel engine compliant with ISO 8528 standards; an air-cooled engine model designed for low emissions, meeting EU Stage IIIA/US EPA standards; a brushless, self-excited, 4-pole synchronous alternator with 415 V output, 50 Hz frequency, IP23 protection, Class H insulation, and automatic voltage regulation (AVR). The generator set shall include a fully integrated, microprocessor-based digital control panel featuring AMF (Automatic Mains Failure) functionality, auto-start/stop operation, protection against overload, short circuit, under/over voltage, low oil pressure, and other critical faults, along with remote monitoring capability.	Set	1.00	
Fuel Tank UL-listed, steel, 12-hour capacity, fuel tank with manual/automatic fuel gauge, level sensors, and spill containment.	Set	1.00	
" Earthing System Complete earthing system	Set	4.00	
with copper rods, earth cables, and earthing clamps, compliant with IEC 60364 and local electrical codes."			
with copper rods, earth cables, and earthing clamps, compliant with IEC 60364 and local			
	Supply, installation, testing, and commissioning of perforated cable trays size 150 X 50 mm, made of GI with powder coated with a thickness of not less than 2mm, including bends, tees, couplers, support brackets, and all necessary hardware. The scope includes earthing of the tray using GI strips (minimum 25mm x 6mm) with appropriate connectors and compliance with IEC, BS, and IS standards for safe and reliable installation. Supply, installation, testing, and commissioning of perforated cable trays size 100 X 50 mm, made of GI with powder coated with a thickness of not less than 2mm, including bends, tees, couplers, support brackets, and all necessary hardware. The scope includes earthing of the tray using GI strips (minimum 25mm x 6mm) with appropriate connectors and compliance with IEC, BS, and IS standards for safe and reliable installation. 120 SQMM 3 Core 11 KV HT XLPE Aluminium Armored Cable. STANDBY GENERATOR Supply, installation, testing, and commissioning of a 300 kVA diesel generator set comprising the following: a 3-phase, 415 V, 50 Hz, enclosed-type exhaust system with silencer, liquid-cooled diesel engine compliant with ISO 8528 standards; an air-cooled engine model designed for low emissions, meeting EU Stage IIIA/US EPA standards; a brushless, self-excited, 4-pole synchronous alternator with 415 V output, 50 Hz frequency, IP23 protection, Class H insulation, and automatic voltage regulation (AVR). The generator set shall include a fully integrated, microprocessor-based digital control panel featuring AMF (Automatic Mains Failure) functionality, auto-start/stop operation, protection against overload, short circuit, under/over voltage, low oil pressure, and other critical faults, along with remote monitoring capability. Fuel Tank UL-listed, steel, 12-hour capacity, fuel tank with manual/automatic fuel gauge,	Supply, installation, testing, and commissioning of perforated cable trays size 150 X 50 mm, made of GI with powder coated with a thickness of not less than 2mm, including bends, tees, couplers, support brackets, and all necessary hardware. The scope includes earthing of the tray using GI strips (minimum 25mm x 6mm) with appropriate connectors and compliance with IEC, BS, and IS standards for safe and reliable installation. Supply, installation, testing, and commissioning of perforated cable trays size 100 X 50 mm, made of GI with powder coated with a thickness of not less than 2mm, including bends, tees, couplers, support brackets, and all necessary hardware. The scope includes earthing of the tray using GI strips (minimum 25mm x 6mm) with appropriate connectors and compliance with IEC, BS, and IS standards for safe and reliable installation. 120 SQMM 3 Core 11 KV HT XLPE Maluminium Armored Cable. STANDBY GENERATOR Supply, installation, testing, and commissioning of a 300 kVA diesel generator set comprising the following: a 3-phase, 415 V, 50 Hz, enclosed-type exhaust system with silencer, liquid-cooled diesel engine compliant with ISO 8528 standards; an air-cooled engine model designed for low emissions, meeting EU Stage IIIA/US EPA standards; a brushless, self-excited, 4-pole synchronous alternator with 415 V output, 50 Hz frequency, IP23 protection, Class H insulation, and automatic voltage regulation (AVR). The generator set shall include a fully integrated, microprocessor-based digital control panel featuring AMF (Automatic Mains Failure) functionality, auto-start/stop operation, protection against overload, short circuit, under/over voltage, low oil pressure, and other critical faults, along with remote monitoring capability. Fuel Tank UL-listed, steel, 12-hour capacity, fuel tank with manual/automatic fuel gauge,	Supply, installation, testing, and commissioning of perforated cable trays size 150 X 50 mm, made of GI with powder coated with a thickness of not less than 2mm, including bends, tees, couplers, support brackets, and all necessary hardware. The scope includes earthing of the tray using GI strips (minimum 25mm x 6mm) with appropriate connectors and compliance with IEC, BS, and IS standards for safe and reliable installation. Supply, installation, testing, and commissioning of perforated cable trays size 100 X 50 mm, made of GI with powder coated with a thickness of not less than 2mm, including bends, tees, couplers, support brackets, and all necessary hardware. The scope includes earthing of the tray using GI strips (minimum 25mm x 6mm) with appropriate connectors and compliance with IEC, BS, and IS standards for safe and reliable installation. 120 SQMM 3 Core 11 KV HT XLPE Aluminium Armored Cable. STANDBY GENERATOR Supply, installation, testing, and commissioning of a 300 kVA diesel generator set comprising the following: a 3-phase, 415 V, 50 Hz, enclosed-type exhaust system with silencer, liquid-cooled diesel engine compliant with ISO 8528 standards; an air-cooled engine model designed for low emissions, meeting EU Stage IIIA/US EPA standards; a brushless, self-excited, 4-pole synchronous alternator with 415 V output, 50 Hz frequency, IP23 protection, Class H insulation, and automatic voltage regulation (AVR). The generator set shall include a fully integrated, microprocessor-based digital control panel featuring AMF (Automatic Mains Failure) functionality, auto-start/stop operation, protection against overload, short circuit, under/over voltage, low oil pressure, and other critical faults, along with remote monitoring capability. Fuel Tank UL-listed, steel, 12-hour capacity, fuel tank with manual/automatic fuel gauge,

	kVA, 11 kV/400 V, ONAN (Oil Natural Air Natural) cooling type, 3-phase, 50 Hz, copper-wound transformer with following accessories. a. 2 nos. 11 mtr pole with H and V chanel with vertical support b. Metering unit Tower set with Lighting arrestor and drop-out fuse channels - 1 set c. 11 kV 3 pole Lighting arrester - 1 set d. 11 kV pin Insulator e. 11 kV disc insulator f. 11 kV 3-pole DO fuse g. XLPE cable head joint kit - 1 set h. Earthing set - 3 set i. 4"" dia. GI Pipe - 1 set j. Different size cable socket, nut bolts and other small materials -1 set k. 30/5 or 25/5 metering unit - 1 set l. TOD Meter - 1 set m. TOD Meter Box - 1 set "				
k)	SURGE PROTECTION DEVICES				
A - EXTERNAL LIGHTNING PROTECTION SYSTEM AS PER IS/IEC 62305-3	Supply, installation, testing, and commissioning of ceiling, wall and Exhaust fans complete with all necessary accessories, including suspension rods, brackets, and wiring, as per the approved drawings and specifications. The fans shall be of IEC/BS/IS standard. The fans should have a high-efficiency motor, corrosion-resistant blades, and speed control options. Each fan shall be supplied with appropriate mounting kits and should be installed and tested in compliance with IEC standards and the project's electrical requirements. The fans shall be certified for CE, RoHS, and ISI marking, ensuring high quality and safety. Supply, installation, testing & commissioning of 8mm Aluminium Solid Round Conductor for building terrace as a air terminal to meet the requirements of IS/IEC 62305 and IEC 62561-2.	m	340.00		
ii	Ditto; Supply, installation, testing & commissioning of Parapet conductor holder for fixing 8mm Aluminium conductor on the parapet surface to meet the requirement of IS/IEC - 62305	No	66.00		
iii	Supply, installation, testing & commissioning of Straight conductor connector for interconnecting 8mm Aluminum conductor to meet the requirement of IEC 62305. Tested for Electrical, Mechanical and chemical as per IEC 62561.	No	66.00		
iv	Supply, installation, testing & commissioning of suitable Stainless Steel cross connector for 8- 10 mm round AL conductor to meet the requirement of IS/IEC - 62305.	No	36.00		
V	Supply, installation, testing & commissioning of 3 metre Vertical Air terminal of dia 16-10 mm with Complete Support of Concrete Base (370mm dia) and Air Terminal Conductor joining Clip selected as per angle of protection chart to meet the requirement of IS/IEC 62305.	No	6.00		

vi	Tested for Electrical, Mechanical and Chemical as per IEC 62561. Vertical Air Terminal (VAT 3) with mounting accessories on flat surface (includes - VAT 3 + interception tip + Base support stone + air terminal joining clip Supply, installation, testing & commissioning of conductor holder for	No	100.00	
	fixing the (wall) 8 mm Aluminium down conductor to meet the requirement of IEC - 62305			
vii	Supply, installation, testing & commissioning of Test Joint with enclosure suitable connector for 8 mm round Al. conductor & 10 mm round copper coated conductor to meet the requirement of IEC - 62305.	No	32.00	
APFC (AUTOMATIC POWER FACTOR CORRECTION) PANEL (i)	Supply, installation, testing, and commissioning of a 250 kVAR Automatic Power Factor Correction (APFC) panel with 10 steps of 25 kVAR each, suitable for 415V, 3-phase, 50 Hz power supply. The panel shall be equipped with a microprocessor-based power factor controller, heavy-duty contactors for switching capacitor banks, auto/manual mode operation, MCCB incomer with overload and short-circuit protection, MCB for individual steps, capacitor duty contactors, and dynamic display for power factor status and step operations. The APFC panel shall use low-loss, self-healing, heavy-duty capacitor banks, conforming to IEC 60831 standards, housed in a robust, powder-coated CRCA sheet steel enclosure with adequate ventilation and cooling arrangement. The system shall ensure efficient power factor correction with a target PF of 0.95 or better, providing smooth, reliable, and maintenance-friendly operation.	Set	1.00	
ii	EARTHING SYSTEM			
a	Supply, installation, testing & commissioning of 10 mm copper bonded Round steel solid Conductor for ring earthing meet the requirements of IEC 62305 and IEC 62561-2.	m	180.00	
b	Supply, installation, testing & commissioning of conductor holder for fixing the (wall) down conductor after test joint for holding 10 mm copper bounded Round steel solid Conductor to meet the requirement of IEC – 62305.	No	80.00	
С	Supply, installation, testing & commissioning of UL Listed Maintenance Free Copper coated Earth rod of 3 mtr. length having the dia. of 25 mm with copper coating thickness of 250 microns. The rod has been tested for Dimension, Marking,	No	8.00	

	Tensile Strength, Salt mist, coating thickness, Electrical resistivity test before and after corrosion test as per IEC 62561-2 & UL 467.			
d	Supply, installation, testing & commissioning of earth enhancing mineral compound tested for leaching and TCLP with NABL accredited Lab as per IEC 62561. (25 kg per bag)	bag	8.00	
e	Supply, installation, testing & commissioning of make Heavy duty Chamber Inspection Pit made up of plastic material.	No	8.00	
f	Supply, installation, testing & commissioning of Universal Clamp made up of stainless steel for terminating cable / flat conductor.	No	15.00	
g	25x6 mm Copper Strip	m	140.00	
h	25x3 mm Copper Strip	m	480.00	
j	8 SWG Cu Wire	m	980.00	
k	10 SWG Cu wire	m	100.00	
	PART C: Construction Of MNA	RANI MAF	RKET	
BILL No 3	MEASURED WORKS			
ELEMENT No.1	SUBSTRUCTURE (ALL PROVISIONAL))		
1	Excavation and Earthworks;			
A	Removing bushes, shrubs, trees, etc. Clearing the site; grubbing up roots bushes, shrub, undergrowth or the like	M2	12,309.00	
В	Excavate oversite to remove top soil average 150 mm, cart away and depisit away from site.	m2	12,309.00	
C - EXCAVATION	"Earthwork in excavation using manpower/machine in all kind of soil for foundation trenches of pit, raft etc. including the cost of dressing of sides, ramming of bottom as per drawing, specification & approval of engineer."	M3	2,294.00	
D	Extra over excavating in hard rock	m3	5.00	
2	Disposal of water:	,		
A	Allow for keeping excavations the site and excavations free of surface water (except spring or running water) by bailing, pumping or other means.	Lumpsum	1.00	
В	Earth back filling well rammed and consolidated around the foundation	m3	7,003.00	
С	Load, wheel and cart away surplus excavated material from site.	m3	1,438.00	
3	Planking and strutting.			
A	Allow for the provision and subsequent removal of planking and strutting to uphold and maintain all faces of excavations.	Lumpsum	1.00	

B - Imported Granular fill materials	Selected approved backfilling well rammed and consolidated layers to make up levels under floors	m3	4,875.00		
С	Sand filling works to make up levels under floors	m2	12,186.00		
D - Hardcore Fill	300 mm thick well rammed and compacted bed under floors blinded with 25 mm thick murram or quarry dust.	m2	12,186.00		
5	Soil sterilization:				
A	Chemical anti-termite treatment, executed complete by an approved specialist under a ten-year guarantee, to surfaces of hardcore.	M2	13,551.00		
В	Backfilling, one side of wall foundations and the like at the rate of 8 liters per cubic meters.	m	4,517.00		
6	Damp Proof Membrane		•		
A	1000 Gauge polythene damp proof membranes; laid in two layers on sand blinded hardcore bed surfaces; Cabrodamp or equal and approved damp-proof membrane, laid over blinded hardcore(measured separately) with 300 side and end laps (measured net-allow for laps)	M2	12,187.00		
7	CONCRETE WORK:				
	Plain insitu concrete grade '15'				
A	Plain In-situ Concrete; Grade "15" norminal mix 1:3:6 using Ordinary Portland Cement (OPC), sand and coarse aggregates of 25 mm Concrete M15	m3	287.00		
В	In-situ Concrete; Plain, Grade "20" including vibrating around reinforcement Concrete M20	m3	435.00		
	Reinforced insitu concrete grade '25'; vibra	ated; includ	ling vibratin	g around rei	inforcements:
A	Foundation trenches to receive wall, column bases, foundation columns, ground beams, columns and beams, staircase	m3	576.00		
В	Supplying and applying low viscous epoxy grouting works injectofil for beam and column junction as per specifications and approval of engineer all complete	m2	500.00		
С	Supplying and applying non shrink chemicals (EXPA G 101) for normal grouting works for RCC works as per specifications and approval of engineer all complete	m2	64.00		
8	REINFORCEMENTS:				
I	High tensile steel bar reinforcements with a bends, hooks, tying wire, ordinary spacers			2 to BS 4449:	1969: including
A	Various Sizes	t	156.00		
B - Sawn Formwork	Sawn Formwork generally To columns	m2	1,295.00		
С	Ditto; To Beam	m2	564.00		
D	Ditto; To Slab, Raft, Stairs, Rcc walls,	m2	812.00		

	Sill/lintel etc					
10	WALLING			'		
	Solid concrete blocks to BS 6073 Type 'A' dense aggregate, average compressive strength $7N/sq\ mm$; in cement mortar					
A	230 mm thick walling	M2	2,315.00			
12	DAMP PROOFING			·		
A	DPC B.S 743 Type 5A; Hessian based; lapped at joints and angles; bedded in cement mortar (1:3) Horizontal 230 mm wide	M	358.00			
12	Prepare and apply three coats of black bitt	ıminous	paint on:			
A	Walls over 300 mm high	M2	3,374.00			
B - In situ finishing	cement and sand mortar (1:4); External render. To plinth 12mm thick	m2	3,374.00			
ELEMENT No.2	FRAMES			,		
2	REINFORCEMENTS;					
	High tensile steel bar reinforcements with bends, hooks, tying wire, spacers and dista	_		BS 4449:1969: including		
METAL WORKS (a)	Supplying, fabricating and fixing in position of metal related works by connecting plate, angle iron, MS plate, and making metal stair case, MS gate, gratings, grill etc. including necessary hole cutting, grinding, welding/bolting red oxide paint with all necessary fixtures as per drawing specification and instruction of engineer all complete.	Kg	1,395.00			
b	Supplying, fabrication and fixing in position 1000 to 1200mm high 16 gauge stainless steel railing for staircase and verandah with 50 mm dia for King/newel post, 38 mm dia for intermediate/balusters @ 1 to 1.5 m c/c spacing and one no. 50 mm dia for hand rail on top, and 6 layer of 12.5 mm dia solid rod horizontal/inclined members with all necessary fixtures and fitting such as brass caps, necessary hole cutting, metal grip, welding, jointing all complete as per drawing, specification & approval of Engineer.	m	200.00			
ELEMENT NO.4	WALLING.					
1	BLOCKWORK:					
I	Solid concrete blocks to BS 6073 Type 'A' 7N/sq mm; in cement mortar:	dense agg	gregate, average c	ompressive strength		
A	230 mm thick walling	M2	4,842.00			
В	150 mm thick walling	M2	3,455.00			
ELEMENT No.5	ROOFING					
1	ROOF COVERINGS					
П	24 Gauge resin coated aluminium roofing sheets IT5 as supplied by Aluminium Africa or other equal and approved manufacturer, fixing to steel Z-purlins with J-bolts as per manufacturer's instruction					

A - Supply and fixing IT5 gauge 26	Supply and fixing IT5 gauge 26 pre-painted aluminum roofing sheet; fixing to steel Z-purlins in accordance to manufacturer's specification; Roof covering sloping not exceeding 30 degrees from the horizontal.	M2	9,371.00		
В	Supplying and fixing in position of Polycarbonate roof sheet as per drawings, design and instruction of engineer all complete. Roof covering sloping not exceeding 30 degrees from the horizontal for Bus waiting area	m2	100.00		
C - Flat roof screeding	"Providing, mixing, laying and compacting screeding on floor in true line and level including the cost of curing as per drawing, specification and instruction of engineer. 13.1.1 38 mm thick with (1:2:4 concrete) screeding"	m2	935.00		
D - Water Proofing	Providing & application of two or more coat of elastomeric waterproofing works by using fiber glass reinforcement meeting the standard ASTM D4404-01 for the shear wall, basement, toilet, bathroom, terrace etc. Including the cost of the cleaning the surface all complete elastomeric waterproofing work as per drawing, specification and instructions.	m2	935.00		
E - Gutter	Supplying and fixing 0.5mm color sheet 150mm wide gutter on roofing with proper shape & size, all necessary nails, screws, bolts, nuts washers, J or L hooks including 20*4.5*750mm M.S. bracket etc. as per drawing & instruction all complete.	m	815.00		
3	Unframed Structural Hollow section steel I	oipe			
3.6	Mild steel grade 43 to BS 449-2:1969 included oxide primer and two coats of enamel paints		e and apply t	wo coats of	high build red
A - STRUCTURAL STEEL WORKS	The following in 19 no's Trusses T1 using Weldable mild steel to BS.4360 grade S 275 with fabrications and bolted site connections: Supplying, fabricating and fixing in position of metal truss related works for roof by connecting plate, angle iron, MS Plate including all necessary hole cutting, grinding, welding, bolting, red oxide paint with all necessary fixtures as per drawing specification and instruction of engineer all complete Metal trusses installation works	kg	106,317.50		
ELEMENT No.6	DOORS:				
5	OTHER DOORS	Γ	1		T
ALUMINIUM WORKS (a)	Supply, fabrication and fixing in position of Aluminium door, window and ventilations made of bronze anodised section including all necessary accessories such as rolers, weather brush, hook locks, slide lock and pull SS handle, tower bolt, dual locks, gaskets, floor springs, water drainages, silicon, glass of 6 mm thick for door & 5	m2	67.00		

	mm th. for window & 16 gauge GI fly screens on all openable windows & 9mm th. laminated particle board for doors 0n toilet and balocny etc for following sections all complete as per drawing, specification and approval of engineer. Doors -Single/Double panel Swing/Sliding/Casement Section size (102*45*1.5mm) fitted with 5mm clear glass or 9mm thick laminated board or ACP board all complete.					
b	Providing and fixing Double glazed 2 or 3 panel Sliding Window of aluminum section in naturally anodized/powder coated colour. Section size (87*56*1.5mm) fitted with 5mm clear glass with fly mesh shutter all complete.	m2	27.00			
c	Ditto, Ventillations	m2	9.00			
PARTITION WALLS (d)	Supply and installation of Fixed Glass Demountable Partition for space dividing solutions with Single glazed mullion free and using Toughened glass as per drawing, specification and instruction of engineer all complete. Partition Walls	m2	56.00			
ELEMENT No. 14	FINISHING					
a)	INTERNAL FINISHINGS					
i)	Floor finish: (Tiles, slab or block finishings)					
a)	Porcelain Tiles					
A	Non-glazed porcelain tile fixing on floor and skirting of approved color, brand,pattern & thickness in proper line & level laid in required thickness base plaster of 1:4 cement sand mortar and green morter with 4mm joints filled with special tile grout as per drawing, specification and instruction all complete.	M2	4,467.00			
B - BEDS OR BACKINGS	Cement and sand screed (1:3) steel troweled to a smooth floor finish laid on concrete bed, internally. 40mm thick screed to floor	m2	8,873.00			
ii)	Wall finish:					
a)	Internal Plastering					
A	15mm To walls, beams, columns and the like; to concrete or block work base; Internal plastering in two coats, first coat 12mm thick cement and sand mix (1:3) steel trowelled; prepare and apply second coat 3mm thick stucco steel trowelled to smooth finish, includding sanding with sand paper.	M2	8,323.00			
В	20mm two coat work; to concrete or blockwork base; generally to walls, internally and externally	m2	14,568.00			
c - WALL TILES	Providing and laying glazed porcelain tile (600x600x9) fixing on wall of approved color, brand, pattern & thickness in proper line & level laid in required thickness base plaster of 1:4 cement sand mortar and green	m2	2,385.00			

	mortar with 4mm joints filled with special tile grout as per drawing, specification and instruction all complete. Walls tiles to approved sizes				
c)	Plain Sheet Finishing		1		
A	Supply ,fitting & fixing suspended false ceiling of 12.5 mm thick gypsum board with all necessary G.I. hanger, angles, Channel hooks nut bolt all complete.	m2	25.00		
В	Supplying and fixing Wooden Baffle Ceiling suspended from roof structure as per drawing and specification of engineer all complete.	m2	6.00		
С	Supplying and fixing ACP panel as per drawing and specification of engineer all complete.	m2	43.00		
ELEMENT No. 15	PAINTING AND DECORATING				
a)	INTERNAL WORK:				
A	Painting, Internal work, three coats, silk acrylic emulsion paint, plaster surface Walls and Ceiling generally	m2	18,754.00		
b)	EXTERNAL WORK:				
i)	External Painting				
A	Painting, External work, three coats weather guard paint; cement render surfaces Walls and Ceiling generally	M2	2,137.00		
B - STEEL SURFACES PAINTING	Prepare and apply two or more coats of Synthetic Enamel Paint over timber/iron surface including one coat of primer to give an even and uniform shade as per drawing, specification and instrucitons. Gerally to grilles/steel surfaces	m2	427.00		
PART D: UPGRADIN	NG OF TUGHE - ANGLICAN ROAD AND ROAD	PICHA YA	NDEGE-LU	JLANZI HO	OSPITAL-NDC
SERIES 2000	DRAINAGE				
Section 2100	Drains				
21.01	Excavation for Open Drains				
a	(a) Excavating soft material situated within the following depth ranges below the surface level: (i) 0.5 m up to 1.5 m	m3	112.86		
22.01	Excavation				
i	(a) Excavating soft material situated within the following depth ranges below the surface level: 0.5 m up to 1.5 m	m3	8,566.55		
ii	Ditto Exceeding 1.5 m and up to 3.0 m	m3	999.03		
iii	Ditto Exceeding 3.0 m per increment of 1.5 m	m3	2.00		
22.02	Backfilling				
i	Using excavated material	m3	1,250.00		
ii	Using imported selected material (G45 quality)	m3	2.00		

iii	(c) Extra over Subitems 22.02 (a) and (b) for soil cement backfilling (4%cement)	m3	2.00		
22.03	Concrete Pipe Culverts on Class A bedding	ţ			
i	(a) On Class A bedding (reinforced concrete min class 25/20; 900 mm diameter across road) Diameter 900 mm	m	3,695.00		
ii	Ditto, Diameter 1200 mm	m	365.00		
22.07	Cast in situ concrete and formwork				
i	In inlet and outlet structures, catchpits, manholes, thrust and anchor blocks, including formwork and Class U2 surface finish (Class 15/10 for blinding)	m3	19.31		
ii	Base of catch pit (Gully), including formwork, (concrete class 20/15)	m3	7.13		
iii	In inlet and outlet structures, catchpits, manholes, thrust and anchor blocks, excluding formwork but including Class U2 surface finish (Class 25/20)	m3	316.53		
22.10	Steel Reinforcement				
i	High-tensile steel bars	Tonnes	42.08		
22.21 Accesssories	(a) Manhole covers including frames, precast concrete class 30/20, reinforced Size 1555 x 1555mm	No.	117.00		
ii	Ditto, Size 1855 x 1885 mm	No.	12.00		
(b)	HDPE Pipe (300mm dia-6kg/sqcm)	m	258.00		
(c)	Steel grates inlet grids to road side catch pits Size 400mm x 600mm	No.	285.00		
22.25 Common excavation	Hand excavation to determine the positions of existing services	m3	15.00		
Series 2300	Concrete Kerbing, Concrete Channelling, Open Drains)pen Conc	rete Chutes a	nd Concrete	Lining for
23.01	Concrete kerbing		-		
a	Concrete kerbing (indicated for cast in situ concrete): Precast kerbs (Type 1) as shown in the drawings inclusive of bedding, haunching and form work and all incidentals 200×380 (Concrete Class 30/20)	m	8,664.00		
b	Ditto, Precast kerbs (Type 2) as shown in the drawings inclusive of bedding, haunching and form work and all incidentals 200×200 (Concrete Class 30/20)	m	8,664.00		
Section 2500	Pitching, Stonework and Protection Against	st Erosion			
25.01	Stone Pitching				
a	Stone pitching: Wired and grouted stone pitching (total thickness 250 mm)	m2	120.00		
25.03 Stone Masonry walls	Cement-mortared stone walls	m3	15.00		
25.04 Interlocking blocks	Interlocking blocks for walkway, 200x100x80mm thick, min. strength 30N/mm2 (Mpa) including well graded 50mm sand bedding	m2	12,996.00		

SERIES 3000	EARTHWORKS AND PAVEMENT LAY	ERS OF G	RAVEL OR	CRUSHED STON	NE .	
3100	Clearing, Grubbing And Removal Of Tops	soil				
31.01	Clearing, grubbing and removal of topsoil	Clearing, grubbing and removal of topsoil				
a	Clearing and grubbing	ha	4.55			
b	Removal of topsoil	m3	6,823.05			
31.02	Removal and grubbing of large trees and to	ree stumps		•		
a	Girth exceeding 1.0 m up to up including 2.0 m	No	20.00			
b	Girth exceeding 2.0 m up to up including 3.0 m	No	20.00			
c	Girth exceeding 3.0 m	No	20.00			
3600	Selecting and Utilizing Material From Born	row Pits an	d Cuttings			
36.01	Excavations:					
a	Common excavation to spoil	m3	15,273.49			
b	Rock excavation	m3	12.00			
36.02	Fill and improved subgrade layers					
a	Improved subgrade layer as specified in the Drawings to require minimum G15 quality material	m3	6,823.05			
b	Improved subgrade layer as specified in the Drawings to require minimum G7 quality material	m3	14,621.86			
С	Fill or improved subgrade layer using rock fill	m3	6.00			
3700	Pavement Layers of Natural Gravel Mater	ials	,	,		
37.02	Natural Gravel for Sub-base Course					
a	Natural Gravel Class G45 for sidewalks	m3	1,949.44			
b	Natural Gravel Class G25 for lower subgrade	m3	4,873.60			
3800	STABILISATION			•		
38.02	Chemical stabilisation, payment for full co	cst of provi	ding:-			
a	Stabilized layer, material class C1, using approved borrow material class G25	m3	4,873.60			
38.03	Chemical stabiliser agent			•		
a	Ordinary Portland Cement	Tonne(t)	194.94			
SERIES 4000	BITUMINOUS LAYERS AND SEALS					
4100	Prime and Curing Membrane					
41.01	Prime Coat					
a	MC-70 Cut-back bitumen including blinding material	Litres	22,743.49			
4200	Asphalt Concrete Surfacing					
42.02 (a)	Asphalt Concrete Surfacing (AC14) [Using 60/70 Penetration Grade Bitumen and 14mm Maximum Size of Aggregates]	m3	1,624.53			
(b)	Bitumen for Asphalt Concrete Surfacing: [60/70 penetration grade bitumen]	Tonnes(t)	136.46			

SERIES 5000	ANCILLARY ROADWORKS				
5100	Marker and Kilometer Posts				
51.01	Marker posts:				
a	Road Reserve Marker Post	No	32.00		
b	Concrete Edge Marker Posts	No	64.00		
51.03 Concrete Bollards	Construct concrete bollards 300x300mm	No	50.00		
5400	Road Signs				
a	Road Signs (Warning, regulatory and Information) Circular Regulatory diameter 900mm	No	60.00		
b	Rectangular Regulatory, height 600mm X width 450mm	No	40.00		
С	Triangular Regulatory and warning: side length 900	No	40.00		
5500	Road Markings		1	,	
55.01	Road Markings Paint				
a	Thermo-Plastic Road-marking material including setting out and pre-marking the lines: Centre lines marking, broken or unbroken, 100mm wide	m	6,300.00		
b	Stop lines, 400mm wide	m	100.00		
С	White lettering and symbols	m2	240.00		
d	Yellow lettering and symbols	m2	240.00		
e	Traffic-island markings (white/yellow)	m2	240.00		
g	Pedestrian crossing lines, 500mm wide	m	384.00		
h	Preformed Thermoplastic painting applied at junctions, rumble strips before pedestrian crossings	m	360.00		
SERIES 8000	STREET LIGHTS	•			
8001	Street Lights				
81.01 Solar Panel	Supply, Install, Test and Commission by a reputable sub-contractor approved by the Employer of Solar Type Street Lighting as detailed in the Drawings and Specifications	PS	1.00	720000000	720,000,000.00
(b)	Allow for contractor's overhead and profits as a percentage of above	%			
	Part B: Recreational	Park			
BILL No 3	MEASURED WORKS				
ELEMENT No.1	SUBSTRUCTURE (ALL PROVISIONAL)			·
1	Excavation and Earthworks;				
A	Clear site of small bushes, shrubs, undergrowth, and the like and grub up their roots	M2	5,092.00		
В	Excavate oversite to remove top soil average 150 mm, cart away and depisit away from site.	M2	5,092.00		
С	"Earthwork in excavation using	M3	2,914.00		

	manpower/machine in all kind of soil for foundation trenches of pit, raft etc. including the cost of dressing of sides, ramming of bottom as per drawing, specification & approval of engineer."				
DISPOSAL	Earth back filling well rammed and consolidated around the foundation	M3	3,146.00		
D- ii	Load, wheel and cart away surplus excavated material from site.	m3	162.00		
3	Planking and strutting.				
A	Allow for provision and subsequent removal of planking and strutting to uphold and maintain all faces of excavations.	Lumpsum	1.00		
Disposal of water	Allow for keeping excavations the site and excavations free of surface water (except spring or running water) by bailing, pumping or other means.	Lumpsum	1.00		
4	Hardcore				
A	150 mm thick well rammed and compacted bed under floors blinded with 25 mm thick murram or quarry dust.	M2	2,211.00		
B- Imported Granular fill materials	Selected approved backilling well rammed and consolideted layers to make up levels under floors	m3	885.00		
B- ii	Sand filling worksto make up levels under floors	m2	2,211.00		
5	Soil sterilization:				
A	Chemical anti-termite treatment, excuted complete by an approved specialist under a ten-year guarantee, to surfaces of hardcore.	M2	2,211.00		
В	Backfilling, one side of wall foundations and the like at the rate of 8 litres per cubic metres.	M	737.00		
6	Damp Proof Membrane	1			
A	Cabrodamp or equal and approved damp- proof membrane, laid over blinded hardcore(measured separately) with 300 side and end laps (measured net-allow for laps)	M2	2,211.00		
7	CONCRETE WORK:				
	Plain insitu concrete grade '15'				
A	Plain In-situ Concrete; Grade "15" norminal mix 1:3:6 using Ordinary Portland Cement (OPC), sand and coarse aggregates of 25 mm Concrete M10	M3	16.00		
	Plain insitu concrete grade '20'		-		
A	In-situ Concrete; Plain, Grade "20" including vibrating around reinforcement Concrete M20	M3	22.00		
	Reinforced insitu concrete grade '25'; vibra	ated; includ	ing vibratin	g around ro	einforcements:
A	In-situ Concrete; Plain, Grade "25" including vibrating around reinforcement Concrete M25	M2	56.00		
	l .				1

В	Reinforced In-situ Concrete; Grade "25" including vibrating around reinforcement Foundation trenches to receive wall, column bases, foundation clumns, ground beams, columns and beams, staircase	M3	70.00	
8	REINFORCEMENTS:		,	
I	High tensile steel bar reinforcements with bends, hooks, tying wire, ordinary spacers			BS 4449:1969: including
A	Various Sizes	t	14.00	
9	Formwork:			1
	Vertical or battering surfaces			
A	To columns	M2	226.00	
В	To Beam	M2	160.00	
С	To Slab, Raft, Stairs, Rcc walls, Sill/lintel etc	M2	81.00	
10	WALLING			
	Solid concrete blocks to BS 6073 Type 'A' o 7N/sq mm; in cement mortar	dense agg	regate, average c	compressive strength
A	230mm Wall	M2	620.00	
ELEMENT No.9	ELECTRICAL INSTALLATIONS			
i	Supply and install the following:			
a - EXTERNAL LIGHTNING PROTECTION SYSTEM AS PER IS/IEC 62305-3	Supply, installation, testing, and commissioning of ceiling, wall and Exhaust fans complete with all necessary accessories, including suspension rods, brackets, and wiring, as per the approved drawings and specifications. The fans shall be of IEC/BS/IS standard. The fans should have a high-efficiency motor, corrosion-resistant blades, and speed control options. Each fan shall be supplied with appropriate mounting kits and should be installed and tested in compliance with IEC standards and the project's electrical requirements. The fans shall be certified for CE, RoHS, and ISI marking, ensuring high quality and safety. Supply, installation, testing & commissioning of 8mm Aluminium Solid Round Conductor for building terrace as a air terminal to meet the requirements of IS/IEC 62305 and IEC 62561-2.	m	50.00	
b	Supply, installation, testing & commissioning of Parapet conductor holder for fixing 8mm Aluminium conductor on the parapet surface to meet the requirement of IS/IEC - 62305	No	10.00	
d	Supply, installation, testing & commissioning of Straight conductor connector for interconnecting 8mm Aluminum conductor to meet the requirement of IEC 62305. Tested for Electrical, Mechanical and chemical as per IEC 62561.	No No	3.00	
u	Supply, installation, testing &	INO	3.00	

e	commissioning of suitable Stainless Steel cross connector for 8- 10 mm round AL conductor to meet the requirement of IS/IEC - 62305. Supply, installation, testing & commissioning of 3 metre Vertical Air terminal of dia 16-10 mm with Complete Support of Concrete Base (370mm dia) and Air Terminal Conductor joining Clip selected as per angle of protection chart to meet the requirement of IS/IEC 62305. Tested for Electrical, Mechanical and Chemical as per IEC 62561. Vertical Air Terminal (VAT 3) with mounting accessories on flat surface (includes - VAT 3 + interception tip + Base support stone + air terminal joining clip	No	1.00	
f	Supply, installation, testing & commissioning of conductor holder for fixing the (wall) 8 mm Aluminium down conductor to meet the requirement of IEC - 62305	No	11.00	
g	Supply, installation, testing & commissioning of Test Joint with enclosure suitable connector for 8 mm round Al. conductor & 10 mm round copper coated conductor to meet the requirement of IEC - 62305.	No	2.00	
SECURITY CAMERA a)	Supply, installation, testing, and commissioning of internal security cameras, including high-definition cameras (minimum 1080p resolution) with night vision, motion detection, and wide dynamic range (WDR) features, along with suitable mounting brackets, cabling (Cat6 or RG59 with power), connectors, and all necessary accessories. The cameras shall be housed in aesthetically designed enclosures suitable for indoor use and shall comply with IEC, BS, and IS standards, ensuring seamless integration with the central monitoring system as per project specifications.	No	13.00	
EXTERNAL SOLAR LIGHTING SYSTEM	Supply, installation, testing, and commissioning of 80W all-in-one solar street light, including a solar panel with 18V, 80-100W high-efficiency monocrystalline silicon, designed for a 25-year lifespan. The system includes a high-performance LiFePO4 battery (3.2V, 120Ah, 384Wh) with a lifespan of 6-8 years, ensuring reliable performance. The light fixture features a smart PWM or MPPT controller for optimal energy management and an LED module with a lifetime of ≥50,000 hours. The color temperature range is 4000K-6500K, 11200-12600 lumens suitable for outdoor environments. The mounting	Set	15.00	

	height of the pole shall be 9 meters, with the pole structure made of durable aluminum alloy. The system must comply with ISO, CE (EMC & LVD), RoHS, and IP65 standards. All components and certificates shall meet international quality and safety standards.			
LED FLOOD LIGHT FOR BASKETBALL COURT	Supply, installation, testing and commissioning of LED Floodlight with system power consumption of the following wattage ratings. Housing made of die cast aluminium for efficient thermal management, sturdiness & corrosion resistance. SS (Stainless Steel) Hardware, silicon gasket for IP66 protection, IK10 rated and operating ambient temperature of 10°C to +45°C. Built-in, IP 67 potted electronic LED driver with APFC, 140-270V operating voltage, PF≥0.95, THD ≤10%, Surge Voltage Protection up to 10 kV With Built In SPD, other safety test as per IS 15885 Part-2/Sec 13 and CISPR 15 complied. High efficiency long life LED module mounted on MCPCB with average life shall be L70 B50 50000 hrs, LED efficiency>145 LPW, system efficiency ≥ 120 LPW, CRI>70 and viewing angle of 120deg for better uniformity. UV Stabilized symmetrical distribution polycarbonate lens. Tempered protective toughened glass 4 mm, thermal shock and impact resistant (IK-07) fixed to the housing with aluminium frame and SS screws. Wall or surface mounting using adjustable MS cradle of thickness 4 mm with SS angular dial is provided with the fixture for precise angular mounting of luminaire. LM 79 report as tested in NABL certified lab & LM 80 report from LED chip manufacturers should have in-house facility accredited by NABL & any Government certified agency &	No	4.00	

	Design (Development Continue				
	Design & Development facility certified by ISO 9001:2008. Housing with supplier word				
	mark /name shall be Engraved / Embossing on the die-cast housing/ Body part. Warranty of 5 Years against any				
	manufacturing defect working under standard electrical conditions. 200W LED Flood light with 30 deg beam angle				
ii	Ditto; 250W LED Flood light with 30 deg beam angle	No	27.00		
MAST POLE	"Fabrication, supply, installation, testing, and commissioning of a 12-meter motorized control mast system, including a head frame designed to accommodate 4 units of 200W luminaires. The system must include a lightning arrester and a chemical rod earthing set, and must be suitable for wind velocities up to 50 meters per second. The total weight of the high mast, including the head frame, shall be a minimum of 1350 kg. The complete system shall be supplied with all necessary accessories such as foundation bolts, anchor plates, etc., as per the drawings, specifications (technical data sheet), and instructions provided. Approved makes for the mast system."	No	1.00		
ii	"Fabrication, supply, installation, testing, and commissioning of a 12-meter motorized control mast system, including a head frame designed to accommodate 2 units of 250W luminaires. The system must include a lightning arrester and a chemical rod earthing set, and must be suitable for wind velocities up to 50 meters per second. The total weight of the high mast, including the head frame, shall be a minimum of 1350 kg. The complete system shall be supplied with all necessary accessories such as foundation bolts, anchor plates, etc., as per the drawings, specifications (technical data sheet), and instructions provided. Approved makes for the mast system."	No	8.00		
iii	"Fabrication, supply, installation, testing, and commissioning of a 12-meter motorized control mast system, including a head frame designed to accommodate 3 units of 250W luminaires. The system must include a lightning arrester and a chemical rod earthing set, and must be suitable for wind velocities up to 50 meters per second. The total weight of the high mast, including the head frame, shall be a minimum of 1350 kg. The complete system shall be supplied with all necessary accessories such as foundation bolts, anchor plates, etc., as per the drawings, specifications (technical data	No	4.00		

	sheet), and instructions provided. Approved makes for the mast system. "			
EXTERNAL FEEDER PANEL FOR MAST LIGHT.	"Supply, Installation, Testing and Commissioning of IP 66 Feeder Panel for Mast Light. Incomer: 40 Amp 4P MCB – 1 no. Outgoing: 10 Amp SP MCB – 14 nos 40 Amp 4P Contactor – 7 nos ON Time Delay Relay - 7 nos 6 A SP MCB For Aviation Light -1 no 10 Amp 4P MCB For Man rider motor - 1 no 10A SP MCB - 2 Nos with 2 nos. 6A 6 pin power sockets 16 A 4P RCCB 30 mA - 86 nos With Overload RElay, Push Botton, Indicator, MF Unit, "	Set	2.00	
ii	"Supply, Installation, Testing and Commissioning of IP 66 Feeder Panel for Mast Light. Incomer: 32 Amp 4P MCB – 1 no. Outgoing: 10 Amp SP MCB – 9 nos 32 Amp 4P Contactor – 7 nos ON Time Delay Relay - 7 nos 6 A SP MCB For Aviation Light -1 no 10 Amp 4P MCB For Man rider motor - 1 no 10A SP MCB - 2 Nos with 2 nos. 6A 6 pin power sockets 16 A 4P RCCB 30 mA - 86 nos With Overload RElay, Push Botton, Indicator, MF Unit, "	Set	1.00	
EXTERNAL (OUTDOOR) LIGHTING SYSTEM S	EXTERNAL (OUTDOOR) LIGHTING SYSTEM Supply, installation, Testing and comissioning of 7 - 9 W Anthracite COB Garden Spike light with Aluminium Housing outdoor ambient lighting, omni directional IP 65 protection.luminaire efficacy 100 lm/W, 3000 to 4000 K, CRI >80,	No	20.00	
ii	"Supply, installation, testing, and commissioning of a 4-meter cast iron pole with a 30W LED lamp post top. The pole must be a heavy-duty design crafted from cast iron and thick rolled steel with Base Plate. It should undergo surface preparation through shot or grit blasting, followed by an electrostatically applied UV-stabilized pure polyester powder coating finish in three layers. All external screws must be made of stainless steel, and the pole should have a protection class of IP65. Lamp should be CCT 4000K, CRI>85, luminaire efficacy 100 lm/W with constant current isolated driver with phase to phase, over voltage, thermal, short circuit protection, burning hours >50000 Hrs, PF>0.95, Voltage range: 100-300Vac, THD<10% Selection of Fixtures as per client and site engineer."	No	51.00	
iii	Supply, installation, testing, and commissioning of IP66-rated 15-Watt foot light with robust aluminum die-cast housing, designed to fit standard one-brick size. The luminaire features high-efficiency LED technology, providing uniform illumination with a durable, weatherproof construction suitable for outdoor applications. Includes necessary mounting accessories and wiring	No	92.00	

	as per approved specifications.				
iv	Supply, installation, testing, and commissioning of IP66-rated 15-Watt bollard light with a height of 1.2 meters, featuring a robust aluminum housing and high-efficiency LED technology for uniform illumination. The luminaire is designed for outdoor applications with weatherproof and corrosion-resistant construction, complete with necessary mounting accessories and wiring as per approved specifications.	No	10.00		
iv- External Feeder Panel For outdoor Light. "	External Feeder Panel For outdoor Light. "Supply, Installation, Testing and Commissioning of IP 66 Feeder Panel Incomer: 32 Amp 4P MCB – 1 no. Outgoing: 32 Amp 4P Contactor – 1 no Selector switch scope for auto and manual mode – 1 no Astronomical Timer Switch – 1 no DP RCCB 30 mA – 3 No. 6 A-10A MCB – 10 No."	Set	1.00		
ii	"Supply, Installation, Testing and Commissioning of IP 66 Feeder Panel for Fountain Type 2. Incomer: 32 Amp 4P MCB – 1 no. Outgoing: 32 Amp 4P Contactor – 1 no Selector switch scope for auto and manual mode – 1 no Astronomical Timer Switch – 1 no DP RCCB 30 mA – 3 No. 6 A-10A MCB – 8 No."	Set	1.00		
11 KV HV CABLE / HT CABLES & LT CONTROL CABLES	70 SQMM 3 Core 11 KV HT XLPE Aluminium Armored Cable.	m	60.00		
TRANSFORMER WORKS	"Supply, installation, testing & commissioning of 100 kVA, 11 kV/400 V, ONAN (Oil Natural Air Natural) cooling type, 3-phase, 50 Hz, copper-wound transformer with following accessories. a. 2 nos. 11 mtr pole with H and V chanel with vertical support b. Metering unit Tower set with Lighting arrestor and drop-out fuse channels - 1 set c. 11 kV 3 pole Lighting arrester - 1 set d. 11 kV pin Insulator e. 11 kV disc insulator f. 11 kV 3-pole DO fuse g. XLPE cable head joint kit - 1 set h. Earthing set - 3 set i. 4"" dia. GI Pipe - 1 set j. Different size cable socket, nut bolts and other small materials -1 set k. 30/5 or 25/5 metering unit - 1 set 1. TOD Meter - 1 set m. TOD Meter Box - 1 set "	Set	1.00		
ELEMENT No. 14	FINISHING				
a)	INTERNAL FINISHINGS				
i)	Floor finish: (Tiles, slab or block finishings	5)			
a)	Porcelain Tiles	T		Т	
a	Cement and sand screed (1:3) steel trowelled to a smooth floor finish laid on concrete	M2	60.00		
	bed,internally. 40mm thick screed to floor				

	floors, wall in true line & level including curing as per drawing, specification and instructions of engineer all complete. Cement slarry Generally to floor surfaces			
ii)	Wall finish:			
a)	Internal Plastering			
A	Plaster;12.5mm first coat of cement and sand (1:3);3mm second coat of cement and lime putty(1:5);steel trowelled to smooth: 15mm two coat work;to concrete or blockwork base;generally to walls, internally and externally	M2	721.00	
ELEMENT No. 15	PAINTING AND DECORATING			
a)	INTERNAL WORK:			
A	Painting, Internal work, three coats, silk acrylic emulsion paint, plaster surface Walls and Ceiling generally	M2	81.00	
b)	EXTERNAL WORK:			
i)	External Painting	,		
A	Painting, External work, three coats weather guard paint; cement render surfaces Walls and Ceiling generally	M2	601.00	
STEEL SURFACES PAINTING	Prepare and apply two or more coats of Synthetic Enamel Paint over timber/iron surface including one coat of primer to give an even and uniform shade as per drawing, specification and instrucitons. Gerally to steel surfaces	M2	260.00	
METAL WORKS	Supplying, fabricating and fixing in position of metal related works by connecting plate, angle iron, MS plate, and making metal stair case, MS gate, gratings, grill etc. including necessary hole cutting, grinding, welding/bolting red oxide paint with all necessary fixtures as per drawing specification and instruction of engineer all complete.	Kg	11,440.00	
KERBSTONE WORKS	Precast kerbs as shown in the drawings inclusive of bedding, haunching and form work and all incidentals 200×380 (Concrete Class 30/20) Kerbstones at footpath	m	430.00	
INTERLOCKING BLOCKS	Providing and laying 70 mm thick heavy duty interlocking blocks over 50mm thick crusher dust along line and level as per drawing, specification and approval of engineer all complete. Interlocking blocks for walkway, 200x100x80mm thick, min. strength 30N/mm2 (Mpa) including well graded 30mm sand bedding	M2	510.00	
PLANTATION WORKS	Providing and planting shrubs and flower Plants as per drawing ,specification and approval of engineer all complete.	No	400.00	
b	Providing and planting trees as per drawing, specification and approval of engineer all complete.	No	20.00	

С	Providing and laying grass turfing as per drawing, specification and approval of engineer all complete. Grass Turfing	M2	2,000.00		
	Part B: Amphithea	tre			
BILL No 3	MEASURED WORKS				
ELEMENT No.1	SUBSTRUCTURE (ALL PROVISIONAL))			
1	Excavation and Earthworks;				
a	"Earthwork in excavation using manpower/machine in all kind of soil for foundation trenches of pit, raft etc. including the cost of dressing of sides, ramming of bottom as per drawing, specification & approval of engineer."	M3	290.00		
b- Disposal	Earth back filling well rammed and consolidated around the foundation	m3	218.00		
b- ii	Load, wheel and cart away surplus excavated material from site.	m3	184.00		
2	Disposal of water:		'		
A	Allow for keeping excavations the site and excavations free of surface water (except spring or running water) by bailing, pumping or other means.	Lumpsum	1.00		
3	Planking and strutting.			,	
A	Allow for provision and subsequent removal of planking and strutting to uphold and maintain all faces of excavations.	Lumpsum	1.00		
4	Hardcore		-		
A	150 mm thick well rammed and compacted bed under floors blinded with 25 mm thick murram or quarry dust.	M2	215.00		
B- Imported Granular fill materials	Selected approved backilling well rammed and consolideted layers to make up levels under floors	m3	86.00		
B- ii	Sand filling worksto make up levels under floors	m2	215.00		
5	Soil sterilization:				
A	Chemical anti-termite treatment, excuted complete by an approved specialist under a ten-year guarantee, to surfaces of hardcore.	M2	215.00		
В	Backfilling, one side of wall foundations and the like at the rate of 8 litres per cubic metres.	m	72.00		
6	Damp Proof Membrane			,	
A	Cabrodamp or equal and approved damp- proof membrane, laid over blinded hardcore(measured separately) with 300 side and end laps (measured net-allow for laps)	M2	215.00		
7	CONCRETE WORK:				
	Plain insitu concrete grade '20'	,		,	
A	Concrete M20.	M3	184.00		

8	REINFORCEMENTS:				
I	High tensile steel bar reinforcements with bends, hooks, tying wire, ordinary spacers			to BS 4449:	1969: including
A	Various sizes	t	30.00		
ELEMENT No. 14	FINISHING				
b)	EXTERNAL FINISHINGS				
i)	Floor finish: (Tiles, slab or block finishing	s).			
A- Cement and sand screed (1:3) steel trowelled to a smooth floor finish laid on concrete bed,internally.	38mm thick screed to floor	M2	220.00		
B- Providing, mixing, laying cement sand punning with 1:1 cement sand mortar on floors, wall in true line & level including curing as per drawing, specification and instructions of engineer all complete.	Cement slarry Generally to floor surfaces	M2	220.00		
	PART E: OFFICE BUILDING- Prime (Cost and P	Provisional Sur	n	
BILL No 2	PRIME COST AND PROVISIONAL SUN	AS			
PC 1	PRIME COST SUMS				
	Prime Cost Sum for works to be executed	by Local A	Authority or P	ublic Under	takings
A - Electricity Connection	Provide for connection of electrical installation to high tension cable by TANESCO including Builders work for Community facilities as per Suprevising Engineers Instructions.	Ps	1.00	3500000	3,500,000.00
В	Profit and overhead	%			
С	Contractors general attendance.	%			
D - Domestic water Connection	Provide for water connection to water distribution pipe by DAWASA including meter Chamber and installations for Community facilities as per Suprevising Engineers Instructions.	PS	1.00	3500000	3,500,000.00
Е	Profit and overhead	%			
F	Contractors general attendance.	%			
G - Fire Alarm Installations	Allow for fire alarm and detection system installations by nominated contractor as per Engineer's design and specification	PS	1.00	20384500	20,384,500.00
Н	Profit and overhead	%			
J	Contractors general attendance.	%			
PC 2	PROVISIONAL SUMS	-		l	
	The following Provisional sums are for the defined or detailed during the preparation in part at the discretion of the Architects.				•
A	PROVISIONAL SUMS; PROVIDE THE FOLLOWING SUMS FOR WORK OR COSTS WHICH CANNOT BE ENTIRELY	PS	1.00	6500000	6,500,000.00

	FORESEEN, DEFINED OR DETAILED Signage and Signwriting				
В	Fittings and Fixtures	PS	1.00	40000000	40,000,000.00
С	Provide for two number white boards	PS	1.00	3000000	3,000,000.00
PART C:	MARKET - INTERNAL ROAD WORKS (I	ROAD 1,2,	3,4,5&Weste	ern Side Roa	d)
SERIES 2000	DRAINAGE				
Section 2100	Drains				
21.01	Excavation for Open Drains				
a	Excavating soft material situated within the following depth ranges below the surface level: 0.5 m up to 1.5 m	m3	275.00		
Series 2300	Concrete Kerbing, Concrete Channelling, Open Drains	Open Conc	rete Chutes a	and Concrete	Lining for
23.01	Concrete kerbing				
a	Concrete kerbing (indicated for cast in situ concrete): Precast kerbs as shown in the drawings inclusive of bedding, haunching and form work and all incidentals 200×380 (Concrete Class 30/20)	m	1,287.00		
23.08	Concrete lining for open drains as shown o	n the draw	ings		
a	Cast in situ concrete lining (class 20/15 for Plain concrete kerbs sides) including surface finish class U2 and contraction joints at 5mc/ct	m3	34.00		
b	Cast in situ concrete lining (class 25/20 for reinforced concrete lined drains) including surface finish class U2 and contraction joints at 5mc/ct	m3	65.00		
23.12	STEEL REINFORCEMENT			<u> </u>	
a	16mm dia rod	Tonnes	2.00		
b	Angle (50*30*6)	Tonnes (t)	1.00		
c - HDPE Pipes	110mm dia-6kg/sqcm	m	173.00		
d - SIDE BRICKS/BLOCKWORK	Blockwork; solid concrete blocks; B.S.6073 Type A, compresive strength 3.5 N/sq.mm in cement mortar(1:4) Drains brick works	m3	28.00		
e	Ditto; Flat Brick Soling	m2	12.00		
f - SIDE ROAD PAVEMENT	Interlocking blocks for work way Interlocking blocks for walkway, 200x100x80mm thick, min. strength 30N/mm2 (Mpa) including well graded 30mm sand bedding	m2	2,058.00		
g - FINISHINGS	Plaster;17.0mm first coat of cement and sand (1:3);3mm second coat of cement and lime putty(1:5); steel troweled to smooth: 12mm two coat work; to concrete or blockwork base; generally to walls, Inner vertical face and inner bottom face	m2	104.00		
SERIES 3000	EARTHWORKS AND PAVEMENT LAY	ERS OF G	RAVEL OR	CRUSHED	STONE
3600	Selecting and Utilizing Material From Born	row Pits ar	d Cuttings		

36.01	Excavations:			
a	Common excavation to stock pile as directed by engineer	m3	1,126.00	
36.02	Fill and improved subgrade layers			
a	Improved subgrade layer as specified in the Drawings to require minimum G3 quality material	m3	2,729.00	
b	Improved subgrade layer as specified in the Drawings to require minimum G15 quality material	m3	3,377.00	
3700	Pavement Layers of Natural Gravel Mater	ials		
37.02	Natural Gravel for Sub-base Course			
a	Natural Gravel Class G45	m3	676.00	
Section 3800: Stabilization	Chemical stabilisation, payment for full cost of providing: Stabilised layer, material class C2, using approved borrow material class G45	m3	507.00	
Chemical stabilizer agents:	Chemical stabilizer agents: Ordinary Portland Cement	Tonnes(t)	21.00	
SERIES 4000	BITUMINOUS LAYERS AND SEALS			
4100	Prime and Curing Membrane			
41.01	Prime Coat			
a	MC-70 Cut-back bitumen including blinding material	Litres	3,377.00	
b - Bituminous curing membrane:	Bitumen emulsion (30% bitumen) at 0.8L/m2	Litres	2,533.00	
c	Aggregate for blinding:	m3	169.00	
4200	Asphalt Concrete Surfacing			
42.02 a	Bituminous base course: Hot mix (200mm, SP 37.5)	m3	676.00	
b	Ditto; Bitumen for bituminous base course mixes (PG 70-16)	Tonnes (t)	63.00	
c - Asphalt concrete surfacing:	Virgin asphalt concrete for Wearing Course, Type SP-12.5, 50mm compacted thickness for mixed traffic lanes	m3	169.00	
d	Virgin asphalt concrete Binder Course Type SP-19, 80mm compacted thickness for mixed traffic lanes	m3	271.00	
е	Bitumen for Virgin asphalt concrete surfacing (PG 76-16)	Tonnes(t)	57.00	
f	Tack Coat of 57% stable grade bitumen emulsion (K-1-60), spread rate of 0.4 litres per square metre	Litres	2,027.00	
g	Active Filler: Cement	Tonnes (t)	45.00	
SERIES 5000	ANCILLARY ROADWORKS			
5500	Road Markings			
55.01	Road Markings Paint			
a	Thermo-Plastic Road-marking material	m2	264.00	

	including setting out and pre-marking the lines: Traffic-island markings (white/yellow)			
b	Ditto; Kerbs markings (white/yellow)	m2	491.00	
	PART C: MARKET - Exte	rnal Works		
SERIES 2000	DRAINAGE			
Section 2100	Drains			
21.01	Excavation for Open Drains			
a	Excavating soft material situated within the following depth ranges below the surface level: 0.5 m up to 1.5 m	m3	221.00	
b	Ditto; Exceeding 1.5m and up to 3.0m	m3	64.00	
С	Extra over subitem 21.01(a) and (b) for excavation in rock as defined in Clause 3603, irrespective of depth	m3	30.00	
22.01	Excavation			•
i	Excavation of soft material situated within the following depth ranges below the surface level 0.5m to 1.5m	m3	88.00	
ii	Exceeding 1.5 m and up to 3.0 m	m3	43.00	
b	Extra over subitem 22.01(a) for excavation in rock as defined in Clause 3603, irrespective of depth	m3	5.00	
22.02	Backfilling			,
i	Using excavated material	m3	103.00	
ii	Using imported selected material	m3	76.00	
22.03	Concrete Pipe Culverts on Class A bedding	g		
i	On Class A Bedding 1/900mm diameter Concrete Class 20	m	50.00	
22.07	Cast in situ concrete and formwork			
i	In Class A bedding, screeds and the encasing for pipes including formwork (Class 20/19 concrete)	m3	7.20	
ii	In Class 25/19 inlet and outlet structures, catchpits, manholes, thrust and anchor blocks, including formwork and Class U2 surface finish	m3	43.00	
22.10	Steel Reinforcement			
i	(b)High-tensile steel bars (for inlet and outlet structures)	Tonnes	6.00	
22.23	Service Ducts			
a	Provide and construct service ducts Provide & construct service ducts using Ordinary pipes (mPVC 300 mm dia.)	m	50.00	
22.25 Hand Excavation	22.25 Hand Excavation to determine the positions of existing services Hand excavation to determine the position of existing services (Provisional)	m3	300.00	
Series 2300	Concrete Kerbing, Concrete Channelling, Open Drains)pen Conci	rete Chutes and	Concrete Lining for

23.01	Concrete kerbing				
a	Concrete Kerbing Class 30/19 raised Krebs placed in concrete Class 30/19 as per drawings including Hauling	m	1,025.00		
23.05	Inlet and outlet for concrete chutes and slo	pe drains			
a	200mm thick Vehicular Access Slabs Class 25/19 as per drawings or as instructed by the Engineer	m2	50.00		
b	150mm thick Access Slabs Class 25/19 as per drawings or as instructed by the Engineer	m2	100.00		
c	100mm thick Access Slabs Class 25/19 as per drawings or as instructed by the Engineer	m2	100.00		
d	75mm thick Access Slabs Class 25/19 as per drawings or as instructed by the Engineer	m2	500.00		
23.07 Trimming of Excavation	Trimming of Excavation for Concrete Lined Drains In soft material as defined in Clause 3603	m2	892.00		
23.08	Concrete lining for open drains as shown o	n the draw	ings		
a	Cast in situ concrete lining Grade 20 to drains with Class U2 surface finish	m3	100.00		
23.12	STEEL REINFORCEMENT				
a	Welded steel fabric A142 for drains	Tonnes	8.00		
Section 2500	Pitching, Stonework and Protection Against	st Erosion			•
25.01	Stone Pitching				
a	Grouted stone pitching, 200 mm thick	m2	50.00		
25.04 Concrete Pitching and block paving	(i). (200x100x60mm) 25Mpa Prefabricated concrete paving blocks for sidewalk pavement including 30mm Sand capping	m2	2,372.00		
(ii).	(200x100x80mm) 35Mpa Prefabricated concrete paving blocks for vehicular areas including 30mm Sand capping	m2	639.00		
SERIES 3000	EARTHWORKS AND PAVEMENT LAY	ERS OF G	RAVEL OR	CRUSHED	STONE
3100	Clearing, Grubbing And Removal Of Tops	oil			
31.01	Clearing, grubbing and removal of topsoil				
a	Clearing and grubbing	ha	2.00		
b	Removal of topsoil	m3	891.00		
31.02	Removal and grubbing of large trees and to	ree stumps	-		
a	Girth exceeding 1.0 m up to including 3.0 m	No	3.00		
3600	Selecting and Utilizing Material From Born	row Pits an	d Cuttings		
İ					
36.01	Excavations:				
36.01 a	Excavations: Common excavation to spoil (Material other than topsoil excavated from side drains and existing/new roadway which is not suitable for fill)	m3	712.00		
	Common excavation to spoil (Material other than topsoil excavated from side drains and existing/new roadway which is not suitable	m3	712.00		

a	Improved subgrade layer as specified in the Drawings to require G15 quality material as minimum	m3	542.00		
b	Improved subgrade layer as specified in the Drawings to require G7 quality material as minimum	m3	542.00		
С	Fill as specified in the Drawings to require G3 quality material as minimum	m3	1,626.00		
3700	Pavement Layers of Natural Gravel Mater	ials			
37.02	Natural Gravel for Sub-base Course				
a	Natural Gravel Class G45	m3	463.00		
3800	STABILISATION	-	-	ļ.	
38.02	Chemical stabilisation, payment for full co	cst of provi	ding:-		
a	Stabilised Layer, Material Class C1 (200mm thick subbase)	m3	542.00		
38.03	Chemical stabiliser agent		'		
a	Ordinary portland cement (for subbase)	Tonne(t)	25.00		
3900	CRUSHED AGGREGATE BASE COURS	E		I.	
39.01	Crushed aggregate for base course:				
a	Crushed Aggregate Base, Class CRR	m3	497.00		
	150mm				
SERIES 5000	150mm ANCILLARY ROADWORKS				
SERIES 5000	ANCILLARY ROADWORKS				lementing
SERIES 5000 5400	ANCILLARY ROADWORKS Fence Supplying And Erecting New Fencing Mat				lementing
SERIES 5000 5400 53.02	ANCILLARY ROADWORKS Fence Supplying And Erecting New Fencing Material In Existing Fences Which Are Be Supplying and Erecting new fencing material; 230mm thick foundation wall, 250mm thick reinforced ground beam (12mm bars with 8mm links at 200c/c) and 150mm block thick wall including plastering	ing Repaire	ed Or Remov		olementing
SERIES 5000 5400 53.02 53.01	ANCILLARY ROADWORKS Fence Supplying And Erecting New Fencing Mat Material In Existing Fences Which Are Be Supplying and Erecting new fencing material; 230mm thick foundation wall, 250mm thick reinforced ground beam (12mm bars with 8mm links at 200c/c) and 150mm block thick wall including plastering and painting and front grills	ing Repaire	ed Or Remov		olementing
SERIES 5000 5400 53.02 53.01	Fence Supplying And Erecting New Fencing Mat Material In Existing Fences Which Are Be Supplying and Erecting new fencing material; 230mm thick foundation wall, 250mm thick reinforced ground beam (12mm bars with 8mm links at 200c/c) and 150mm block thick wall including plastering and painting and front grills Road Signs Road Signs with reflective sheeting (Standard Aluminium 2.0mm thick, area not exceeding 2.0m2) (a) Regulatory Signs	m Repaire	400.00		olementing
SERIES 5000 5400 53.02 5400 a	Fence Supplying And Erecting New Fencing Mat Material In Existing Fences Which Are Be Supplying and Erecting new fencing material; 230mm thick foundation wall, 250mm thick reinforced ground beam (12mm bars with 8mm links at 200c/c) and 150mm block thick wall including plastering and painting and front grills Road Signs Road Signs with reflective sheeting (Standard Aluminium 2.0mm thick, area not exceeding 2.0m2) (a) Regulatory Signs (600mm)	m No	400.00 8.00		olementing
SERIES 5000 5400 53.02 5400 a	Fence Supplying And Erecting New Fencing Mat Material In Existing Fences Which Are Be Supplying and Erecting new fencing material; 230mm thick foundation wall, 250mm thick reinforced ground beam (12mm bars with 8mm links at 200c/c) and 150mm block thick wall including plastering and painting and front grills Road Signs Road Signs with reflective sheeting (Standard Aluminium 2.0mm thick, area not exceeding 2.0m2) (a) Regulatory Signs (600mm) Warning Signs (600mm)	n No	8.00		olementing
SERIES 5000 5400 53.02 5400 a b c	Fence Supplying And Erecting New Fencing Mat Material In Existing Fences Which Are Be Supplying and Erecting new fencing material; 230mm thick foundation wall, 250mm thick reinforced ground beam (12mm bars with 8mm links at 200c/c) and 150mm block thick wall including plastering and painting and front grills Road Signs Road Signs with reflective sheeting (Standard Aluminium 2.0mm thick, area not exceeding 2.0m2) (a) Regulatory Signs (600mm) Warning Signs (600mm) Information Signs (0-1m²)	n No No No	8.00 5.00		plementing
SERIES 5000 5400 53.02 5400 a b c d	Fence Supplying And Erecting New Fencing Mat Material In Existing Fences Which Are Be Supplying and Erecting new fencing material; 230mm thick foundation wall, 250mm thick reinforced ground beam (12mm bars with 8mm links at 200c/c) and 150mm block thick wall including plastering and painting and front grills Road Signs Road Signs Road Signs with reflective sheeting (Standard Aluminium 2.0mm thick, area not exceeding 2.0m2) (a) Regulatory Signs (600mm) Warning Signs (600mm) Information Signs (0-1m²) Information Signs (1-2m²)	n No No No	8.00 5.00		olementing
\$ERIES 5000 5400 53.02 53.01 5400 a b c d 5500	Fence Supplying And Erecting New Fencing Material In Existing Fences Which Are Be Supplying and Erecting new fencing material; 230mm thick foundation wall, 250mm thick reinforced ground beam (12mm bars with 8mm links at 200c/c) and 150mm block thick wall including plastering and painting and front grills Road Signs Road Signs with reflective sheeting (Standard Aluminium 2.0mm thick, area not exceeding 2.0m2) (a) Regulatory Signs (600mm) Warning Signs (600mm) Information Signs (0-1m²) Information Signs (1-2m²) Road Markings	n No No No	8.00 5.00		olementing
SERIES 5000 5400 53.02 53.01 5400 a b c d 5500 55.01	Fence Supplying And Erecting New Fencing Material In Existing Fences Which Are Be Supplying and Erecting new fencing material; 230mm thick foundation wall, 250mm thick reinforced ground beam (12mm bars with 8mm links at 200c/c) and 150mm block thick wall including plastering and painting and front grills Road Signs Road Signs with reflective sheeting (Standard Aluminium 2.0mm thick, area not exceeding 2.0m2) (a) Regulatory Signs (600mm) Warning Signs (600mm) Information Signs (0-1m²) Information Signs (1-2m²) Road Markings Road Markings Paint 55.03 Thermo-Plastic Road Marking Material White unbroken road marking lines	n No No No No	8.00 5.00 10.00 3.00		olementing
SERIES 5000 5400 53.02 53.01 5400 a b c d 5500 55.01 a	Fence Supplying And Erecting New Fencing Material In Existing Fences Which Are Be Supplying and Erecting new fencing material; 230mm thick foundation wall, 250mm thick reinforced ground beam (12mm bars with 8mm links at 200c/c) and 150mm block thick wall including plastering and painting and front grills Road Signs Road Signs with reflective sheeting (Standard Aluminium 2.0mm thick, area not exceeding 2.0m2) (a) Regulatory Signs (600mm) Warning Signs (600mm) Information Signs (0-1m²) Information Signs (1-2m²) Road Markings Road Markings Paint 55.03 Thermo-Plastic Road Marking Material White unbroken road marking lines 100mm wide (2mm thick) Yellow acoustic road marking lines 150mm	n No No No no	8.00 5.00 100.00		olementing

Grids, Axle Weigh- Bridges and Street lights	Street Lights to be done by Specialized Sub-Contractor (approx. 15 numbers)				
b	Allow for contractor's overhead and profits as a percentage of above	%			
5700	Landscaping and Grassing	1		'	
57.03	Preparing areas for grassing				
a	(c) Topsoiling within the road reserve, where the following materials are used: (i) Topsoil obtained from within the road reserve or borrow areas	m3	30.00		
b	Ditto; (ii) Topsoil obtained from other sources	m3	40.00		
57.04 Grassing	Planting of grass cuttings (type of grass as instructed)	ha	0.50		
57.01 Trimming	(a) Machine trimming	m2	800.00		
(b)	Hand trimming	m2	400.00		
57.05 Watering grass	Watering, the grass weekly, when established by topsoiling only until the end of defect liability	Item	1.00		
57.09	Providing Trees and Shrubs				
a	(a) Providing the trees and shrubs (types as instructed)	No	40.00		
b	Planting and establishing: (i) Trees at 25m spacing at locations instructed by the Engineer	No	40.00		
С	Ditto; Shrubs at 25m spacing at locations instructed by the Engineer	No	40.00		
57.11 Weeding in grass	Weeding all grass-seeded areas and the grass weekly, when established by topsoiling only until the end of defect liability	ha	0.50		
	PART F: DAYWOR	RKS			
SERIES 9000	DAYWORK RATES				
1.00	Labour				
1.01	The rates entered in the schedule will be applicable to the resources employed under the instructions of the Engineer Foreman	Hrs	504.00		
1.02	Working Headman	Hrs	504.00		
1.03	Skilled Labour	Hrs	504.00		
1.04	Unskilled Labour	Hrs	504.00		
1.05	Driver	Hrs	504.00		
1.06	Operator	Hrs	504.00		
1.07	Surveyor	Hrs	504.00		
1.08	Technician	Hrs	504.00		
2.00	Material				
2.01	The rates entered in the schedule will be applicable to the resources employed under the instructions of the Engineer Ordinary Portland Cement	Ton	75.00		

2.02	Reinforcement Steel	Ton	35.00	
2.03	Coarse Aggregates for Concrete	m3	38.00	
2.04	Sand	m3	38.00	
2.05	Fine Aggregates for Concrete	m3	38.00	
2.06	Precast Pipe Culvert dia 900mm	m	75.00	
2.07	Precast Pipe Culvert dia 600mm	m	75.00	
2.08	Natural gravel G15	m3	125.00	
2.09	Gravel G45	m3	125.00	
2.10	Petrol	1	1,800.00	
2.11	Diesel	1	1,800.00	
2.12	Performance Grade Bitumen (PG 35/50)	1	1,250.00	
2.13	Cutback Bitumen MC 70	1	1,250.00	
3.00	Equipment			
3.01	The rates entered in the schedule will be applicable to the resources employed under the instructions of the Engineer Bulldozer	Hrs	72.00	
3.02	Wheel Loader	Hrs	72.00	
3.03	Motor Grader	Hrs	72.00	
3.04	Water bowser	Hrs	72.00	
3.05	Tiper truck (7 tonne and under)	Hrs	72.00	
3.06	Dump Truck (more than 7 ton Capacity)	Hrs	72.00	
3.07	Concrete mixer	Hrs	72.00	
3.08	Concrete vibrator	Hrs	72.00	
3.09	Pedestrian Roller	Hrs	72.00	
3.10	Pneumatic Tyred Roller	Hrs	72.00	
3.11	Pressure Bitumen Distributor	Hrs	72.00	
3.12	Excavator	Hrs	72.00	
3.13	Self Propelled vibrating roller	Hrs	72.00	
3.14	Mobile Crane (20 Tonnes)	Hrs	72.00	
	PART E: OFFICE BUILDING-	External	works	
BILL No 3	MEASURED WORKS			
ELEMENT No.1	SUBSTRUCTURE (ALL PROVISIONAL)		
1	Excavation and Earthworks ;			
SECTION No.1: LANDSCAPING PARKING AND WALKWAYS	Earthworks SITE PREPARATION Clear site vegetation; bushes, curb, undergrowth and general debris; grubbing up roots; filling in voids left by removal of roots with selected imported fill material	M2	378.00	
В	Excavation of top soil Excavate to remove vegetable soil; average 150mm thick deep and dispose materials away from site to a tip to be approved by the Engineer	M2	378.00	
D	Granular earthfilling class G15 well rammed and consolidated in 150mm layers to attain 98% maximum dry density	m3	56.70	

Е	Aggregate/Chipping to Parking Spaces 60mm thick 1/2" aggregate/chippings to parking areas well compacted To parking areas	m2	378.00	
F - Precast Concrete Kerbstones	Kerbs, splayed BS 340. bedding, jointing and pointing in Cement&Sand mortar (1:3) including all excavation, disposal & formwork "Precast concrete kerbs, in straight length, size 300 x 150mm, bedded and jointed in cement sand mortar (1:3) including 450 x 150 mm haunching one side with in situ concrete grade 20 with all necessary excavation, backfilling and removal of surplus material"	m	71.40	
Н	Ground Cover and Grass Excavate oversite preparing soil to receive approved manure	m2	173.25	
J	Planting of Pemba Grass, raking, levelling of selected light compaction to receive ground soil and cover, watering and applying manure.	m2	173.00	
K	Apply Diamonnium Phosphate Fertilizer to Plants	Kg	3.00	
SECTION No.2: BLOCK WALL FENCE	Site Clearance Clear site vegetation; bushes, curb, undergrowth and general debris; grubbing up roots; filling in voids left by removal of roots with selected imported fill material	m2	118.65	
b	Excavation and earthworks Excavate over site average 150mm deep to remove vegetable soil and remove from site	m2	118.65	
С	Excavate column pits commencing at stripped level, not exceeding 1.50 metres deep	m3	69.00	
d	Excavate foundation trench commencing at stripped level and not exceeding 1.50 metres deep.	m3	88.00	
e - CONCRETE WORKS	Plain insitu concrete grade '10' in 50mm Thick blinding	M2	46.00	
f	Reinforced concrete grade '25' including vibrating around reinforcements with fair surface finish in: Foundations footing	m3	17.00	
g	column bases	m3	13.82	
h	ground beams	m3	6.50	
j	columns	m3	6.60	
k	coping	m3	3.39	
L - High tensile twisted bars reinforcement	High tensile twisted bars reinforcement to BS 4449:1969: (Provisional) 12 mm Diameter bars	kg	1,449.00	
m	8mm Diameter bars, ditto	kg	1,397.00	
N- Formwork	Wrought formwork to: Vertical sides of column bases	m2	46.00	
p	Vertical sides of strip foundation in trenches	m2	48.00	
q	Vertical sides of columns	m2	114.82	
	l .	1	_	<u> </u>

r	Vertical sides of ground beam	m2	56.50				
S	Vertical sides of concrete framing	m2	1.00				
ELEMENT NO.4	WALLING.			·			
1	BLOCKWORK:						
I	Solid concrete blocks to BS 6073 Type 'A' dense aggregate, average compressive strength 7N/sq mm; in cement mortar:						
A	WALLING Solid concrete blocks to BS 2028 type 'A' bedded and jointed in cement and sand (1:4) mortar: 230mm Wall	m2	136.50				
В	150mm Wall	m2	264.00				
С	100mm thick 350mm wide insitu reinforced concrete coping to block wall; bull nose throated with 20mm radius	m	113.00				
Plastering	Plastering in two coats steel troweled to smooth finish 15mm thick to walls	m2	525.00				
b	15mm thick to ground beams	m2	56.50				
С	15mm thick to columns	m2	6.60				
d	15mm thick framing to fence walls	m2	5.00				
Painting	Prepare and apply one thinned coat and two full coats of weather guard paint To rendered walls	m2	525.00				
b	To rendered columns	m2	6.60				
С	To rendered frames of fence walls	m2	5.00				
Sundries	Render; cement and sand (1:3); trowelled 12mm thick; to plinth; to concrete or block work base	m2	135.50				
b	Prepare and apply three coats of black bituminous paint to rendered plinth beam externally	m2	135.50				
SECTION No.3: FLAG POSTS	Site preparation Site Clearance: Clear site of small trees bushes, shrubs, undergrowth and the like including grubbing up their roots and removing from site the resulting rubbish.	m2	14.00				
b	Excavate foundation trench commencing at stripped level and not exceeding 1.50 metres deep.	m3	13.00				
С	Backfilling of selected materials around foundations well rammed and consolidated.	m3	11.00				
d - Hardcore	100mm thick stone hardcore bed; leveled; compacted and sand blinded to receive polythene membrane; measured separately.	m2	5.00				
CONCRETE WORKS:	Plain in situ concrete grade '25'; 100mm thick Strip Foundations	m3	2.00				
b	100mm Thick; beds	m2	5.00				
BLOCKWORK	Solid concrete blocks to BS 2028 type 'A' bedded and jointed in cement and sand (1:4) mortar: 230mm Wall	m2	15.00				
MILD STEEL WORKS	Black pipes class "B" steel works welded fabrication and bolted on site connections	m	27.00				

	including fabricting, bolting together, hoisting and fixing into position including concrete foundations finishing and paintings			
	as per architects's details 75mm diameter Flag posts			
FINISHING	FINISHING Render; cement and sand (1:3); trowelled 12mm thick; to plinth; to concrete or block work base	m2	6.00	
b	Prepare and apply two coats of black bituminous paint on: Rendered surfaces to plinth	m2	6.00	
SECTION No.4: GUARD HUT	SITE PREPARATION Clear site of small trees bushes, shrubs, undergrowth and the like including grubbing up their roots and removing from site the resulting rubbish.	m2	7.50	
EXCAVATIONS AND EARTHWORKS	Excavate over site average 150mm deep to remove vegetable soil and remove from site	m2	7.50	
С	Excavate foundation trench commencing at stripped level and not exceeding 1.50 metres deep.	m3	9.92	
d	Backfilling of imported materials around foundations well rammed and consolidated.	m3	3.00	
е	Load up surplus excavated material and remove from site	m3	6.69	
Disposal of Water	Allow for keeping excavations free from water (except spring or running water) by pumping, baling or by other means necessary	Item	1.00	
Planking and Strutting	Allow for the provision and subsequent removal of planking and strutting to uphold and maintain all faces of excavations	Item	1.00	
HARDCORE	100mm Bed levelled, compacted to 98% MDD and blinded with 20mm thick layer of sand to receive polythene membrane (measured separately)	m2	4.73	
SOIL STERILIZATION	Treat top of hardcore with "Aldex 48" or other equal and approved anti-termite solution at the rate of 7.00 litres per square metre and strictly in accordance with manufacture's printed instructions.	m2	5.00	
b	Ditto to earth backfilling at a rate of 8.00 litres per linear metre per 300mm width x 210mm depth to one side of peripheral foundation wall	m	14.00	
CONCRETE WORK	Plain insitu concrete grade '10' in 50mm Thick blinding	m2	4.90	
b	Reinforced/Plain concrete grade '25' including vibrating around reinforcements with fair surface finish in: Foundations footing	m3	1.13	
С	Ground beams and step	m3	1.24	
d	100mm Thick bed	m2	6.50	
e	column footing	m3	5.00	

REINFORCEMENTS	High tensile twisted bars reinforcement to BS 4449:1969: (Provisional) 12mm Diameter bars	kg	47.50	
b	8mm Diameter bars	kg	28.50	
Formwork	Formwork Wrought formwork to: Vertical sides of strip foundation in trenches	m2	3.00	
b	Vertical sides of ground beam	m2	4.00	
С	Edges of bed over 75mm but not exceeding 150mm wide	m	7.00	
d	Vertical sides of columns bases	m2	4.00	
e	Vertical sides of columns	m2	2.00	
FOUNDATION WALLING	Solid concrete blocks to B.S. 6073; type A; 7.0N persquare millimetre average compressive strength; bedded and jointed in class (iii) mortar: 230mm Foundation wall	m2	9.00	
DAMP-PROOF MEMBRANES	500 Gauge polythene damp proof membrane laid over blinded hardcore with minimum of 150mm side laps	m2	8.25	
b	Hessian based bitumen damp proof course to BS 743 type 5A 230mm wide laid horizontally on blockwork	m	7.00	
Sundries	15mm Thick water proof plaster using water proof solution mixed with Cement and sand mortar to approved manufacturer ratio applied externally to plinth wall on concrete or blockwork base	m2	4.00	
b	Prepare and apply three coats of black bituminous paint to rendered plinth wall externally	m2	4.00	
FRAME	CONCRETE WORK Reinforced concrete grade '25' including vibrating around reinforcement Suspended Beams/Horizontal Beams, Columns and window shade	M3	1.41	
b	150mm thick Roof slab	m2	11.00	
С	150 x 50mm thick coping	m	9.50	
d	100mm thick parapet wall	m2	5.50	
REINFORCEMENTS	Fabric mesh reinforcements to BS 4483 ref. A 252 R8-200mm both directions laid in concrete bed	kg	27.00	
b	High tensile twisted bars reinforcement to BS 4449:1969: (Provisional) 16mm Diameter bars	kg	517.00	
С	Ditto; 8mm Diameter bars	kg	87.50	
Formwork	Formwork Wrought formwork to: Vertical sides of parapet wall	m2	5.50	
b	Sides and soffits of horizontal beams;	m2	7.00	
С	Vertical sides of columns;	m2	1.50	
d	Soffits of roof slab	m2	11.00	
e	Soffits of window shade	m2	1.50	
Frame walling	FRAME WALLING Blockwork; solid	m2	5.50	

concrete blocks: BS 6073 type A; compressive strength 4.0 Nisk, arm; in cement mortar (1.5); Note - Provide for Gal'svarized hoop in owal ties built into ulternate courses; for walls alvating RC columns (wall ties NDT in measured separately); 150mm thick walling Ditto: 230mm thick walling m 2 14.00 presst concrete grade "25" including hoisting to position and headding and pointing with cement mortar (1.4); 350mmx 75mm Cill weathered, throated and finished fair all round DOORS DOORS Panelled doors; Hardsword selected; comprised of 44 x; 125mm stiles, up and intermeduar ratis, 44 x; 180mm bottom rails; all once grooved; open panels infilled with 58mm thick moulated hardwood panel; tounged and grooved; incheding all plumed mouldings Sire 80x 2100mm high Frames and finishings 45 x; 145mm Transome to tryound 45 x; 145mm Transome		1	T	,	
c Precast concrete grade "25" including hoisting to position and bedding and pointing with cement mortar (14) \$50mmx 75mm Cill weathered, throated and finished fair all round DOORS DOORS Panelled doors; Hardwood selected; comprised of 44 x 125mm stiles, top and intermediate rails; 44 x 180mm bottom rails; all once grooved; open panels infilled with 38mm thick moulded hardwood panel; tounged and grooved; open panels infilled with 38mm thick moulded hardwood panel; tounged and grooved; including all planed mouldings Size 800 x 2100mm high Frames and finishings 45 x 145mm Frame with one labours, fixed to ground b 45 x 145mm Transome m 1.00 c 13 x 15mm Glazing beads m 2.50 d 20 x 50mm Moulded architrave m 6.00 ground mounts, plugged mould and proved fixed to hardwood with matching screws Two lever cylinder mortice lock Hafele Latchbolt "Satin chrome plated reversible" art no.911.50.788 complete with handle b Pairs of Butt Hinge 4"x3"x3mm SSS stainless steel satin d Half moon satin finish stainless steel door stopper cat no.937.52.070 e Flush bolts No 1.00 f Door closer No 1.00 ALUMINIUM Supply and fix composite window unit comprising of 6mm thick one way reflective glass panes on natural anodised aluminium framing, skiding or hinged and fixed casement including all accessories and ironmongery, cutting and prinning lugs and bedding frame in cement mortar and sealing surrounds with approved mastic to approved manificaturer's specification and as per architect drawings Window size 2300 x 1750mm high		compressive strength 4.0N/sq.mm; in cement mortar (1:3); Note - Provide for Galvanized hoop iron wall ties built into alternate courses for walls abuting RC columns (wall ties NOT measured separately) 150mm thick walling			
hoisting to position and bedding and pointing with cement mortar (1.4) 530mmx, 75mm Cill weathered, throated and finished fair all round DOORS DOORS Panelled doors; Hardwood selected; comprised of 44 x 125mm stiles, top and intermediate rails; 44 x 125mm stiles, top and intermediate rails; 44 x 125mm stiles, top and intermediate rails; 44 x 180mm bottom rails; all once grooved; open panels infilled with 38mm thick moulded hardwood panel; rounged and grooved; including all planted mouldings Size 800 x 2100mm high Frames and finishings 45 x 145mm Frame with one labours, fixed to ground b 45 x 145mm Glazing beads m 2.50 d 20 x 50mm Moulded architrave m 6.00 e Sawn hardwood third grade 25 x 100mm Grounds, plugged RON MONGERY Supply and fix the following ironnongery as No manufactured by "HAFELE" or other equal and approved fixed to hardwood with matching screws Two lever cylinder mortice lock Hafele Latchbolt "Safin chrome plated reversible" at no. 911, 50.788 complete with handle b Pairs of Butt Hinge 4"x3"x3mm SSS stainless steel satin c Half Cylinder mortice lock with thumbturn stainless steel satin d Half moon satin finish stainless steel door stopper cat no. 937, 52, 2070 e Flush bolts No 1.00 ALUMINIUM Supply and fix composite window unit comprising of fimm thick one way reflective glass panes on natural anodised aluminium framing, sliding or hinged and fixed casement including all accessories and ironnongery, cutting and pinning lugs and bedding frame in cement mortar and spane architect drawings Window size 2300 x 1750mm high	b	Ditto; 230mm thick walling	m2	14.00	
selected; comprised of 44 x 125mm stiles, top and intermediate rails; 44 x 180mm bottom rails; all once grooved; open panels infilled with 38mm thick moulded hardwood panel; tounged and grooved; including all planted mouldings Size 800 x 2100mm high Frames and finishings 45 x 145mm Frame with one labours, fixed to ground 45 x 145mm Transome mm 1.00 5	С	hoisting to position and bedding and pointing with cement mortar (1:4) 530mmx 75mm Cill weathered, throated and finished	m	2.50	
b 45 x 145mm Transome m 1.00 c 13 x 15mm Glazing beads m 2.50 d 20 x 50mm Moulded architrave m 6.00 e Sawn hardwood third grade 25 x 100mm Grounds, plugged m 6.00 l 1.00	DOORS	selected; comprised of 44 x 125mm stiles, top and intermediate rails; 44 x 180mm bottom rails; all once grooved; open panels infilled with 38mm thick moulded hardwood panel; tounged and grooved; including all	No	1.00	
c	Frames and finishings	·	m	6.00	
d 20 x 50mm Moulded architrave m 6.00 e Sawn hardwood third grade 25 x 100mm m 6.00 Grounds, plugged IRON MONGERY Supply and fix the following ironmongery as manufactured by "HAFELE" or other equal and approved fixed to hardwood with matching screws Two lever cylinder mortice lock Hafele Latchbolt "Satin chrome plated reversible" art no.911.50.788 complete with handle b Pairs of Butt Hinge 4"x3"x3mm SSS stainless steel satin c Half Cylinder mortice lock with thumbturn stainless steel satin d Haff moon satin finish stainless steel door stopper cat no.937.52.070 e Flush bolts No 1.00 f Door closer ALUMINIUM Supply and fix composite window unit comprising of 6mm thick one way reflective glass panes on natural anodised aluminium framing, sliding or hinged and fixed casement including all accessories and ironmongery, cutting and pinning lugs and bedding frame in cement mortar and sealing surrounds with approved mastic to approved manufacturer's specification and as per architect drawings Window size 2300 x 1750mm high	b	45 x 145mm Transome	m	1.00	
e Sawn hardwood third grade 25 x 100mm Grounds, plugged IRON MONGERY Supply and fix the following ironmongery as manufactured by "HAFELE" or other equal and approved fixed to hardwood with matching screws Two lever cylinder mortice lock Hafele Latchbolt "Satin chrome plated reversible" art no.911.50.788 complete with handle b Pairs of Butt Hinge 4"x3"x3mm SSS Prs 3.00 stainless steel satin c Half Cylinder mortice lock with thumbturn stainless steel satin d Half moon satin finish stainless steel door stopper cat no.937.52.070 e Flush bolts No 1.00 f Door closer No 1.00 ALUMINIUM Supply and fix composite window unit comprising of 6mm thick one way reflective glass panes on natural anodised aluminium framing, sliding or hinged and fixed casement including all accessories and ironmongery, cutting and pinning lugs and bedding frame in cement mortar and sealing surrounds with approved manufacturer's specification and as per architect drawings Window size 2300 x 1750mm high	С	13 x 15mm Glazing beads	m	2.50	
IRON MONGERY Supply and fix the following ironmongery as manufactured by "HAFELE" or other equal and approved fixed to hardwood with matching screws Two lever cylinder mortice lock Hafele Latchbolt "Satin chrome plated reversible" art no.911.50.788 complete with handle b Pairs of Butt Hinge 4"x3"x3mm SSS Prs 3.00 stainless steel satin c Half Cylinder mortice lock with thumbturn stainless steel satin d Half moon satin finish stainless steel door stopper cat no.937.52.070 e Flush bolts No 1.00 f Door closer No 1.00 ALUMINIUM Supply and fix composite window unit comprising of 6mm thick one way reflective glass panes on natural anodised aluminium framing, sliding or hinged and fixed casement including all accessories and ironmongery, cutting and pinning lugs and bedding frame in cement mortar and sealing surrounds with approved mastic to approved manufacturer's specification and as per architect drawings Window size 2300 x 1750mm high	d	20 x 50mm Moulded architrave	m	6.00	
manufactured by "HAFELE" or other equal and approved fixed to hardwood with matching screws Two lever cylinder mortice lock Hafele Latchbolt "Satin chrome plated reversible" art no.911.50.788 complete with handle b Pairs of Butt Hinge 4"x3"x3mm SSS stainless steel satin c Half Cylinder mortice lock with thumbturn stainless steel satin d Half moon satin finish stainless steel door stopper cat no.937.52.070 e Flush bolts No 1.00 f Door closer No 1.00 ALUMINIUM Supply and fix composite window unit comprising of 6mm thick one way reflective glass panes on natural anodised aluminium framing, sliding or hinged and fixed casement including all accessories and ironmongery, cutting and pinning lugs and bedding frame in cement mortar and sealing surrounds with approved mastic to approved manufacturer's specification and as per architect drawings Window size 2300 x 1750mm high	е		m	6.00	
stainless steel satin c Half Cylinder mortice lock with thumbturn stainless steel satin d Half moon satin finish stainless steel door stopper cat no.937.52.070 e Flush bolts No 1.00 f Door closer No 1.00 ALUMINIUM Supply and fix composite window unit comprising of 6mm thick one way reflective glass panes on natural anodised aluminium framing, sliding or hinged and fixed casement including all accessories and ironmongery, cutting and pinning lugs and bedding frame in cement mortar and sealing surrounds with approved mastic to approved manufacturer's specification and as per architect drawings Window size 2300 x 1750mm high	IRON MONGERY	manufactured by "HAFELE" or other equal and approved fixed to hardwood with matching screws Two lever cylinder mortice lock Hafele Latchbolt "Satin chrome plated reversible" art no.911.50.788 complete with	No	1.00	
stainless steel satin d Half moon satin finish stainless steel door stopper cat no.937.52.070 e Flush bolts No 1.00 f Door closer No 1.00 ALUMINIUM Supply and fix composite window unit comprising of 6mm thick one way reflective glass panes on natural anodised aluminium framing, sliding or hinged and fixed casement including all accessories and ironmongery, cutting and pinning lugs and bedding frame in cement mortar and sealing surrounds with approved mastic to approved manufacturer's specification and as per architect drawings Window size 2300 x 1750mm high	b		Prs	3.00	
stopper cat no.937.52.070 e Flush bolts No 1.00 f Door closer No 1.00 ALUMINIUM Supply and fix composite window unit comprising of 6mm thick one way reflective glass panes on natural anodised aluminium framing, sliding or hinged and fixed casement including all accessories and ironmongery, cutting and pinning lugs and bedding frame in cement mortar and sealing surrounds with approved mastic to approved manufacturer's specification and as per architect drawings Window size 2300 x 1750mm high	С		No	1.00	
ALUMINIUM Supply and fix composite window unit WINDOWS Supply and fix composite window unit comprising of 6mm thick one way reflective glass panes on natural anodised aluminium framing, sliding or hinged and fixed casement including all accessories and ironmongery, cutting and pinning lugs and bedding frame in cement mortar and sealing surrounds with approved mastic to approved manufacturer's specification and as per architect drawings Window size 2300 x 1750mm high	d		No	1.00	
ALUMINIUM WINDOWS Supply and fix composite window unit comprising of 6mm thick one way reflective glass panes on natural anodised aluminium framing, sliding or hinged and fixed casement including all accessories and ironmongery, cutting and pinning lugs and bedding frame in cement mortar and sealing surrounds with approved mastic to approved manufacturer's specification and as per architect drawings Window size 2300 x 1750mm high	e	Flush bolts	No	1.00	
WINDOWS comprising of 6mm thick one way reflective glass panes on natural anodised aluminium framing, sliding or hinged and fixed casement including all accessories and ironmongery, cutting and pinning lugs and bedding frame in cement mortar and sealing surrounds with approved mastic to approved manufacturer's specification and as per architect drawings Window size 2300 x 1750mm high	f	Door closer	No	1.00	
b Window size 1300 x 600mm high No 1.00		comprising of 6mm thick one way reflective glass panes on natural anodised aluminium framing, sliding or hinged and fixed casement including all accessories and ironmongery, cutting and pinning lugs and bedding frame in cement mortar and sealing surrounds with approved mastic to approved manufacturer's specification and as per architect drawings Window size 2300 x 1750mm high			
	b	Window size 1300 x 600mm high	No	1.00	

INTERNAL FINISHES	INTERNAL FINISHES WALL FINISHES Porcelain tiles ex- Italy with cushion edges fixed to screed with approved adhesives and pointed with coloured grout 10mm Tiling to floors	M2	4.50	
b	10mm tiles to Skirting 100mm high with rounded edge and coved junction with paving	m2	4.50	
С	10mm tiles to Treads, 300mm wide with non-slip material on top	m	4.00	
d	10mm tiling to Risers 150mm wide with rounded nosing and coved junction with treads	m	4.00	
e - Plastering	Plastering in two coats steel trowelled to smooth finish 15mm To Walls	m2	12.50	
f	15mm To soffit of slab	m2	11.00	
g	15mm To sides and soffits of beams	m2	7.00	
h	15mm To vertical sides of columns	m2	1.50	
j	15mm to Vertical sides of parapet wall	m2	11.00	
k	15mm to Soffits of window shade	m2	1.50	
TILES, SLABS AND BLOCK FINISHINGS	Glazed ceramic wall tiles with cushion edges to Bs 1281 fixed to backings with adhesive and pointing with white cement 10mm Tiling to walls	m2	7.50	
b	Cut and fit around small pipes, bars and the like	Item	1.00	
Beds and Backings	Cement and sand (1:4) wood floated surface finish 30mm Backing to receive floor tiles	m2	3.00	
b	12mm Backing to receive wall tiles	m2	7.50	
EXTERNAL WORK	Rendering in two coats steel trowelled to a smooth finish 15mm To walls	m2	7.00	
PAINTING & DECORATION	INTERNAL WORK Prepare and apply one thinned coat and two full coats of vinyl silk paint To plastered walls	m2	12.50	
b	To plastered soffits of slab	m2	11.00	
c	To plastered sides and soffits of beams	m2	7.00	
d	To vertical sides of columns	m2	1.50	
e	To Vertical sides of parapet wall	m2	11.00	
f	To Soffits of window shade	m2	1.50	
g	EXTERNAL WORK Prepare and apply one thinned coat and two full coats of weather guard paint To rendered walls	m2	7.00	
SECTION 03: FLAG POST	Sawn Formwork to: Edges of bed; 75 to 150mm high	M	6.00	
SECTION 04: GUARD HUT	6mm Thick O.Q Clear sheet glass glazed with hardwood beads (m/s) Panes over 0.1 not exceed 0.5 square metres	M2	0.50	

Part B: construction of 150/150 mm DIAMETER DEEP TUBE WELL (DTW) to a depth of 100m and pump installation
BILL No 3 MEASURED WORKS

ELEMENT No.8	ELEMENT No.8 PLUMBING AND ENGINEERING INSTALLATIONS				
2	COLD WATER INSTALLATIONS DISTRIBUTION PIPES				
4	Ancillaries:				
DEEP TUBE WELL (DTW)	Resource Mobilisation Mobilisation/Demobilisation of Drilling Equipment, Manpower & preparation for temporary access road for rig machine & other vehicles for the tubewell drilling site	Item	1.00		
b - Site Preparation	Site Clearance Cutting uprooting & disposal of grass, with light compaction levelling, cleaning the site, Plate form preparation for rig, compressor & pump, and mudpits	Item	1.00		
c - Supply and Installation Works	Supply and Delivery of dia 150 mm (6") MS Casing Pipe of min. 6mm (±10%) thickness with Ring (MS Collar of 6 to 8mm thick, 100 to 150mm length) as per specification	m	68.00		
c-ii	Supply and Delivery of dia 150 mm (6") LCG screen with 0.75mm opening with ring as per specification	m	12.00		
c-iii	Well cap with flange (6" Ø) and GI nut bolts, washer	Set	1.00		
c-iv	Centraliser	lumpsum	4.00		
c-v	Crossbar	m	5.00		
c-vi	Sinking Guide pipe 15" dia all complete	m	3.00		
c-vii	Drilling of pilot hole by 9*7/8" dia. Drilling Bit	m	80.00		
c-viii	Electrical Resistivity Logging, Plotting and Design	m	80.00		
c-ix	Reaming of Pilothole by 13*1/2 " dia. Drilling Bit	m	80.00		
с-х	Recondition of bore hole	m	80.00		
c-xi	Lowering of Pipe Assembly as per Approved Design	m	80.00		
c-xii	Supply and packing of gravel (2 to 4mm dia) as per specification	m3	8.00		
c-xiii	Well Development by Backwashing, Inner washing, Compressor/Surging/Jetting and pump etc. as per the instruction of Expert	Hr	29.00		
c-xiv	Pump Test (Time-Drawdown Test)	Hr	20.00		
c-xv	Recovery Test	Hr	20.00		
c-xvi	Cementation (RCC) for Sanitary Protection & Well Support Work (up to 1m depth) by Concrete of M-20 Grade with pipe or iron bar (dia 12mm) as required and below 3m by clay packing with all complete	Lumpsum	1.00		
d- Submersible Motor Pump	Supply and Delivery of Submersible Motor Pump set 10HP for 6" dia. Deep Tube Well: Submersible motor pump set with standard manufacturing length of submersible cable suitable for Star-Delta starter for a discharge of 5 to 7 LPS at 50-60 meter head (approx.at best efficiency operating Zone) total head.	Set	1.00		

	Available power supply: AC 3 Phase 415 ± 10% volt, 3 phase A.C 50 hz. Non-return valve (check valve) should be fitted on outlet of the pump. Motor should be PVC insulated copper conductor cable winded. Impeller with dynamic balanced: Bronze or SS, Pump shaft: Stainless steel Fasteners and cable guard: stainless steel operating duty: continuous (24 hours) ISO certified manufacturing Company and product standard: BS, IS, DIN, JIS or equivalent.			
e- Automatic Motor Control Panel (Star-Delta Starter)	"Supply ,Delivery and Installation of fully automatic Motor Control Panel (Star-Delta Starter) to start 10 HP submersible motor pump with door and locks (Complete set): self supported or wall mounted sheet Metal (14 to 16 gauge) enclosure fabricated and assembled as per instruction with auto/manual start ,IP 54 ,ISO certified manufacturing company standard each consisting of: a) 1nr. MCCB: 40 A and MCCB as required b) 3 set star-delta Contractors.Current rating: double of the rated current of the motor and auxiliary contactor or relay as required. c) Protection of motor against: over-load current, dry running, single and opposite phasing d) High and low water level relay,phase failure relay(single and opposite phasing) e) Volt meter with selector switch for 3 phases f) C/T coils, Ammeter with selector switch for each phase of motor g) Indicating lamps for power supply and faults RYB Neon light indicators to indicate h) Push button switch for "START" with green lamp and "STOP" with red lamp, "RESET" with orange lamp, alarm bell for pump fault with push button,etc. i) Complete PVC insulated copper cable wirings with indicating PVC number,cable trays,copper bus bar as required,cable shoes and other accessories as required j)Panel board should be internally and externally painted with non-corrosive paint. k) Panel board should have the ventilation holes ,rubber insulation for doors,cable guards,etc. l) Cable shoes,pvc tape,etc.(All complete job)"	Set	1.00	
f- Triple flanged Discharge Well Head	Supply and Delivery of Triple flanged Discharge Well Head suitable for 6" dia., Tube-well (matching with top flange of the tube-well) with heavy duty dia.2" GI pipe (Flanged OD 305mm, or matching with top flange of the well) 22mm thick circular MS plate having 8 nos. 19 to 20 mm dia.Bolt holes for M18 bolts), welding of standard MS flange for 2" dia.Pipe on top of the head at a distance from the middle flange= 300mm and MS flange (OD 124mm, thickness=12mm with 6 numbers of holes for M10 fasteners) should be welded at bottom of the discharge head Heavy duty GI Pipe(dia.2") at a distance of 700mm. At the	No	1.00	

	middle flange there should be welded 2 nos. of dia.1 1/2" GI bend (for cable entrance and ventilation)			
g- i Supply and Installation of Flunges GI Pipes and Accessories	Supply and Delivery of Double flanged GI Bend: GI 90 DEGREE Heavy/Medium duty class dia.2". Suitable to connect with discharge head and fittings	No	4.00	
g- ii	Supply and Delivery of Double flanged GI Bend: GI 45 degree Heavy/Medium duty class dia.2". Suitable to connect with pipe fittings.GI Nipple:-GI Med. Class short nipple DN 150 mm	No	2.00	
g- iii	Supply, Delivery and Instalation of Pressure Gauge: Standard bottom entry water pressure gauge, dial size 100 mm, connection: M10 or dia.1/2", supplied with valve adaptor nipple for 15mm (1/2") dia. Connection (Complete job)	Set	1.00	
g- iv	Supply and Delivery of Riser (Column) Pipe dia. 2" Riser Pipe (GI Heavy Duty Pipe)Double flanged 3-meter length,both sides MS flanged welded without leakage (OD 124mm,thickness =12 mm, 6 holes for M10 fasteners,2nos.of slots for cable entrance) . Flanges shall be welded at the 90 degree and 3 nos, of triangular shaped of flat iron support shall be welded with flange and pipe	m	12.00	
g- v	Supply and Delivery of pipe suitable to connect with submersible pump outlet and Riser Pipe (above mentioned) of length 0.40m(one side threaded other side flanged), Flange thickness: 12mm)	No	1.00	
g- vi	Supply and Delivery of Double flanged Metallic non-return Valve of dia.2"PN 16	Set	1.00	
g- vii	Supply and Delivery of MS Flange suitable for dia. 2" GI pipes and fittings,thickness=12mm,with standards holes suitable for fittings	No	16.00	
g- viii	Supply and Delivery of Rubber Gasket with synthetic reinforcement for dia.2" riser pipe	No	16.00	
g- ix	Supply and Delivery of Double flanged Metallic Gate valve of dia. 2" PN 16	No	3.00	
g- x	Supply and Delivery of Flange Rubber Gasket with synthetic reinforcement for dia.2" fittings	No	32.00	
g- xi	Supply and Delivery of Rubber Gasket with synthetic reinforcement for dia.6" fittings	No	2.00	
g- xii	Supply and Delivery of Double Flanged flow Meter (Water Meter) dia. 2" PN 16	No	1.00	
g- xiii	Supply,Delivery and Installation of stand (welded) for well discharge pipe line made of 2" * 2" angle iron as required at site condition with clamps ,base,fasteners (Complete Set)	No	3.00	

g- xiv	Supply and Delivery of Dia. 2" Flanged coupling adaptor (one side flanged other side mechanical coupling type) with gaskets and fasteners (Complete Set)	Set	2.00	
g- xv	Supply and Delivery of Heavy -Duty GI Pipe dia. 2",thickness 5.4mm with socket length 6 meters	No	2.00	
g- xvi	Supply and Delivery of Dia. 1" Air and Vaccum valve with nipple ,socket,gate valve,etc.PN 16	Set	2.00	
g- xvii	Supply and Delivery of Dia.2" All flanged Tee,DI or CI or GI PN16	No	2.00	
g- xviii	Supply and Delivery of M10 GI Nuts,Bolts,Washers approx. length 50mm for riser pipe	Set	96.00	
g- xix	Supply and Delivery of M14 GI Nuts,Bolts,washers approx.length 50mm to 60mm	Set	120.00	
g- xx	Supply and Delivery of M18 GI Nuts,Bolts,washers approx.length 70mm to 75mm	Set	10.00	
g- xxi	Supply and Delivery of 3 core flat PVC insulated submersible cable copper conductors, 6 sq.mm,water and oil resistant ,suitable for continuous immersion. Two sets of submersible cable joint kit with compound shall be also supplied. Standard: IS,BS,DIN,JIS or equivalent. This cable should be connected with submersible motor pump	m	160.00	
g- xxii	Supply and Delivery of PVC insulated Copper conductor cable SWG 7/22 of length 90 to 100 meters with one side electrode for water level control (Different 3 colors RYB)	Rolls	3.00	
g- xxiii	Supplly and Delivery of PVC insulated Copper conductor cable SWG 7/22 of length 90 to 100 (White/Green color for earthing of submersible motor)	Rolls	1.00	
g- xxiv	Supply,delivery of stud bolts of dia. 14mm and required length to support flanged adaptor 2 pipe (both ends threaded with 4 nos of G.I nuts and washer	Set	2.00	
g- xxv	Installation, Testing and Commissioning of above mentioned Submersible motor Pump set into the tube-well including the riser pipes, cables, fastener, discharge head, cable jointing with chemical compound, rubber taping, cable shoes, etc. as per instruction. (Complete Job)	Item	1.00	
g- xxvi	Installation, Testing and Commissioning of above mentioned various fittings such as Gate valves (dia.2"), Non-return valves (dia.2"), flowmeter, pressure gauge, Tee, pipes, bends, fasteners, gaskets, pipe supports, etc. above the ground level from discharge head to discharge pipe line	Item	1.00	

	including welding of flanges, cutting of pipes in proper size, non-corrosive painting etc. as per instruction (Complete Job)			
g- xxvii	Preparation and submission of Report of the Tube-well (8 copies)	Item	1.00	
g- xxviii	Supply,delivery,installation of 100mm dia.G.I,Gantry pipe stand for submersible pump installation ,as shown in drawing	set	1.00	
g- xxix	Chain Pulley block of 2 Ton Capacity complete set	Set	1.00	
g- xxx	Hanger made of steed rod dia. 18 to 20mm,length: 500mm,welded joint shape for pump installation	No	4.00	
g- xxxi	M.S clamps (Pair) suitable to clamp dia 2" riser pipe for installation of submersible pump into the well, down ward slots at both sides shape (20mm at middle); thick: 10 to 15 mm, width: 75 to 100mm, length: 350mm both sides dia.18mm holes: 4nos, M16 G.I bolts,nuts washer: 8 nos complete set	Set	4.00	
	Part B: Multipurpose	Hall		
BILL No 3	MEASURED WORKS			
ELEMENT No.1	SUBSTRUCTURE (ALL PROVISIONAL))		
1	Excavation and Earthworks;			
A	"Earthwork in excavation using manpower/machine in all kind of soil for foundation trenches of pit, raft etc. including the cost of dressing of sides, ramming of bottom as per drawing, specification & approval of engineer."	M3	404.00	
В	Extra over excavating in hard rock	m3	1.00	
2	Disposal of water:		·	
A	Allow for keeping excavations the site and excavations free of surface water (except spring or running water) by bailing, pumping or other means.	Lumpsum	1.00	
B - Disposal	Earth back filling well rammed and consolidated around the foundation	m3	164.00	
С	Ditto; Load, wheel and cart away surplus excavated material from site.	m3	88.00	
D- Imported Granular fill materials	Selected approved backilling well rammed and consolideted layers to make up levels under floors	m3	264.00	
D - ii	Sand filling worksto make up levels under floors	m2	659.00	
3	Planking and strutting.			
A	Allow for the provision and subsequent removal of planking and strutting to uphold and maintain all faces of excavations.	Lumpsum	1.00	
4	Hardcore	1		1
A	150 mm thick well rammed and compacted bed under floors blinded with 25 mm thick	M2	659.00	

	murram or quarry dust.				
5	Soil sterilization:				
		140	075.00		
A	Chemical anti-termite treatment, excuted complete by an approved specialist under a ten-year guarantee, to surfaces of hardcore.	M2	975.00		
В	Backfilling, one side of wall foundations and the like at the rate of 8 litres per cubic metres.	M	325.00		
6	Damp Proof Membrane				
A	Cabrodamp or equal and approved damp- proof membrane, laid over blinded hardcore(measured separately) with 300 side and end laps (measured net-allow for laps)	M2	621.00		
B - DPC	DPC B.S 743 Type 5A; Hessian based; lapped at joints and angles; bedded in cement mortar (1:3) Horizontal 230 mm wide	M	286.00		
7	CONCRETE WORK:				
	Plain insitu concrete grade '15'				
A	Plain In-situ Concrete; Grade "15" norminal mix 1:3:6 using Ordinary Portland Cement (OPC), sand and coarse aggregates of 25 mm Concrete M10	M3	18.00		
	Plain insitu concrete grade '20'				
A	In-situ Concrete; Plain, Grade "20" including vibrating around reinforcement Concrete M20	M3	42.00		
	Reinforced insitu concrete grade '30'; vibr	ated; inclu	ding vibratin	g around re	einforcements:
A	Reinforced In-situ Concrete; Grade "30" including vibrating around reinforcement Foundation trenches to receive wall, column bases, foundation clumns, ground beams, columns and beams, staircase	M3	71.00		
d	Supplying and applying low viscous epoxy grouting works injectofil for beam and column junction as per specifications and approval of engineer all complete e	m2	16.00		
е	Supplying and applying non shrink chemicals (EXPA G 101) for normal grouting works for RCC works as per specifications and approval of engineer all complete	m2	9.00		
8	REINFORCEMENTS:				
I	High tensile steel bar reinforcements with a bends, hooks, tying wire, ordinary spacers			2 to BS 4449	:1969: including
A	Various Sizes	t	18.00		
9	Formwork:				
	Vertical or battering surfaces				
A	To columns	M2	67.00		
В	To Beam	m2	212.00		
C	To Slab, Raft, Stairs, Rcc walls, Sill/lintel	m2	314.00		

			T		I	
	etc					
Wax Based Concrete Curing Compound	Application of membrane forming wax based curing compound for RCC vertical structure (column, share walls etc.) to sprayed over the concrete surfaces to retard the loss of water during the concrete curing process	m2	39.00			
11	FINISHINGS					
	Render; cement and sand (1:3); trowelled					
A	Insitu finishings; cement and sand mortar (1:4); External render. To plinth 12mm thick	M2	41.00			
Painting;	external work; prepare and apply three coats of black bituminous paint on renders surfaces: Walls over 300 mm high	m2	41.00			
ELEMENT NO.4	WALLING.					
1	BLOCKWORK:					
I	Solid concrete blocks to BS 6073 Type 'A' 7N/sq mm; in cement mortar:	dense aggr	egate, averag	e compress	ive strength	
A	Blockwork; solid concrete blocks; B.S.6073 Type A, compresive strength 3.5 N/sq.mm in cement mortar(1:3) 230 mm thick walling	M2	134.00			
B - FIBERGLASS MESH WORKS	Providing & fixing Fiberglass mesh at junction of RCC & Brick/block/cement board walls before plaster works including fixing in position wire steel nails of 25mm in length approved at required distance with scaffolding all complete in the direction of Engineer-in-charge.	m	319.00			
C- METAL WORKS	Supplying, fabricating and fixing in position of metal related works by connecting plate, angle iron, MS plate, and making metal stair case, MS gate, gratings, grill etc. including necessary hole cutting, grinding, welding/bolting red oxide paint with all necessary fixtures as per drawing specification and instruction of engineer all complete.	Kg	1,755.00			
ELEMENT No.5	ROOFING					
1	ROOF COVERINGS					
III	24 Gauge resin coated roofing accessories as supplied by Aluminium Africa or any other equal and approved manufacturer, fixing to timber background with clout nails as per manufacturers instructions at 1200mm general spacing					
A	Supply and fixing IT5 gauge 26 prepainted aluminium roofing sheet; fixing to steel Z-purlins in accordance to manufacturer's specification; Roof covering sloping not exceeding 30 degrees from the horizontal.	M2	355.00			
2	ROOF STRUCTURE				•	
	The following are in timber trusses Softwo	od pressur	e impregnate	d with pres	ervative	
A	The following in 19 nos Trusses T1 using Weldable mild steel to BS.4360 grade S 275 with fabrications and bolted site connections: Supplying, fabricating and	Kg	6,440.00			

6 A	fixing in position of metal truss related works for roof by connecting plate, angle iron, MS Plate includinf all necessary hole cutting, grinding, welding, bolting, red oxide paint with all necessary fixtures as per drawing specification and instruction of engineer all complete Metal trusses instllation works FLAT ROOF TREATMENTS BEDS or BACKINGS; MORTAR; cement to concrete base. Flat roof screeding " Providing, mixing, laying and compacting screeding on floor in true line and level including the cost of	and sand (1:3); screeded	; to roofs; level or to falls;
	curing as per drawing, specification and instruction of engineer. 13.1.1 38 mm thick with (1:2:4 concrete) screeding"			
B - Water Proofing	Providing & application of two or more coat of elastromeric waterproofing works by using fiber glass reinforcement meeting the standard ASTM D4404-01 for the shear wall, basement, toilet, bathroom, terrace etc. Including the cost of the cleaning the surface all complete elastromeric waterproofing work as per drawing, specification and instrucitons.	m2	129.00	
ELEMENT No.6	DOORS:			
5	OTHER DOORS			
A- ALUMINIUM WORKS	Supply, fabrication and fixing in position of Aluminium door, window and ventilations made of bronze anodised section including all necessary accessories such as rolers, weather brush, hook locks, slide lock and pull SS handle, tower bolt, dual locks, gaskets, floor springs, water drainages, silicon, glass of 6 mm thick for door & 5 mm th. for window & 16 gauge GI fly screens on all openable windows & 9mm th. laminated particle board for doors 0n toilet and balocny etc for following sections all complete as per drawing, specification and approval of engineer. Doors -Single/Double panel Swing/Sliding/Casement Section size (102*45*1.5mm) fitted with 5mm clear glass or 9mm thick laminated board or ACP board all complete.	m2	29.00	
В	Providing and fixing Double glazed 2 or 3 panel Sliding Window of aluminum section in naturally anodized/powder coated colour. Section size (87*56*1.5mm) fitted with 5mm clear glass with fly mesh shutter all complete.	M2	40.00	
С	Ditto, Ventillations	m2	14.00	
ELEMENT No.8	PLUMBING AND ENGINEERING INSTA	ALLATION	NS	
1	SANITARY APPLIANCES			
A	Supply, install, test and commission,	Set	2.00	

	Sanitary Appliance as per specifications and schedule of sanitary fitting, (ARROW BRAND) However units of other manufacturers approved equal will be accepted. "Supply and installation of Commode of approved make White glazed earthenware close coupled Europen Water Closet set with standard Bakelite seat cover, nylone connector pipe complete with testing and ready for operation. Sanitary ware: Hindware,Parryware,Kholer or equivalent CP fixtures: Hindware,Parryware,Kholer / Jaguar or equivalent SWR pipe:Aajaya/ Marvel / Supreme or equivalent Water supply pipe and fitting: Aajaya / Raksya / Astral / Ashirbad or equivalent"			
b	"Supply and installation of Disb. Commode of approved make White glazed earthenware close coupled Europen Water Closet set with standard Bakelite seat cover, nylone connector pipe complete with testing and ready for operation. Sanitary ware: American Standard, Duravit, Grohe or equivalent CP fixtures: Hindware,Parryware,Kholer / Jaguar or equivalent SWR pipe:Aajaya/ Marvel / Supreme or equivalent Water supply pipe and fitting: Aajaya / Raksya / Astral / Ashirbad or equivalent"	Set	1.00	
c	Providing and fixing in position 580 mm size Orissa Pan Hind ware Special or Parry ware Special or equivalent Chinaware Flat Pan with 10 liters capacity white glazed flushing cistern including CP flushing bend, CP angle valve, CP connector, flushing valve, seat cover connection to water and soil lines all complete with testing and ready for operation as per drawings, specifications and instruction	Set	2.00	
d	"Supply and installation of 50.6cm X 46cm white glazed porcelain clay Disabal wash basin with grab bar central hole single lever Piller cock 15 mm nylon Connector with both ends couplings 32 mm CP bottle trap, pup up waste Coupling with testing and ready for operation. (Cold water) Sanitary ware: Duravit / Grohe / American Standard or equivalent. CP fixtures: Grohe / American Standard / Jaguar or equ. Water supply pipe and fitting: Aajay / Raksya / Astral / Ashirbad or equivalent."	Set	1.00	
е	"Supply and installation of 42.2cm X 60 cm white glazed porcelain clay Under Counter wash basin with central hole single lever Piller cock, 15 mm nylon Connector with both ends couplings, 32 mm CP bottle trap, pup up waste Coupling with testing and ready for operation. (Cold water) Sanitary ware: Hindware, Parryware, Kholer or equivalent. CP fixtures: Hindware, Parryware, Kholer / Jaguar or equ.	Set	4.00	

	Water supply pipe and fitting :Aajay / Raksya / Astral / Ashirbad or equivalent. "				
f	Porcelain clay white glaze Large flat back urinal size 61x41x38cm with 32mm CP bottle trap all complete with testing and ready for operation.	Set	2.00		
g	80cm X 36.5cm X 14cm thick white glazed earthenware urinal partition all complete .	Set	2.00		
h	15mm C.P. water spray with 1.2m long flexible pipe.	No	2.00		
j	Chrome plated Toilet Paper Holder	No	2.00		
k	Chrome plated Sava Soap dish (heavy type)	No	2.00		
1	Chrome plated Sava Towel Rod 24"x½" model (FFAS6588-908500BF0)	No	2.00		
m	15mm diameter angle valve with wall flange.	No	9.00		
n	Mirror, special quality plate glass size 450 x 600 x 6mm thick with alkali resistant coating one side, fixing with domex screws to background requiring plugging	No	4.00		
p	Supply and installation of Bib cock	No	2.00		
r	PVC multiflorous trap /floor trap with cockroach trap	No	5.00		
S	Supply and installation of AISI 304 brushed stainless steel Hinz type grab bar 600 mm all complete set ready for operation.	Set	1.00		
t	Supply and installation of AISI 304 brushed stainless steel band type grab bar all complete set ready for operation.	Set	1.00		
2	COLD WATER INSTALLATIONS DISTI	RIBUTION	PIPES		,
	IPS PIPE PN 20"Class C" painted with spein accordance with manufacture's instruction		including joi	nts in runn	ing length.Fixing
A	Supply, install, test and commission PPR pipe (DIZAYN GROUP) and tubing class "6" with PN10 to BS 4554 with screwed and socketed joints to BS 143 and 126 of approved manufacture. Pressure pipe work, installed, jointed and tested complete as per BS standards with pipe fittings, bends, accessories, supports, hangers using clamps with rubber inlay, threaded rods, galvanized steel channels, sleeves, pipe marking, expansion joints, including earthwork, backfill, concrete encasement, all as specified and shown on drawings, Ø 20mm Pipe	M	16.00		
В	∅25mm Pipe	m	17.00		
С	∅32mm Pipe	m	10.00		
D	"Supply and installation of forged brass lever operator/gate valve of full flow with forged brass ball (Machine and mirror smooth finish with hard chrome plated) and spindle with setting and gland of superior	m	1.00		

	quality having minimum working pressure of 10 kg all complete. " \oslash 20mm Pipe			
Е	Ditto; ∅25mm Pipe	m	1.00	
F- Equipments	Supply and install 2,000 litres capacity ELEVATED water tanks (Simtanks), including fixing inlet supply pipe, overflow pipe, wash out pipe, ball valve box with standard top acess and connection to water supply pipe as per drawing.	No	1.00	
G	Supply and installation of 0.5 HP Electrical motor pump with base plate nuts, bolts etc Monoblock with all complete set ready for operation.	Set	2.00	
Н	Supply and installation of Drinking water fountain with all complete set ready for operation.	Set	1.00	
5	WASTE AND VENT PIPES:			
	UPVC pipes;Class 'B'; including fittings in	running le	ngth.	
A	Supply and instal uPVC pipes of class 'B' to BS Standards and fittings in running length as follows uPVC pipe work installed, jointed and tested complete, to BS 8301, BS 4541, BS 5255, BS 4660 and BS 5481 as applicable including supports, pipe fittings, bends, Accessories, hangers, fixing at high level,insulation of the Exposed Pipes over the ceiling,Concrete encasement, Earthwork, backfilling,cleanouts,roding eyes, all as specified And shown on drawings Ø 50mm Pipe	m	8.00	
В	Ø75mm Pipe	m	25.00	
С	Ø110mm Pipe	m	26.00	
6	FOUL WATER DRAINAGE			
ii	GULLY TRAPS			
A	Supply and installation of HDPE -Double wall Corrugated pipe (DWC) (SN8) with all necessary fitting including excavation for laying the pipe in the trench, 100mm thick sand bedding, testing of joints and backfilling of soil all complete as per drawings, specifications and acceptance of engineer-in-charge. Pipework Ø 110mm Pipe	m	10.00	
В	Ø160mm Pipe	m	8.00	
С	∅200mm Pipe	m	9.00	
Septic Tank	Construction of Septic tank/ Soakaway pit/ Manholes/ Rainwater Chamber of different sizes of 100 mm thick PCC (1:2:4) in foundation above gravel soling, 230 mm thick block wall, 120mm thick RCC slab for cover(M20), 12.5mm thick cement plaster (1:3) all inside the wall and benching top and bottom of the slab including neat cement	No	1.00	

	finish with SMC/FRP Man hole Frame 570mm, cover 475 mm square, 5 tons Capacity frame 45mm th. Cover 28 mm th. and all necessary earth work in excavation in all kinds of soil as per drawing Septic Tank Size (14600x3100x1150+450)mm				
ii	Size (12400x3100x1150+450)mm	No	1.00		
Soakaway Pit	Size5000mm diameter x2800mm depth	No	1.00		
Manhole Chambers	Size (450x450x1000)mm	No	3.00		
ii	Size (600x600x1000)mm	No	2.00		
Rain water Chambers	Size (450x450 x1200)mm	No	2.00		
ELEMENT No. 14	FINISHING	1			
a)	INTERNAL FINISHINGS				
i)	Floor finish: (Tiles, slab or block finishings)			
a)	Porcelain Tiles				
D	Non-glazed porcelain tile fixing on floor and skirting of approved color, brand,pattern & thickness in proper line & level laid in required thickness base plaster of 1:4 cement sand mortar and green morter with 4mm joints filled with special tile grout as per drawing, specification and instruction all complete.	M2	28.00		
BEDS OR BACKINGS	Cement and sand screed (1:3) steel troweled to a smooth floor finish laid on concrete bed, internally. 38mm thick screed to floor	M2	598.00		
ii	Providing, mixing, laying cement sand punning with 1:1 cement sand mortar on floors, wall in true line & level including curing as per drawing, specification and instructions of engineer all complete. Cement slarry Generally to floor surfaces	M2	599.00		
ii)	Wall finish:	I		1	
a)	Internal Plastering				
A	Plaster;12.5mm first coat of cement and sand (1:3);3mm second coat of cement and lime putty(1:5);steel trowelled to smooth: 15mm two coat work;to concrete or blockwork base;generally to walls, internally and externally	M2	527.00		
В	Ditto; 20mm two coat work;to concrete or blockwork base;generally to walls, internally and externally	M2	644.00		
C -WALL TILES	Glazed porcelain wall tiles, imported from Italy or other approved equal; with approved colour; glazed; to regular pattern; bedding and jointing in cement mortar (1:4); grouting joints with coloured cement Walls tiles to approved sizes	m2	94.00		
ELEMENT No. 15	PAINTING AND DECORATING				
a)	INTERNAL WORK:				
A	Painting, Internal work, three coats, silk	m2	906.00		

	acrylic emulsion paint, plaster surface Walls and Ceiling generally						
b)	EXTERNAL WORK:						
i)	External Painting						
A	Painting, External work, three coats weather guard paint; cement render surfaces Walls and Ceiling generally	M2	265.00				
STEEL SURFACES PAINTING	Prepare and apply two or more coats of Synthetic Enamel Paint over timber/iron surface including one coat of primer to give an even and uniform shade as per drawing, specification and instrucitons. Gerally to grilles/steel surfaces	m2	74.00				
	PART E: OFFICE BUILDIN	G- First Fl	oor				
BILL No 3	MEASURED WORKS						
ELEMENT No.2	FRAMES						
	CONCRETE WORKS:						
II	Reinforced insitu concrete grade '25' inclu	ding vibra	ting around re	inforcements.			
A	Columns	M3	6.00				
В	Suspended Beams/Horizontal Beams (Roof beams)	m3	22.00				
С	230mm thick reinforced concrete wall	m2	27.00				
D	Gutter Beams	m3	28.00				
2	REINFORCEMENTS;	1		,			
	High tensile steel bar reinforcements with a strength of 500N/mm2 to BS 4449:1969: including bends, hooks, tying wire, spacers and distance blocks.						
A	High tensile twisted bars reinforcement to BS 4449:1969: (Provisional) 16mm Diameter bars	Kg	5,130.00				
В	12mm Diameter bars	Kg	3,229.00				
С	10mm Diameter bars	Kg	852.00				
D	8mm Diameter bars	Kg	439.00				
3	Formworks	1		,			
	Wrought formwork to:						
a	Vertical sides of columns	m2	101.00				
b	Sides and soffits of horizontal beams;	m2	239.00				
С	vertical sides of concrete wall	m2	55.00				
d	Soffits of roof slab	m2	98.00				
e	Edge of roof slab	m2	95.00				
ELEMENT NO.4	WALLING.						
1	BLOCKWORK:						
I	Solid concrete blocks to BS 6073 Type 'A' 7N/sq mm; in cement mortar:	dense aggr	egate, average	compressive strength			
a	Blockwork; solid concrete blocks; BS 6073 type A; compressive strength 4.0N/sq.mm; in cement mortar (1:3); Note - Provide for Galvanized hoop iron wall ties built into	m2	186.00				

	alternate courses for walls abuting RC columns (wall ties NOT measured separately) 230mm thick				
b	150mm thick	m2	79.00		
c	230mm thick parapet wall	m2	76.00		
Ш	Precast concrete: Precast concrete grade 2 into position; bedding; jointing and pointing				
a	Precast concrete grade "25" including hoisting to position and bedding and pointing with cement mortar (1:4) 150mmx 75mm Cill weathered, throated and finished fair all round	m	58.00		
b	240x75mm Coping, ditto	m	84.00		
3	PARTITIONING		'		
	COMPOSITE UNITS				
ELEMENT No.5	ROOFING				
1	ROOF COVERINGS				
I	28 Gauge type Aluminium/Zinc coated (IT other equal and approved manufacturers; 250mm end laps fixed to steel purlins (mea hook bolts including galvanised steel and both steels).	laid with o	ne and a half rately) with 1	corrugatio 20x8mm g	ns side laps and alvanised steel
A	28 Gauge Industrial Troughed Prepainted aluminium-zinc roofing sheet IT5 as manufactured by ALUMINIUM AFRICA, lapped 150mm at joints and fixed with aluminium hook bolts, nuts and washers at 3000 centers	M2	335.00		
2	ROOF STRUCTURE	•			
	The following are in timber trusses Softwo	od pressure	e impregnate	d with pres	ervative
A	Treated Sawn softwood timber roof structure pressure impregnated with preservative 50 x 100mm Wall Plate	M	105.00		
В	50 X 100mm Rafter	m	150.00		
С	50 X 100mm Tie Beam	m	141.00		
D	50 x 100mm King Post and Struits	m	164.00		
Е	50x50mm Purlin	m	335.00		
I	Unplasticised PVC rainwater pipes to BS 4	1514			
ROOF DRAINAGE (a)	150mm Diameter UPVC down pipes with pipe holder bat	m	65.00		
b	Elbow	m	8.00		
С	Nossle outlet	No	8.00		
d	Shoe	No	8.00		
6	FLAT ROOF TREATMENTS	1	1		1
	BEDS or BACKINGS; MORTAR; cement to concrete base.	and sand ((1:3); screede	d; to roofs;	level or to falls;
A - FLAT ROOF	Cement and sand (1:4) screed mixed with Kryton admixture 2% by weight of cement; steel trowelled smooth 40mm (Average) screed to falls, cross falls and slopes not	M2	98.00		

ELEMENT No.6 DOORS: 5 OTHER DOORS A - METALWORKS Steel Security Door Composite steel security doors and frames with finishing to Architect's approval including profiled frame, weather stripping, push plate and pull handle and manufacture's exit panic bar and including assembling units on site, stripping protective layer and fixing to manufacturer's specification and proprietary bedding Standard security door and frame overall size 800x2000 mm high, model 725 with associated door level/handle, door stop to manufacturer's specification, heavy duty hinges and including touch-up to door and frame and all necessary ironmongery to Architect's satisfaction B - Aluminium doors Supply and fix composite door units comprising of 6mm thick clear glass on top and laminated MDF board on bottom panels on natural anodised aluminium framing including all accessories and ironmongery, cutting and pinning lugs and fixing frame to existing wall openings Ditto; Size 1770 x 2800mm high overall, double leaf iii) Ditto; Size 900 x 2800mm high overall, No 5.00 double leaf Supply and fix composite door units comprising of 6mm thick tinted glass on top and laminated MDF board on bottom panels on natural angedised aluminium framing no natural angedised aluminium framing on the fixed parts of the fixed parts		exceeding 15 degrees from horizontal to receive roofing felt					
Steel Security Door Composite steel security doors and frames with finishing to Architect's approval including profiled frame, weather stripping, push plate and pull handle and manufacture's exit panic bar and including assembling units on site, stripping protective layer and fixing to manufacturer's specification and proprietary bedding Standard security door and frame overall size 800x2000 mm high, model 725 with associated door level/handle, door stop to manufacturer's specification, heavy duty hinges and including touch-up to door and frame and all necessary ironmongery to Architect's satisfaction B - Aluminium doors Supply and fix composite door units comprising of 6mm thick clear glass on top and laminated MDF board on bottom panels on natural anodised aluminium framing including all accessories and ironmongery, cutting and pinning lugs and fixing frame to existing wall openings Ditto; Size 1770 x 2800mm high overall, double leaf bito Ditto; Size 900 x 2800mm high overall, double leaf Supply and fix composite door units comprising of 6mm thick tinted glass on top and laminated MDF board on bottom panels No 6.00 Supply and fix composite door units comprising of 6mm thick tinted glass on top and laminated MDF board on bottom panels)	25mm To parapet concrete wall	m2	76.00			
A - METALWORKS Steel Security Door Composite steel security doors and frames with finishing to Architect's approval including profiled frame, weather stripping, push plate and pull handle and manufacture's exit panic bar and including assembling units on site, stripping protective layer and fixing to manufacturer's specification and proprietary bedding Standard security door and frame overall size 800x2000 mm high, model 725 with associated door level/handle, door stop to manufacturer's specification, heavy duty hinges and including touch-up to door and frame and all necessary ironmongery to Architect's satisfaction B - Aluminium doors Supply and fix composite door units comprising of 6mm thick clear glass on top and laminated MDF board on bottom panels on natural anodised aluminium framing including all accessories and ironmongery, cutting and pinning lugs and fixing frame to existing wall openings Ditto; Size 1770 x 2800mm high overall, double leaf Ditto; Size 900 x 2800mm high overall, double leaf Supply and fix composite door units comprising of 6mm thick tinted glass on top and laminated MDF board on bottom panels No 6.00 comprising of 6mm thick tinted glass on top and laminated MDF board on bottom panels	ELEMENT No.6	DOORS:					
doors and frames with finishing to Architect's approval including profiled frame, weather stripping, push plate and pull handle and manufacture's exit panic bar and including assembling units on site, stripping protective layer and fixing to manufacturer's specification and proprietary bedding Standard security door and frame overall size 800x2000 mm high, model 725 with associated door level/handle, door stop to manufacturer's specification, heavy duty hinges and including touch-up to door and frame and all necessary ironmongery to Architect's satisfaction B - Aluminium doors Supply and fix composite door units comprising of 6mm thick clear glass on top and laminated MDF board on bottom panels on natural anodised aluminium framing including all accessories and ironmongery, cutting and pinning lugs and fixing frame to existing wall openings Ditto; Size 1770 x 2800mm high overall, double leaf iii) Ditto; Size 900 x 2800mm high overall, double leaf No 6.00 Supply and fix composite door units comprising of 6mm thick tinted glass on top and laminated MDF board on bottom panels	;	OTHER DOORS					
comprising of 6mm thick clear glass on top and laminated MDF board on bottom panels on natural anodised aluminium framing including all accessories and ironmongery, cutting and pinning lugs and fixing frame to existing wall openings Ditto; Size 1770 x 2800mm high overall, double leaf ii) Ditto; Size 900 x 2800mm high overall, double leaf Supply and fix composite door units comprising of 6mm thick tinted glass on top and laminated MDF board on bottom panels	A - METALWORKS	doors and frames with finishing to Architect's approval including profiled frame, weather stripping, push plate and pull handle and manufacture's exit panic bar and including assembling units on site, stripping protective layer and fixing to manufacturer's specification and proprietary bedding Standard security door and frame overall size 800x2000 mm high, model 725 with associated door level/handle, door stop to manufacturer's specification, heavy duty hinges and including touch-up to door and frame and all necessary ironmongery to	No	1.00			
double leaf Supply and fix composite door units comprising of 6mm thick tinted glass on top and laminated MDF board on bottom panels	3 - Aluminium doors	comprising of 6mm thick clear glass on top and laminated MDF board on bottom panels on natural anodised aluminium framing including all accessories and ironmongery, cutting and pinning lugs and fixing frame to existing wall openings Ditto; Size 1770 x	No	1.00			
comprising of 6mm thick tinted glass on top and laminated MDF board on bottom panels	i)		No	5.00			
including all accessories and ironmongery, cutting and pinning lugs and fixing frame to existing wall openings Ditto; Size 800 x 2800mm high overall	ii)	comprising of 6mm thick tinted glass on top and laminated MDF board on bottom panels on natural anodised aluminium framing including all accessories and ironmongery, cutting and pinning lugs and fixing frame to existing wall openings Ditto; Size 800 x	No	6.00			
C - Metal grille Supply and fix mild steel grilles doors comprising of 25x25mm square hollow section mild steel frame, 20x3mm thick flat bars welded together to pattern including all necessary additional materials, iron mongeries, grinding, polishing, priming with red oxide and painting all welded conditions to smooth surfaces welded to metal rods fixed in the wall as per Architect's drawing Size 900 x 2100mm high	: - Metal grille	comprising of 25x25mm square hollow section mild steel frame, 20x3mm thick flat bars welded together to pattern including all necessary additional materials, iron mongeries, grinding, polishing, priming with red oxide and painting all welded conditions to smooth surfaces welded to metal rods fixed in the wall as per Architect's drawing	No	2.00			
ELEMENT No.7 WINDOWS	ELEMENT No.7	WINDOWS					
1 HEAVY DUTY ALUMINIUM ALLOY WINDOWS-DOUBLE GLAZING		HEAVY DUTY ALUMINIUM ALLOY W	INDOWS-	DOUBLE GI	LAZING		
accessories for sliding/top hung to window, 8mm Thick toughned clear glass panel; Anodize aluminium framing (50x100mm Mullions and transomes) hammered finish;1.2-1.4mm thick	Ī	Supply and fix the following aluminium units ex-Itally or otherwise approved; complete with accessories for sliding/top hung to window, 8mm Thick toughned clear glass panel; Anodized aluminium framing (50x100mm Mullions and transomes) hammered finish;1.2-1.4mm thick; colour to be approved by the Architect; fixed to concrete/blockwork; all as per Architectural					
a - METALWORK Supply and fix composite window unit No 13.00	- METALWORK	Supply and fix composite window unit	No	13.00			

	T			1
	comprising of 6mm thick one way reflective glass panes on natural anodised aluminium framing, sliding or hinged and fixed casement including all accessories and ironmongery, cutting and pinning lugs and bedding frame in cement mortar and sealing surrounds with approved mastic to approved manufacturer's specification and as per architect drawings i) Window size 2000 x2100mm high			
b	Window size 1200 x2100mm high	No	4.00	
С	Window size 1770 x2100mm high	No	2.00	
d	Window size 2150 x1350mm high	No	2.00	
e	Window size 2770 x 4350mm high	No	1.00	
f - mild steel grilles	Supply and fix mild steel grilles windows comprising of 25x25mm square hollow section mild steel frame, 20x3mm thick flat bars welded together to pattern including all necessary additional materials, iron mongeries, grinding, polishing, priming with red oxide and painting all welded conditions to smooth surfaces welded to metal rods fixed in the wall as per Architect's drawing Window size 2000 x2100mm high	No	13.00	
g	Window size 1200 x2100mm high	No	4.00	
h	Window size 1770 x2100mm high	No	2.00	
j	Window size 2150 x1350mm high	No	2.00	
k	Window size 2770 x 4350mm high	No	1.00	
ELEMENT No.8	PLUMBING AND ENGINEERING INSTA	ALLATION	NS	
1	SANITARY APPLIANCES			
A	WC suites, white glazed vitreous china; low level; nine liter white glazed vitreous china cistern, cover and brackets; ball valves, flush pipe; plastic seat and cover; operating handle and pipe; plastic seat and cover; operating handle and connecting to soil and vent pipe.	No	2.00	
В	WC suites, white glazed vitreous china; squarter high level; nine litre white glazed vitreous china cistern, brackets; ball valves, flush pipe; operating handle and connecting to soil and vent pipe.	No	2.00	
С	Hand wash basin, with single tap hole, white glazed vitreous china; complete with cold water tap, fixing brackets with screws to backgrounds requiring plugging; bedding waste in white lead.	No	3.00	
D	Urinal, while glazed vitreous china; five litre white glazed vitreous china cistern, cover and brackets; ball valves, flush pipe; operating handle and connecting to soil and vent pipe.	No	2.00	
Е	Stainless steel kitchen sink with double bowl,single drainer,38mm chrome plated	No	1.00	

	4				
	strainer waste, chain and rubber plug with slotted tail; 38mm plastic bottle trap with 75mm sealand fixed with chromium plated screws				
F	Supply and install water heaters with capacity 15Litres complete with all associated	No	1.00		
Accessories	Toilet roll holder; Cat, No T9003028	No	4.00		
ii	6mm silver Mirror, lead backed, size 850 x 600mm with arise edges fixed to wall with mirror screws.	No	4.00		
iii	Supply and install Soap Dispenser	No	4.00		
iv	Supply and install shataf hose	No	5.00		
v	Hand Spray	No	4.00		
vi	Laboratory Body Spray	No	4.00		
2	COLD WATER INSTALLATIONS DISTI	RIBUTIO	ON PIPES		
	IPS PIPE PN 20"Class C" painted with spe in accordance with manufacture's instructi		t; including joints	s in running length.Fixi	ng
A	Water Distribution system; Dizayn PPR 80 green pipes and fittings to BS 1387. Supply and install 40mm diameter water supply pipe including fittings and accessories (elbows,tees, connectors, bends etc)	M	12.00		
В	Supply and install 25mm diameter water supplypipe including fittings and accessories (elbows,tees, connectors, bends etc)	m	12.00		
С	Supply and install 20mm diameter water supply pipe including fittings and accessories (elbows,tees, connectors, bends etc)	No	22.00		
D	Supply and install 15mm flexible pipe connectors to wash hand basin (WHB), Water closet (WCs), and kitchen sink.	No	3.00		
Е	Supply and fix 15mm diameter corner valves with hand wheel, polished by manufacturer.	No	14.00		
F	Supply and fix 25mm diameter stop valves with hand wheel, polished by manufacturer.	No	1.00		
6	FOUL WATER DRAINAGE				
i	EXCAVATION				
A	Supply and install 110mm diameter pipe (uPVC) for foulwater including fittings and standard holderbats fixing to wall or slab requiring plugging.	M	32.00		
В	Supply and install 50mm diameter pipe (uPVC) for foulwater including fittings and standard holderbats fixing to wall or slab requiring plugging.	M	34.00		
С	Supply and install 40mm diameter pipe (uPVC) for waste water including fittings and standard holderbats fixing to wall or slab requiring plugging	M	22.00		

D	Allow for elbows, bends connector traps etc to suit the above installation	Item	1.00	
E - PORTABLE FIRE EXTINGUISHERS	Supply and install 9kg carbon dioxide portable fire extinguishers	No	2.00	
F	Supply and install vent cowl of 110mm diameter	No	2.00	
ELEMENT No. 14	FINISHING	•		
a)	INTERNAL FINISHINGS			
i)	Floor finish: (Tiles, slab or block finishings	s)		
a)	Porcelain Tiles			
a	Porcelain tiles ex- Italy with cushion edges fixed to screed with approved adhesives and pointed with coloured grout 10mm Tiling to floors	m2	264.00	
b	10mm Skirting 100mm high with rounded edge and coved junction with paving	m	160.00	
С	Plastering in two coats steel trowelled to smooth finish 15mm To Walls	m2	557.00	
ii)	Wall finish:			
a)	Internal Plastering			
A	Glazed ceramic wall tiles with cushion edges to Bs 1281 fixed to backings with adhesive and pointing with white cement 10mm Tiling to walls	M2	89.00	
В	Cut and fit around small pipes, bars and the like	Item	1.00	
Beds and Backings	Beds and Backings Cement and sand (1:4) wood floated surface finish 30mm Bedding to receive floor tiles	m2	264.00	
ii	12mm Backing to receive wall tiles	m2	89.00	
b)	EXTERNAL FINISHINGS			
ii)	Wall finish			
a)	External Plastering			
A	15mm To walls; to concrete or block work base; External plastering in two coats, first coat 12mm thick cement and sand mix (1:3) steel trowelled; prepare and apply second coat 3mm thick stucco steel trowelled to smooth finish, includding sanding with sand paper.	M2	202.00	
c)	Plain Sheet Finishing			
A	CEILING FINISHES 9mm Thick gpsum board to horizontal ceiling fixed with counter sunk screws to treated soft wood branderingsmeasured separately including sealing the joints with fibre tape andgypsum powder ,internally	M2	264.00	
В	9mm thick gypsum cornice fixed with counter sunk screws to block work background and ceiling joists with gypsum powder	M	234.00	

С	50 X 50mm thick treated softwood branderings	M	1,370.00		
ELEMENT No. 15	PAINTING AND DECORATING				
a)	INTERNAL WORK:				
A	Prepare and apply one thinned coat and two full coats of vinyl silk paint To plastered walls	M2	467.00		
B - EXTERNAL WORK	Prepare and apply one thinned coat and two full coats of weather guard paint To rendered walls	m2	202.00		
	PART C: MARKET - Prime Cost &	& Provision	al Sums		
BILL No 2	PRIME COST AND PROVISIONAL SUM	1S			
PC 1	PRIME COST SUMS				
	Prime Cost Sum for works to be executed by	by Local Au	thority or P	ublic Under	takings
A	Allow a Provisional sums of Amount of Tsh 50,000,000 to be spent on discretion of the Project Manager	Ps	1.00	50000000	50,000,000.00
В	Allow percentage of profit and overheads	%			
	Part B: Administration Block at 1	Recreationa	l Park		
BILL No 3	MEASURED WORKS				
ELEMENT No.1	SUBSTRUCTURE (ALL PROVISIONAL)			
1	Excavation and Earthworks;				
A	Removing bushes, shrubs, trees, etc. Clearing the site; grubbing up roots bushes, shrub, undergrowth or the like	M2	1,135.00		
В	Excavate oversite to remove top soil average 150 mm, cart away and depisit away from site.	M2	1,135.00		
С	"Earthwork in excavation using manpower/machine in all kind of soil for foundation trenches of pit, raft etc. including the cost of dressing of sides, ramming of bottom as per drawing, specification & approval of engineer."	m3	994.00		
D	Extra over excavating in hard rock	m3	1.00		
2	Disposal of water:				
A	Allow for keeping excavations the site and excavations free of surface water (except spring or running water) by bailing, pumping or other means.	Lumpsum	1.00		
B- Disposal	Earth back filling well rammed and consolidated around the foundation	m3	294.00		
С	Load, wheel and cart away surplus excavated material from site.	m3	185.00		
D- Imported Granular fill materials	Selected approved backilling well rammed and consolideted layers to make up levels under floors	m3	164.00		
ii	Sand filling worksto make up levels under floors	m2	410.00		
3	Planking and strutting.				

A	Allow for the provision and subsequent removal of planking and strutting to uphold and maintain all faces of excavations.	Lumpsum	1.00		
4	Hardcore				
A	150 mm thick well rammed and compacted bed under floors blinded with 25 mm thick murram or quarry dust.	M3	61.00		
5	Soil sterilization:				
A	Chemical anti-termite treatment, excuted complete by an approved specialist under a ten-year guarantee, to surfaces of hardcore.	M2	1,135.00		
В	Backfilling, one side of wall foundations and the like at the rate of 8 litres per cubic metres.	M	379.00		
6	Damp Proof Membrane				
A	Cabrodamp or equal and approved damp- proof membrane, laid over blinded hardcore(measured separately) with 300 side and end laps (measured net-allow for laps)	M2	410.00		
7	CONCRETE WORK:	1			
	Plain insitu concrete grade '15'				
A	Plain In-situ Concrete; Grade "15" norminal mix 1:3:6 using Ordinary Portland Cement (OPC), sand and coarse aggregates of 25 mm Concrete M10	M3	17.00		
	Plain insitu concrete grade '20'				
A	In-situ Concrete; Plain, Grade "20" including vibrating around reinforcement Concrete M20	M3	21.00		
	Reinforced insitu concrete grade '30'; vibr	ated; includ	ing vibratin	g around re	einforcements:
A	Reinforced In-situ Concrete; Grade "30" including vibrating around reinforcement Foundation trenches to receive wall, column bases, foundation clumns, ground beams, columns and beams, staircase	M3	168.00		
В	Supplying and applying low viscous epoxy grouting works injectofil for beam and column junction as per specifications and approval of engineer all complete	m2	45.00		
С	Supplying and applying non shrink chemicals (EXPA G 101) for normal grouting works for RCC works as per specifications and approval of engineer all complete	m2	22.00		
8	REINFORCEMENTS:				
I	High tensile steel bar reinforcements with a strength of 500N/mm2 to BS 4449:1969: including bends, hooks, tying wire, ordinary spacers and distance blocks:				
A	Various Sizes	t	30.00		
9	Formwork:				
	Vertical or battering surfaces				
A	To columns	M2	258.00		
`	•				

В	To Beam	m2	262.00				
С	To Slab, Raft, Stairs, Rcc walls, Sill/lintel etc	m2	613.00				
Wax Based Concrete Curing Compound	Application of membrane forming wax based curing compound for RCC vertical structure (column, share walls etc.) to sprayed over the concrete surfaces to retard the loss of water during the concrete curing process	m2	99.00				
11	FINISHINGS						
	Render; cement and sand (1:3); trowelled						
A	Insitu finishings; cement and sand mortar (1:4); External render. To plinth 12mm thick	M2	125.00				
12	DAMP PROOFING	1		-			
A	DPC B.S 743 Type 5A; Hessian based; lapped at joints and angles; bedded in cement mortar (1:3) Horizontal 230 mm wide	M	286.00				
12	Prepare and apply three coats of black bitu	ıminous p	aint on:				
A	Painting; external work; prepare and apply three coats of black bituminous paint on renders surfaces: Walls over 300 mm high	M2	125.00				
ELEMENT NO.4	WALLING.						
1	BLOCKWORK:						
I	Solid concrete blocks to BS 6073 Type 'A' o 7N/sq mm; in cement mortar:	dense agg	regate, average	compressive s	strength		
A	230mm thick Walls.	M2	417.00				
FIBERGLASS MESH WORKS	Providing & fixing Fiberglass mesh at junction of RCC & Brick/block/cement board walls before plaster works including fixing in position wirh steel nails of 25mm in length approved at required distance with scaffolding all complete in the direction of Engineer-in-charge.	m	181.00				
METAL WORKS	Supplying, fabricating and fixing in position of metal related works by connecting plate, angle iron, MS plate, and making metal stair case, MS gate, gratings, grill etc. including necessary hole cutting, grinding, welding/bolting red oxide paint with all necessary fixtures as per drawing specification and instruction of engineer all complete.	kg	1,156.00				
ii	Supplying, fabrication and fixing in position 1000 to 1200mm high 16 gauge stainless steel railing for staircase and verandah with 50 mm dia for King/newel post, 38 mm dia for intermediate/balusters @ 1 to 1.5 m c/c spacing and one no. 50 mm dia for hand rail on top, and 6 layer of 12.5 mm dia solid rod horizontal/inclined members with all necessary fixtures and fitting such as brass caps, necessary hole cutting, metal grip, welding, jointing all complete as per	m	2.00				

	drawing, specification & approval of Engineer.				
ELEMENT No.5	ROOFING				
6	FLAT ROOF TREATMENTS				
	BEDS or BACKINGS; MORTAR; cement and sand (1:3); screeded; to roofs; level or to fall to concrete base.				
A	Flat roof screeding "Providing, mixing, laying and compacting screeding on floor in true line and level including the cost of curing as per drawing, specification and instruction of engineer. 13.1.1 38 mm thick with (1:2:4 concrete) screeding"	M2	322.00		
Water Proofing	Providing & application of two or more coat of elastromeric waterproofing works by using fiber glass reinforcement meeting the standard ASTM D4404-01 for the shear wall, basement, toilet, bathroom, terrace etc. Including the cost of the cleaning the surface all complete elastromeric waterproofing work as per drawing, specification and instrucitons.	m2	322.00		
ELEMENT No.6	DOORS:				
5	OTHER DOORS				
A- ALUMINIUM WORKS	Supply, fabrication and fixing in position of Aluminium door, window and ventilations made of bronze anodised section including all necessary accessories such as rolers, weather brush, hook locks, slide lock and pull SS handle, tower bolt, dual locks, gaskets, floor springs, water drainages, silicon, glass of 6 mm thick for door & 5 mm th. for window & 16 gauge GI fly screens on all openable windows & 9mm th. laminated particle board for doors 0n toilet and balocny etc for following sections all complete as per drawing, specification and approval of engineer. Doors -Single/Double panel Swing/Sliding/Casement Section size (102*45*1.5mm) fitted with 5mm clear glass or 9mm thick laminated board or ACP board all complete.	m2	30.00		
В	Ditto; Providing and fixing Double glazed 2 or 3 panel Sliding Window of aluminum section in naturally anodized/powder coated colour. Section size (87*56*1.5mm) fitted with 5mm clear glass with fly mesh shutter all complete.	m2	27.00		
ii	Ditto, Ventillations	m2	7.00		
ELEMENT No.8	PLUMBING AND ENGINEERING INSTA	ALLATIO	NS		
1	SANITARY APPLIANCES				
A	Supply, install, test and commission, Sanitary Appliance as per specifications and schedule of sanitary fitting, (ARROW BRAND) However units of other manufacturers approved equal will be accepted. "Supply and installation of	Set	27.00		

	Commode of approved make White glazed earthenware close coupled Europen Water Closet set with standard Bakelite seat cover, nylone connector pipe complete with testing and ready for operation. Sanitary ware: Hindware,Parryware,Kholer or equivalent CP fixtures: Hindware,Parryware,Kholer / Jaguar or equivalent SWR pipe:Aajaya/ Marvel / Supreme or equivalent Water supply pipe and fitting: Aajaya / Raksya / Astral / Ashirbad or equivalent"				
В	"Supply and installation of 42.2cm X 60 cm white glazed porcelain clay Under Counter wash basin with central hole single lever Piller cock, 15 mm nylon Connector with both ends couplings, 32 mm CP bottle trap, pup up waste Coupling with testing and ready for operation. (Cold water) Sanitary ware: Hindware, Parryware, Kholer or equivalent. CP fixtures: Hindware, Parryware, Kholer / Jaguar or equ. Water supply pipe and fitting: Aajay / Raksya / Astral / Ashirbad or equivalent. "	Set	4.00		
С	Porcelain clay white glaze Large flat back urinal size 61x41x38cm with 32mm CP bottle trap all complete with testing and ready for operation.	Set	3.00		
D	80cm X 36.5cm X 14cm thick white glazed earthenware urinal partition all complete.	Set	2.00		
Е	15mm C.P. water spray with 1.2m long flexible pipe.	No	3.00		
F	Chrome plated Toilet Paper Holder	No	3.00		
G	Chrome plated Sava Soap dish (heavy type)	No	2.00		
Н	Chrome plated Sava Towel Rod 24"x½" model (FFAS6588-908500BF0)	No	2.00		
J	15mm diameter angle valve with wall flange.	No	8.00		
K	Mirror, special quality plate glass size 450 x 600 x 6mm thick with alkali resistant coating one side, fixing with domex screws to background requiring plugging	No	4.00		
L	PVC multiflorous trap /floor trap with cockroach trap	No	5.00		
2	COLD WATER INSTALLATIONS DISTI	RIBUTION	PIPES		
	IPS PIPE PN 20"Class C" painted with spein accordance with manufacture's instruction		including jo	ints in runn	ing length.Fixing
A	Supply, install, test and commission PPR pipe (DIZAYN GROUP) and tubing class "6" with PN10 to BS 4554 with screwed and socketed joints to BS 143 and 126 of approved manufacture. Pressure pipe work, installed, jointed and tested complete as per BS standards with pipe fittings, bends, accessories, supports, hangers using clamps with rubber inlay, threaded rods, galvanized steel channels, sleeves, pipe marking,	M	18.00		

	expansion joints, including earthwork, backfill, concrete encasement, all as specified and shown on drawings, Ø 20mm Pipe						
В	∅25mm Pipe	m	17.00				
С	Ø32mm Pipe	m	8.00				
С	"Supply and installation of forged brass lever operator/gate valve of full flow with forged brass ball (Machine and mirror smooth finish with hard chrome plated) and spindle with setting and gland of superior quality having minimum working pressure of 10 kg all complete. Ø 25mm Pipe	m	2.00				
E	Ø32mm Pipe	m	1.00				
F - Equipments	Supply and install 2,000 litres capacity ELEVATED water tanks (Simtanks), including fixing inlet supply pipe, overflow pipe, wash out pipe, ball valve box with standard top acess and connection to water supply pipe as per drawing.	No	1.00				
G	Supply and installation of 0.5 HP Electrical motor pump with base plate nuts, bolts etc Monoblock with all complete set ready for operation.	Set	2.00				
5	WASTE AND VENT PIPES:	-	1				
	UPVC pipes; Class 'B'; including fittings in running length.						
A	Supply and installation of 0.5 HP Electrical motor pump with base plate nuts,bolts etc Monoblock with all complete set ready for operation. Supply and installation of 0.5 HP Electrical motor pump with base plate nuts,bolts etc Monoblock with all complete set ready for operation.	m	10.00				
В	∅75mm Pipe	m	20.00				
С	∅110mm Pipe	m	38.00				
6	FOUL WATER DRAINAGE						
i	EXCAVATION						
A	Supply and installation of HDPE -Double wall Corrugated pipe (DWC) (SN8) with all necessary fitting including excavation for laying the pipe in the trench, 100mm thick sand bedding, testing of joints and backfilling of soil all complete as per drawings, specifications and acceptance of engineer-in-charge. Pipework Ø 110mm Pipe	M	17.00				
В	∅160mm Pipe	m	5.00				
С	Ø200mm Pipe	m	15.00				
Soakaway Pit	Construction of Septic tank/ Soakaway pit/ Manholes/ Rainwater Chamber of different sizes of 100 mm thick PCC (1:2:4) in foundation above gravel soling, 230 mm	No	1.00				

	thick block wall, 120mm thick RCC slab for cover(M20), 12.5mm thick cement plaster (1:3) all inside the wall and benching top and bottom of the slab including neat cement finish with SMC/FRP Man hole Frame 570mm, cover 475 mm square, 5 tons Capacity frame 45mm th. Cover 28 mm th. and all necessary earth work in excavation in all kinds of soil as per drawing Septic Tank Size 5000mm diameterx2800mm depth			
Manhole Chambers	Manhole Chambers Size (450x450x1000)mm	No	2.00	
ii	Size (600x600x1000)mm	No	2.00	
Rain water Chambers	Rain water Chambers Size (450x450 x1200)mm	No	2.00	
ELEMENT No.9	ELECTRICAL INSTALLATIONS			
i	Supply and install the following:			
a	"LT Panels suitable for 415 V, 3 phase, 4 wire, 50 Hz power distribution system. The PCC panel shall be fabricated using CRCA sheet steel of 14/16 SWG thickness, with a durable powder-coated finish to ensure corrosion resistance and longevity. The design will include precise cut-outs for instruments and switches, ensuring easy installation and accessibility. Adequate provision for earthing will be made, with the inclusion of suitable lugs and terminals to ensure safety and compliance. All design and components will adhere to IEC 61439 standards for low-voltage switchgear, ensuring reliability and performance. Additionally, the component ratings and quantities will be customized based on the specific power requirements of the site to meet project demands effectively. " Panel Board "MDB Multiperpose Hall with Followings: 1 No. 50 A 4 Pole MCB, 10 kA Incomer 1 Set of 100 A TPN CU BUSBAR 1 no of Earth Bus bars Outgoing: 6 Nos.of 25 Amp FP MCB, 10 kA R-Y-B indicator lamps and fuse including Cable shoes, glands for incoming and outgoing cables"	Set	1.00	
b	"MDB Admin Block with Followings: 1 No. 40 A 4 Pole MCB, 10 kA Incomer 1 Set of 63 A TPN CU BUSBAR 1 no of Earth Bus bars Outgoing: 6 Nos. of 25 Amp FP MCB, 10 kA R-Y-B indicator lamps and fuse including Cable shoes, glands for incoming and outgoing cables"	Set	1.00	
С	"MDB Admin Block with Followings with Solar Backup: 1 No. 32 A 4 Pole MCB, 10 kA Incomer 1 Set of 63 A TPN CU BUSBAR 1 no of Earth Bus bars Outgoing: 6 Nos.of 25 Amp FP MCB, 10 kA R-Y-B indicator lamps and fuse including Cable shoes, glands for incoming and outgoing cables"	Set	1.00	

d	"Distribution Panell with Followings: 1 No. 80 A 4 Pole MCCB, 16 kA Incomer 1 Set of 100 A TPN CU BUSBAR 1 no of Earth Bus bars Outgoing: 3 Nos.of 50 Amp 4P MCB, 10 kA 6 Nos.of 40 Amp 4P MCB, 10 kA 2 Nos.of 16 Amp DP MCB, 10 kA R-Y-B indicator lamps and fuse including Cable shoes,glands for incoming and outgoing cables"	Set	1.00	
e	Supply, installation, testing and commissioning of Sub Distribution Board (Final Distribution Board) all complete Accessories, Cu Bus Bar, Cu Neutral and Earth Links. It should be The wall-mounting enclosure, made from high-quality electrogalvanized steel (up to 1.6mm thick), is designed for indoor applications to accommodate all types of electrical switchgear and control gear assemblies, featuring a removable gland plate, Powdercoated mounting plate, compliance with IEC and NEMA standards, double-door construction, and a 3-point cam lock for uniform locking on larger sizes. All Circuit Breaker and Distribution board are as per Technical Specifications and IEC 60947-2 "6 way SPN DB Double Cover Glazed Door with Followings: (2 Module Incomer+6 Module Outgoing) 1 No. 16 A, DP, 10 kA MCB 4 Nos. of 6,10,16 amp MCB SP 1 Nos. of 16 Amp DP RCCB, 30mA"	Set	1.00	
f	"12 way SPN DB Double Cover Glazed Door with Followings: (2 Module Incomer+10 Module Outgoing) 1 No. 24 A, DP, 10 kA MCB 8 Nos. of 6,10,16 amp MCB SP 1 Nos. of 24 Amp DP RCCB, 30mA"	Set	2.00	
g	"14 way SPN DB Double Cover Glazed Door with Followings: (2 Module Incomer+6 Module Outgoing) 1 No. 40 A, DP, 10 kA MCB 12 Nos. of 6,10,16 amp MCB SP 1 Nos. of 24 Amp DP RCCB, 30mA"	Set	2.00	
h	"8 way SPN DB Double Cover Glazed Door with Followings: (2 Module Incomer+6 Module Outgoing) 1 No. 24 A, DP, 10 kA MCB 4 Nos. of 6,10,16 amp MCB SP 1 Nos. of 24 Amp DP RCCB, 30mA"	Set	2.00	
j	"10 way IP 65 SPN DB Double Cover Glazed Door with Followings: (2 Module Incomer+10 Module Outgoing) 1 No. 32 A, DP, 10 kA MCB 8 Nos. of 6,10,16 amp MCB SP 1 Nos. of 24 Amp DP RCCB, 30mA"	Set	1.00	
k- SINGLE PHASE ENERGY METER:	SINGLE PHASE ENERGY METER: Supply, installation, testing, and commissioning of a single-phase energy meter with digital display, suitable for 230V, 50Hz AC supply, capable of measuring voltage, current, power, and energy	Set	2.00	

	consumption. The meter shall comply with IEC 62052-11, IEC 62053-21 and IEC 62053-23 standards, include tamper-proof features, and be complete with mounting accessories, wiring, and all necessary hardware as per project specifications.			
1 - CABLES AND WIRES:	Supply, Installation and Testing Power cable with aluminum conductor 1100 volt grade, XLPE insulation, and armoring, compliant with IEC, BS, or IS standards of cable from Transformer to MCP and internal power cable to other power pane laid underground/ Overgorund through HDPE pipe and laid through cable tray as per specification. (Excluding the cost of cable tray) 6 mm2 2 core Copper XLPE Armoured Conductor	m	160.00	
ii	10 mm2 2 core Copper XLPE Armoured Conductor	m	240.00	
iii	16 mm2 2 core Copper XLPE Armoured Conductor	m	180.00	
iv	4 mm2 3 core Copper XLPE Armoured Conductor	m	500.00	
v	6 mm2 4 core Copper XLPE Armoured Conductor	m	620.00	
vi	10 mm2 4 core Copper XLPE Armoured Conductor	m	140.00	
vii	16 mm2 4 core Copper XLPE Armoured Conductor	m	340.00	
viii	25 mm2 4 core Copper XLPE Armoured Conductor	m	480.00	
ix	70 mm2 3.5 core Aluminium XLPE Armoured Conductor	m	180.00	
x	120 mm2 3.5 core Aluminium XLPE Armoured Conductor	m	100.00	
xi	150 mm2 3.5 core Aluminium XLPE Armoured Conductor	m	60.00	
xii	185 mm2 3.5 core Aluminium XLPE Armoured Conductor	m	24.00	
CABLE SHOES AND CABLE GLANDS	CABLE SHOES AND CABLE GLANDS Supply and installation of cable shoes at both ends of armored and un-armored cables from Transformer to MCP and from MCP to various DBs. 4-16 sq.mm. Cable Shoe	No	128.00	
ii	25 sq.mm. Cable Shoe	No	16.00	
iii	50 sq.mm. Cable Shoe	No	10.00	
iv	3.5 core 120 sq. mm. Aluminium Cable Glands	No	7.00	
v	3.5 core 150 sq. mm. Aluminium Cable Glands	No	7.00	
LIGHT POINT WIRING	LIGHT POINT WIRING "Supply, installation, testing, and commissioning of light point wiring from the designated Distribution Board (DB) to various points,	Pts	143.00	

	using two 2.5 sq.mm FRLS copper conductor wires through 25 mm PVC conduits, including modular switches, switchboards, boxes, conduits, fittings, and all necessary accessories, as per IEC/BS/IS standards. The rate for point wiring shall cover circuit wiring from the DB to the first light, fan, or control switch, and looping between switches, lights, and fans for one-way or two-way control, as per the drawings and specifications. Cable jointing is strictly prohibited except at switches and fixtures, ensuring compliance with IEC/BS/IS standards. (Cost Including Metal box and Modular switch)" Light Point Wiring, One Way			
ii	Light Point Wiring, Twe Way	Pts	2.00	
LIGHT FIXTURES:	LIGHT FIXTURES: Supply, installation, testing, and commissioning of the following light fixtures, complete in all respects as per the drawings and specifications. The fixtures shall comply with the technical specifications and be selected from samples approved by the client and the electrical engineer. Fixtures should comply with standards such as IES LM-79, IES LM-80, TM-21, IEC 60598, and IEC 62471 for safety, efficiency, and photometric performance. The light fixtures must be certified as per LM-79 and LM-80 standards and bear certifications such as CE, RoHS, UL, ETL, or equivalent. 8 watt recessed/surface diffused round backlit LED with aluminium PDC housing, Lumen efficacy > 100 lm/watt, high efficiency non yellowing polycarbonate diffuser, deep down optics for glare free light, Driver must have Constant current/constant voltage, flicker-free, and surge-protected protection, Total Harmonic Distortion (THD): ≤ 10%, Power Factor (PF): ≥ 0.9, CCT 4000 - 6500 depending on the application, CRI ≥ 80 life span minimum 50000 Hrs at L70, at least 5 years warranty.	Set	2.00	
ii	12 watt recessed/surface diffused round backlit LED with aluminium PDC housing, Lumen efficacy > 100 lm/watt, high efficiency non yellowing polycarbonate diffuser, deep down optics for glare free light, Driver must have Constant current/constant voltage, flicker-free, and surge-protected protection, Total Harmonic Distortion (THD): ≤ 10%, Power Factor (PF): ≥ 0.9, CCT 4000 - 6500 depending on the application, CRI ≥ 80 life span minimum 50000 Hrs at L70, at least 5 years warranty.	Set	5.00	

iii	15 watt recessed/surface diffused round backlit LED with aluminium PDC housing, Lumen efficacy > 100 lm/watt, high efficiency non yellowing polycarbonate diffuser, deep down optics for glare free light, Driver must have Constant current/constant voltage, flicker-free, and surge-protected protection, Total Harmonic Distortion (THD): ≤ 10%, Power Factor (PF): ≥ 0.9, CCT 4000 - 6500 depending on the application, CRI ≥ 80 life span minimum 50000 Hrs at L70, at least 5 years warranty.	Set	18.00	
iv	18 watt recessed/surface diffused round backlit LED with aluminium PDC housing, Lumen efficacy > 100 lm/watt, high efficiency non yellowing polycarbonate diffuser, deep down optics for glare free light, Driver must have Constant current/constant voltage, flicker-free, and surge-protected protection, Total Harmonic Distortion (THD): ≤ 10%, Power Factor (PF): ≥ 0.9, CCT 4000 - 6500 depending on the application, CRI ≥ 80 life span minimum 50000 Hrs at L70, at least 5 years warranty.	Set	10.00	
V	10 watt COB LED with aluminium PDC housing, Lumen efficacy > 100 lm/watt, high efficiency non yellowing polycarbonate diffuser, deep down optics for glare free light, Driver must have Constant current/constant voltage, flicker-free, and surge-protected protection, Total Harmonic Distortion (THD): ≤ 10%, Beam Angle 30, Power Factor (PF): ≥ 0.9, CCT 4000 - 6500 depending on the application, CRI ≥ 80 life span minimum 50000 Hrs at L70, at least 5 years warranty.	Set	10.00	
vi	24 watt recessed/surface diffused round/square backlit LED with aluminium PDC housing, Lumen efficacy > 100 lm/watt , high efficiency non yellowing polycarbonate diffuser, deep down optics for glare free light, Driver must have Constant current/constant voltage, flicker-free, and surge-protected protection, Total Harmonic Distortion (THD): ≤ 10%, Power Factor (PF): ≥ 0.9, CCT 4000 - 6500 depending on the application, CRI ≥ 80 life span minimum 50000 Hrs at L70, at least 5 years warranty.	Set	28.00	
vii	40 watt recessed/surface diffused 600x600	Set	26.00	

	mm backlit LED with aluminium PDC housing, Lumen efficacy > 100 lm/watt, high efficiency non yellowing polycarbonate diffuser, deep down optics for glare free light, Driver must have Constant current/constant voltage, flicker-free, and surge-protected protection, Total Harmonic Distortion (THD): ≤ 10%, Power Factor (PF): ≥ 0.9, CCT 4000 - 6500 depending on the application, CRI ≥ 80 life span minimum 50000 Hrs at L70, at least 5 years warranty.			
ix	"20 Watt, 4 ft. long IP 65 LED Non Corrosive Weatherproof Lighting, Lumen efficacy > 100 lm/watt, high efficiency non yellowing polycarbonate diffuser, deep down optics for glare free light, Driver must have Constant current/constant voltage, flicker-free, and surge-protected protection, Total Harmonic Distortion (THD): ≤ 10%, Power Factor (PF): ≥ 0.9, CCT 4000 - 6500 depending on the application, CRI ≥ 80 life span minimum 50000 Hrs at L70, at least 5 years warranty. "	Set	2.00	
X	"40 Watt, 4 ft. long IP 65 LED Non Corrosive Weatherproof Lighting, Lumen efficacy > 100 lm/watt, high efficiency non yellowing polycarbonate diffuser, deep down optics for glare free light, Driver must have Constant current/constant voltage, flicker-free, and surge-protected protection, Total Harmonic Distortion (THD): ≤ 10%, Power Factor (PF): ≥ 0.9, CCT 4000 - 6500 depending on the application, CRI ≥ 80 life span minimum 50000 Hrs at L70, at least 5 years warranty. "	Set	1.00	
xi	9-12 Watt LED Slim Mirror Light with luminous flux of not less than 100 lm/watt, CCT between 4000 -6500K. CRI >85. burning hours > 50000 Hrs.	set	5.00	
xii	9 - 12 W LED , Wall BracketBulk Head light with luminous flux of not less than 90 lm/watt, CCT between 4000 -6500K. CRI >85 burning hours > 50000 Hrs.	Set	11.00	
xiii - CEILING / EXHAUST FAN:	CEILING / EXHAUST FAN: Supply, installation, testing, and commissioning of ceiling, wall and Exhaust fans complete with all necessary accessories, including suspension rods, brackets, and wiring, as per the approved drawings and specifications. The fans shall be of IEC/BS/IS standard. The fans should have a high-efficiency motor, corrosion-resistant blades, and speed control options. Each fan shall be supplied	No	22.00	

		,		
	with appropriate mounting kits and should be installed and tested in compliance with IEC standards and the project's electrical requirements. The fans shall be certified for CE, RoHS, and ISI marking, ensuring high quality and safety. 48" Ceiling Fan, Sweep 1200 mm, Power consumption 74 W, Speed 380 RPM, Air delivery 230 CMM, 100% copper motor, double ball bearings, dynamically balanced blades and anti-rust aluminium body			
ii	16" Wall Fan, Sweep 400 mm, Power input 50 watts, speed 1300 rpm, air delivery 15 cmm, 3 modes of operations with Corrosion resistant powder coated guards	No	2.00	
iii	9 " Exhaust Fan, motor speeds no. 1, 4 no. of blades, sweep size 380 mm, Aerodynamically designed & Balanced Blade, Metallic finish.	No	4.00	
iv	5 Step Fan Regulator, Poly Carbonate.	No	22.00	
POWER SOCKET POINT WIRING:	POWER SOCKET POINT WIRING: Supply, installation, testing, and commissioning of 3-pin 6A/16A universal Twin socket with switch, socket point wiring using 2 nos of 4 sq. mm and 1 no of 1.5 sq. mm FRLS copper wires, routed through 25 mm PVC HMS conduit from the DB to various points as per the approved drawings and specifications. The installation includes modular power switches, sockets, boxes, conduits, fittings, and all necessary accessories, in compliance with IEC, BS, and IS standards. (Cost Including of Power socket with switch and Metal box)	Pts	4.00	
ii	Supply, installation, testing, and commissioning of 3-pin 6A/16A universal socket with switch, socket point wiring using 2 nos of 4 sq. mm and 1 no of 1.5 sq. mm FRLS copper wires, routed through 25 mm PVC HMS conduit from the DB to various points as per the approved drawings and specifications. The installation includes modular power switches, sockets, boxes, conduits, fittings, and all necessary accessories, in compliance with IEC, BS, and IS standards. (Cost Including of Power socket with switch and Metal box)	Pts	47.00	
iii	Supply, installation, testing, and commissioning of Solar power 3-pin 6A universal socket, with socket point wiring using 2 nos of 2.5 sq. mm and 1 no of 1.5 sq. mm FRLS copper wires, routed through 25 mm PVC HMS conduit from the DB to various points as per the approved drawings and specifications. The installation includes modular power switches, sockets, boxes, conduits, fittings, and all necessary accessories, in compliance with IEC, BS, and IS standards. (Cost Including of Power socket with switch and Metal box)	Pts	4.00	

EARTHING SYSTEM	EARTHING SYSTEM Supply, installation, testing & commissioning of 10 mm copper bonded Round steel solid Conductor for ring earthing meet the requirements of IEC 62305 and IEC 62561-2.	m	180.00	
ii	Supply, installation, testing & commissioning of conductor holder for fixing the (wall) down conductor after test joint for holding 10 mm copper bounded Round steel solid Conductor to meet the requirement of IEC – 62305.	No	24.00	
iii	Supply, installation, testing & commissioning of UL Listed Maintenance Free Copper coated Earth rod of 3 mtr. length having the dia. of 25 mm with copper coating thickness of 250 microns. The rod has been tested for Dimension, Marking, Tensile Strength,Salt mist, coating thickness, Electrical resistivity test before and after corrosion test as per IEC 62561-2 & UL 467.	No	9.00	
iv	Supply, installation, testing & commissioning of earth enhancing mineral compound tested for leaching and TCLP with NABL accredited Lab as per IEC 62561. (25 kg per bag)	Bag	9.00	
v	Supply, installation, testing & commissioning of make Heavy duty Chamber Inspection Pit made up of plastic material.	No	9.00	
vi	Supply, installation, testing & commissioning of Universal Clamp made up of stainless steel for terminating cable / flat conductor.	No	9.00	
vii	25x6 mm Copper Strip	m	60.00	
viii	25x3 mm Copper Strip	m	140.00	
ix	8 SWG Cu Wire	m	340.00	
X	10 SWG Cu wire	m	60.00	
TELEPHONE AND EPABX	TELEPHONE AND EPABX Supply, installation, Testing and Commissioning of telephone point wiring from telephone junction box to individual point with 2 pair drop wire (0.5mm copper wire) through 20 mm internal dia PVC conduit concealed as per drawing and specification	pts	5.00	
b	Supply, installation, Testing and Commissioning of RJ 11 wih GI box. as per Technical Specifications.	No	5.00	
С	Supply, installation, Testing and Commissioning of telephone junction box(TJB) made of 18 swg ms sheet cubical, concealed type with enamel paint complete with 4 IDC connector as per drawing and specification	No	2.00	
d	Supply, installation, Testing and Commissioning of 5 Pair Cable Wire	m	64.00	

	(5X2X0.45) mm Heavy through Rigid PVC Pipe.				
e	Supply, installation, Testing and Commissioning of 10 Pair Cable Wire (10X2X0.45) mm Heavy through Rigid PVC Pipe.	m	48.00		
f	Supply, installation, Testing and Commissioning of 50 Pair Telephone DB with Crown tag	No	1.00		
g	Supply, installation, Testing and Commissioning of 2/20 Drop Wire.	m	60.00		
SUPPLY, INSTALLATION AND COMISSIONING OF EPABX SYSTEM MAKE OF ALKATEL, ALLCOM, PANASONIC OR SIMILLAR EQUIVALENT.	SUPPLY, INSTALLATION AND COMISSIONING OF EPABX SYSTEM MAKE OF ALKATEL, ALLCOM, PANASONIC OR SIMILLAR EQUIVALENT. Supply, installation, testing, and commissioning of an 8–72 line EPABX (Electronic Private Automatic Branch Exchange) system suitable for seamless internal and external telecommunication connectivity. The system shall include all necessary hardware and software for operation, such as a central processing unit (CPU) with built-in call routing, automatic call distribution (ACD), and conferencing features. The EPABX shall support analog, digital, and IP extensions, with expandable capacity up to 72 lines. It shall feature caller ID, call forwarding, call hold, call transfer, voicemail, and autoattendant functionalities. The system shall be equipped with backup power options, surge protection, and be housed in a robust enclosure with easy installation provisions. Compliance with relevant telecom standards and protocols is mandatory. The scope includes necessary cabling, connectors, and accessories as per the site requirements. As per IEC 61000, IEC 60950-1, IEC 61131, IEC 60603-7, IEC 61935-1,	No	1.00		
SECURITY CAMERA	Supply, installation, testing, and commissioning of external security cameras, including weatherproof IP-rated enclosures (minimum IP66), high-definition cameras (minimum 1080p resolution) with night vision, motion detection, and wide dynamic range (WDR) features, along with mounting brackets, junction boxes, cabling (Cat6 or RG59 with power), connectors, and all necessary accessories. The system shall comply with IEC, BS, and IS standards and integrate with the central monitoring system as per project specifications	No	8.00		
b	Supply, installation, testing, and commissioning of PTZ (Pan-Tilt-Zoom) cameras with high-definition resolution (minimum 1080p), 360° rotational coverage, optical zoom (minimum 20x), night vision, motion tracking, and weatherproof IP66-rated enclosures. The scope includes suitable	No	1.00		

	mounting brackets, junction boxes, cabling (Cat6 or RG59 with power), connectors, power supply units, and integration with the central monitoring system. All components shall comply with IEC, BS, and IS standards and meet project specifications.			
c	Supply, installation, testing, and commissioning of a 32-channel Network Video Recorder (NVR) with support for high-definition IP cameras, built-in storage (minimum 8TB, expandable), H.265 video compression, ONVIF compliance, remote viewing capability, and HDMI/VGA outputs for live monitoring. The scope includes power supplies, necessary connectors, and integration with the surveillance system, ensuring compliance with IEC, BS, and IS standards.	No	2.00	
d	Supply, installation, testing, and commissioning of a PoE network switch with a minimum of 8 ports, supporting IEEE 802.3af/802.3at standards, Gigabit Ethernet connectivity, integrated power supply, and sufficient power budget to support connected devices such as IP cameras. The scope includes necessary mounting accessories, patch cables, and integration with the surveillance or network system, ensuring compliance with IEC, BS, and IS standards.	No	3.00	
е	Supply, installation, testing, and commissioning of CAT6 A Cable with PVC conduit with complete accessories.	m	1,800.00	
CABLE TRAY	Supply, installation, testing, and commissioning of perforated cable trays size 200 X 50 mm, made of GI with powder coated with a thickness of not less than 2mm, including bends, tees, couplers, support brackets, and all necessary hardware. The scope includes earthing of the tray using GI strips (minimum 25mm x 6mm) with appropriate connectors and compliance with IEC, BS, and IS standards for safe and reliable installation.	m	40.00	
b	Supply, installation, testing, and commissioning of perforated cable trays size 150 X 50 mm, made of GI with powder coated with a thickness of not less than 2mm, including bends, tees, couplers, support brackets, and all necessary hardware. The scope includes earthing of the tray using GI strips (minimum 25mm x 6mm) with appropriate connectors and compliance with IEC, BS, and IS standards for safe and reliable installation.	m	60.00	
С	Supply, installation, testing, and commissioning of perforated cable trays size 100 X 50 mm, made of GI with powder coated with a thickness of not less than 2mm, including bends, tees, couplers,	m	88.00	

	support brackets, and all necessary hardware. The scope includes earthing of the tray using GI strips (minimum 25mm x 6mm) with appropriate connectors and compliance with IEC, BS, and IS standards for safe and reliable installation.			
CABLE SHOES AND CABLE GLANDS (vi)	Supply and installation of cable shoes at both ends of armored and un-armored cables from Transformer to MCP and from MCP to various DBs. 3.5 core 185 sq. mm. Aluminium Cable Glands	No	4.00	
ELEMENT No. 14	FINISHING			
a)	INTERNAL FINISHINGS			
i)	Floor finish: (Tiles, slab or block finishings)		
a)	Porcelain Tiles			
A	Non-glazed porcelain tile fixing on floor and skirting of approved color, brand,pattern & thickness in proper line & level laid in required thickness base plaster of 1:4 cement sand mortar and green morter with 4mm joints filled with special tile grout as per drawing, specification and instruction all complete.	M2	24.00	
BEDS OR BACKINGS	BEDS OR BACKINGS Cement and sand screed (1:3) steel trowelled to a smooth floor finish laid on concrete bed,internally. 38mm thick screed to floor	m2	648.00	
ii	Providing, mixing, laying cement sand punning with 1:1 cement sand mortar on floors, wall in true line & level including curing as per drawing, specification and instructions of engineer all complete. Cement slarry Generally to floor surfaces	m2	691.00	
ii)	Wall finish:			
a)	Internal Plastering			
A	Plaster;12.5mm first coat of cement and sand (1:3);3mm second coat of cement and lime putty(1:5);steel trowelled to smooth: 15mm two coat work;to concrete or blockwork base;generally to walls, internally and externally	M2	926.00	
В	20mm two coat work;to concrete or blockwork base;generally to walls, internally and externally	m2	321.00	
WALL TILES	Glazed porcelain wall tiles, imported from Italy or other approved equal; with approved colour; glazed; to regular pattern; bedding and jointing in cement mortar (1:4); grouting joints with coloured cement Walls tiles to approved sizes	m2	72.00	
ELEMENT No. 15	PAINTING AND DECORATING			
a)	INTERNAL WORK:			
A	Painting, Internal work, three coats, silk acrylic emulsion paint, plaster surface Walls	m2	902.00	

	and Ceiling generally				
b)	EXTERNAL WORK:				
i)	External Painting				
A	Painting, External work, three coats weather guard paint; cement render surfaces Walls and Ceiling generally	M2	346.00		
STEEL SURFACES PAINTING	Prepare and apply two or more coats of Synthetic Enamel Paint over timber/iron surface including one coat of primer to give an even and uniform shade as per drawing, specification and instrucitons. Gerally to grilles/steel surfaces	m2	49.00		
	PART E: OFFICE BUILDING- MEC	CHANICAI	L WORKS		
BILL No 3	MEASURED WORKS				
ELEMENT No.10	AIR CONDITIONING AND MECHANIC	AL VENTI	LATIONS		
iii)	MECHANICAL VENTILATION				
a)	Supply, Install inline extract fan and wall r standby unit and automatic change over sw		for toilet exti	act system	complete with
A - Toilet Exhaust Fan	Supply, install, test and commissioning in- line extract fan manufactured by Xpelair with capacity 500m3/hr complete with associated accessories to enable fan to work. However othermanufacturer approved equal will be accepted.	No	3.00		
В	Supply, install, test and commissioning in- line extract fan manufactured by Xpelair with capacity 250m3/hr complete with associated accessories to enable fan to work. However othermanufacturer approved equal will be accepted.	No	1.00		
C - Exhaust ducts	Supply and install ventilation duct in galvanized steel plate, with flanged joints air-tightened with approved long lasting sealing compound in accordance with BS requirements, including straps, drawl bolts, screws and brackets for suspension. Plate thickness 0.8mm 100mm Diameter	m	20.00		
D	Ditto; 150mm Diameter	m	10.00		
Е	Supply and install 150mm diameter disc valve to be mounted in the toilet	No	7.00		
F	Supply and install Extract grilles to be mounted in the wall	No	4.00		
G	Supply and install flexible duct with 100mm diameter	m	8.00		
AIRCONDITIONING INSTALLATIONS - OFFICE BUILDING	Supply, install, test and commission the A/C units Manufactured by LG. The outdoor units should operate up to 46oC DB temperature. However Manufacturer approved equal will be accepted. Single split air conditioners system (Indoor & Outdoor units) in-ceiling mounted type indoor unit of capacity 36,000 Btu/hr each completed with condensate pump and wireless controllers	No	1.00		

В	Single split air conditioners system (Indoor & Outdoor units) in-ceiling mounted type indoor unit of capacity 24,000 Btu/hr each completed with condensate pump and wireless controllers	No	3.00	
С	Single split air conditioners system (Indoor & Outdoor units) in-wall mounted type indoor unit of capacity 24,000 Btu/hr each completed with wireless controllers	No	2.00	
D	Single split air conditioners system (Indoor & Outdoor units) in-wall mounted type indoor unit of capacity 18,000 Btu/hr each completed with wireless controllers	No	1.00	
Е	Single split air conditioners system (Indoor & Outdoor units) in-wall mounted type indoor unit of capacity 15,000 Btu/hr each completed with wireless controllers	No	3.00	
F	Single split air conditioners system (Indoor & Outdoor units) in-wall mounted type indoor unit of capacity 9,000 Btu/hr each completed with wireless controllers	No	9.00	
A- REFRIGERANT PIPING	Supply, install, test and commission copper piping for liquid and vapour refrigerants, run in vertical/ horizontal trunk including all joints and connection to indoor and outdoor units insulated with "Armaflex" or similar to be approvaed and charged with R 410 refrigerant gas. For connecting one indoor A/C unit with one outdoor unit (36,000 Btu/hr cooling), liquid and vapour line	m	15.00	
В	Ditto; For connecting one indoor A/C unit with one outdoor unit (24,000 Btu/hr cooling), liquid and vapor line	m	45.00	
С	Ditto; For connecting one indoor A/C unit with one outdoor unit (18,000 Btu/hr cooling), liquid and vapour line	m	15.00	
Е	For connecting one indoor A/C unit with one outdoor unit (15,000 Btu/hr cooling), liquid and vapour line	m	15.00	
F	For connecting one indoor A/C unit with one outdoor unit (9,000 Btu/hr cooling), liquid and vapour line	m	60.00	
A - Condensate Drainage System	Supply, install, test and commision condensate drainage system in PVC pipe in accordance with BS 3505 and 4634. All pipes to be insulated with 10mm rock wool or styropur and provided with vapour barrier and installing at a slope of 1:50 Allow for all joints and necessary fittings. Dia 32 mm	m	32.00	
В	Ditto; Dia 25 mm	m	152.00	
С	Supply , install, commisioning and over/under voltage protection to matching with the capacity of A/C .	No	19.00	
D - Wiring	Supply and installation of wiring and power connection from DP switches to the AC outdoor units mounted on the canopy/	No	19.00	

	external wall as indicated in the drawings.			
E -Trunking	Allow for PVC trunk to suite surface refrigerant/ condensate pipes run vertical	m	95.00	
F - Security Grill	Allow for security grills complete with padlock. The grill color to be approved by Architect.	No	19.00	
G - Bracket	Allow for mounted bracket for air condition units	No	19.00	

Summary	
BILL No 3 MEASURED WORKS	0.00
SERIES 1000 GENERAL	0.00
BILL NO. 1 PRELIMINARIES AND GENERAL MATTERS	0.00
SERIES 2000 DRAINAGE	0.00
SERIES 3000 EARTHWORKS AND PAVEMENT LAYERS OF GRAVEL OR CRUSHED STONE	0.00
SERIES 4000 BITUMINOUS LAYERS AND SEALS	0.00
SERIES 5000 ANCILLARY ROADWORKS	0.00
SERIES 8000 STREET LIGHTS	0.00
BILL No 2 PRIME COST AND PROVISIONAL SUMS	0.00
SERIES 9000 DAYWORK RATES	0.00
A. Total of Bills	2,228,134,500.00
B. Less Specified Provisional Sum	2,228,134,500.00
C. SUB TOTAL [(A) - (B)]	0.00
D. ADD Provisional Sum of Physical Contingency	0.00
E. SUB TOTAL $[(C) + (D)]$	0.00
F. ADD Provisional Sum of Variation of Prices	0.00
G. Sub Total $[(E) + (F)]$	0.00
H. ADD Value Added Tax (VAT) [18% of G]	0.00
I. Bid Price [(A) + (D) +(F) + (H)] Carried to the Form of Tender	2,228,134,500.00



PART 3 – CONDITIONS OF CONTRACT FO	

SECTION VIII: GENERAL CONDITIONS OF CONTRACT

other documents listed therein, should be a complete document expressing fairly the rights and obligations of both parties.	and
These General Conditions of Contract have been developed on the basis of considerable international experience in t	the
drafting and management of contracts, bearing in mind a trend in the construction industry towards simpler, more straig	ght
forward language.	

The GCC can be used for both smaller admeasurement contracts and lump sum contracts.

A: GENERAL

		A: GENERAL
1. Definition	1.1	Boldface type is used to identify defined terms.
		(a) The Accepted Contract Amount means the amount accepted in
		the Letter of Acceptance for the execution and completion of
		the Works and the remedying of any defects.
		(b) The Activity Schedule is a schedule of the activities comprising
		the construction, installation, testing, and commissioning of the
		Works in a lump-sum contract. It includes a lump-sum price for
		each activity, which is used for valuations and for assessing the
		effects of Variations and Compensation Events.
		(c) The Adjudicator is the person appointed jointly by the
		Employer and the Contractor to resolve disputes in the first
		instance, as provided for in GCC 23.
		(d) Bank means the financing institution named in the PCC .
		(e) Bill of Quantities means the priced and completed Bill of
		Quantities forming part of the Bid.
		(f) Compensation Events are those defined in GCC Clause 42
		hereunder.
		(g) The Completion Date is the date of completion of the Works as
		certified by the Project Manager, in accordance with GCC Sub-
		Clause 57.1.
		(h) The Contract is the Contract between the Employer and the
		Contractor to execute, complete, and maintain the Works. It
		consists of the documents listed in GCC Sub-Clause 2.3 below.
		(i) The Contractor is the party whose Bid to carry out the Works
		has been accepted by the Employer.
		(j) The Contractor's Bid is the completed bidding document
		submitted by the Contractor to the Employer.
		(k) The Contract Price is the Accepted Contract Amount stated in
		the Letter of Acceptance and thereafter as adjusted in
		accordance with the Contract.
		(l) Days are calendar days; months are calendar months.
		(m) Dayworks are varied work inputs subject to payment on a time
		basis for the Contractor's employees and Equipment, in addition
		to payments for associated Materials and Plant.
		(n) A Defect is any part of the Works not completed in accordance
		with the Contract.
		(o) The Defects Liability Certificate is the certificate issued by
		l i i
		Project Manager upon correction of defects by the Contractor.
		(p) The Defects Liability Period is the period named in the PCC
		pursuant to GCC Sub-Clause 38.1 and calculated from the
		Completion Date.
		(q) Drawings means the drawings of the Works, as included in the
		Contract, and any additional and modified drawings issued by
		(or on behalf of) the Employer in accordance with the Contract,
		include calculations and other information provided or approved
		by the Project Manager for the execution of the Contract.
		(r) The Employer is the party who employs the Contractor to carry
		out the Works, as specified in the PCC.
		(s) Equipment is the Contractor's machinery and vehicles brought
		temporarily to the Site to construct the Works.
		(t) " In writing " or "written" means hand-written, type-written,
		printed or electronically made, and resulting in a permanent
		record; (v) The Initial Contract Price is the Contract Price listed in the
		(u) The Initial Contract Price is the Contract Price listed in the
		Employer's Letter of Acceptance.
		(v) The Intended Completion Date is the date on which it is
		intended that the Contractor shall complete the Works. The
		Intended Completion Date is specified in the PCC. The
		Intended Completion Date may be revised only by the Project
		Manager by issuing an extension of time or an acceleration
		order.
		(w) Materials are all supplies, including consumables, used by the
	<u> </u>	, rr, at a of

- Contractor for incorporation in the Works.
- (x) **Plant** is any integral part of the Works that shall have a mechanical, electrical, chemical, or biological function.
- (y) The Project Manager is the person named in the PCC (or any other competent person appointed by the Employer and notified to the Contractor, to act in replacement of the Project Manager) who is responsible for supervising the execution of the Works and administering the Contract.
- (z) **PCC** means Particular Conditions of Contract.
- (aa) The **Site** is the area defined as such in the PCC.
- (bb) **Site Investigation Reports** are those that were included in the bidding document and are factual and interpretative reports about the surface and subsurface conditions at the Site.
- (cc) **Specification** means the Specification of the Works included in the Contract and any modification or addition made or approved by the Project Manager.
- (dd) The **Start Date** is given in the **PCC.** It is the latest date when the Contractor shall commence execution of the Works. It does not necessarily coincide with any of the Site Possession Dates.
- (ee) A **Subcontractor** is a person or corporate body who has a Contract with the Contractor to carry out a part of the work in the Contract, which includes work on the Site.
- (ff) **Temporary Works** are works designed, constructed, installed, and removed by the Contractor that are needed for construction or installation of the Works.
- (gg) A **Variation** is an instruction given by the Project Manager which varies the Works.
- (hh) The **Works** are what the Contract requires the Contractor to construct, install, and turn over to the Employer, as defined in the PCC.
- (ii) "Contractor's Personnel" refers to all personnel whom the Contractor utilizes on the Site or other places where the Works are carried out, including the staff, labor and other employees of each Subcontractor.
- (jj) **"Key Personnel"** means the positions (if any) of the Contractor's personnel that are stated in the Specification.
- (kk) "ES" means Environmental and Social (including Sexual Exploitation and Abuse (SEA), and Sexual Harassment (SH)):
- (ll) "Sexual Exploitation and Abuse" "(SEA)" means the following:
 - **Sexual Exploitation** is defined as any actual or attempted abuse of position of vulnerability, differential power or trust, for sexual purposes, including, but not limited to, profiting monetarily, socially or politically from the sexual exploitation of another. In Bank financed operations/projects, sexual exploitation occurs when access to or benefit from a Bank financed Goods, Works, Non-consulting Services or Consulting Services is used to extract sexual gain;
 - Sexual Abuse is defined as the actual or threatened physical intrusion of a sexual nature, whether by force or under unequal or coercive conditions;
- (mm) "Sexual Harassment" "(SH)" is defined as unwelcome sexual advances, requests for sexual favors, and other verbal or physical conduct of a sexual nature by the Contractor's Personnel with other Contractor's or Employer's Personnel; and
- (nn) "Employer's Personnel" refers to the Project Manager and all other staff, labor and other employees (if any) of the Project Manager and of the Employer engaged in fulfilling the Employer's obligations under the Contract; and any other personnel identified as Employer's Personnel, by a notice

		from the Employer or the Project Manager to the Contractor.
2. Interpretation	2.1	In interpreting these GCC, words indicating one gender include all
		genders. Words indicating the singular also include the plural and
		words indicating the plural also include the singular. Headings have no significance. Words have their normal meaning under the
		language of the Contract unless specifically defined. The Project
		Manager shall provide instructions clarifying queries about these
	2.2	GCC.
	2.2	If sectional completion is specified in the PCC, references in the GCC to the Works, the Completion Date, and the Intended
		Completion Date apply to any Section of the Works (other than
		references to the Completion Date and Intended Completion Date for the whole of the Works).
	2.3	The documents forming the Contract shall be interpreted in the
		following order of priority: (a) Agreement,
		(b) Letter of Acceptance,
		(c) Letter of Bid,
		(d) Particular Conditions of Contract,
		(e) General Conditions of Contract, including Appendices,
		(f) Specification,
		(g) Drawings,
		(h) Bill of Quantities, and
		(i) any other document listed in the PCC as forming part of the
2 Language and Law	3.1	Contract. The language of the Contract and the law governing the Contract are
3. Language and Law	3.1	stated in the PCC .
	3.2	Throughout the execution of the Contract, the Contractor shall
		comply with the import of goods and services prohibitions in the Employer's country when:
		(a) as a matter of law or official regulations, the Borrower's
		country prohibits commercial relations with that country; or
		(b) by an act of compliance with a decision of the United Nations
		Security Council taken under Chapter VII of the Charter of the
		United Nations, the Borrower's Country prohibits any import of goods from that country or any payments to any country,
		person, or entity in that country.
4. Project Manager's Decisions	4.1	Except where otherwise specifically stated, the Project Manager
		shall decide contractual matters between the Employer and the Contractor in the role representing the Employer.
5. Delegation	5.1	Unless otherwise specified in the PCC, the Project Manager may
		delegate any of his duties and responsibilities to other people,
		except to the Adjudicator, after notifying the Contractor, and may
6. Communications	6.1	revoke any delegation after notifying the Contractor. Communications between parties that are referred to in the
		Conditions shall be effective only when in writing. A notice shall be
7.01	7.1	effective only when it is delivered.
7. Subcontracting	7.1	The Contractor may subcontract with the approval of the Project Manager but may not assign the Contract without the approval of
		the Employer in writing. Subcontracting shall not alter the
		Contractor's obligations. The Contractor shall require that its
		Subcontractors execute the Works in accordance with the Contract, including complying with the relevant ES requirements and the
		obligations set out in Sub-Clause 28.1
	7.2	Submision by the Contractor for approval of the Project Manager,
		addition of any Subcontractor not named in the Contract, shall also include the Subcontractor's declaration in accordance with
		Appendix C- Sexual exploitation and Abuse (SEA) and/or Sexual
		Harassment (SH) Performance Declaration

		·
8. Other Contractors	8.1	The Contractor shall cooperate and share the Site with other contractors, public authorities, utilities, and the Employer between the dates given in the Schedule of Other Contractors, as referred to in the PCC . The Contractor shall also provide facilities and services for them as described in the Schedule. The Employer may
		modify the Schedule of Other Contractors, and shall notify the Contractor of any such modification.
	8.2	The Contractor shall also, as stated in the Specification or as instructed by the Project Manager, cooperate with and allow
		appropriate opportunities for the Employer's or any other personnel, notified to the Contractor by the Employer or Project Manager, to
		conduct any environmental and social assessment.
9. Personnel and Equipment	9.1	The Contractor shall employ the Key Personnel and use the
		Equipment identified in its Bid, to carry out the Works or other
		personnel and Equipment approved by the Project Manager. The
		Project Manager shall approve any proposed replacement of Key
		Personnel and Equipment only if their relevant qualifications or
		characteristics are substantially equal to or better than those
		proposed in the Bid.
	9.2	The Project Manager may require the Contractor to remove (or
		cause to be removed) any person employed on the Site or Works,
		including the Key Personnel (if any), who:
		(a) persists in any misconduct or lack of care;
		(b) carries out duties incompetently or negligently;
		(c) fails to comply with any provision of the Contract;
		(d) persists in any conduct which is prejudicial to safety, health,
		or the protection of the environment;
		(e) based on reasonable evidence, is determined to have engaged
		in Fraud and Corruption during the execution of the Works;
		(f) has been recruited from the Employer's Personnel;
		(g) undertakes behavior which breaches the Code of Conduct for
		Contractor's Personnel (ES).
		If appropriate, the Contractor shall then promptly appoint (or cause
		to be appointed) a suitable replacement with equivalent skills and
		experience.
		Notwithstanding any requirement from the Project Manager to
		remove or cause to remove any person, the Contractor shall take
		immediate action as appropriate in response to any violation of (a)
		through (g) above. Such immediate action shall include removing
		(or causing to be removed) from the Site or other places where the
		Works are being carried out, any Contractor's Personnel who
		engages in (a), (b), (c), (d), (e) or (g) above or has been recruited as stated in (f) above.
	9.3	The Contractor shall take all necessary safety measures to avoid the
		occurrence of incidents and injuries to any third party, associated
		with the use of, if any, Equipment on public roads or other public
		infrastructure. The Contractor shall monitor road safety incidents
		and accidents to identify negative safety issues, and establish and
		implement necessary measures to resolve them.
	9.4	Labor
		9.4.1 Engagement of Staff and Labor. The Contractor shall provide
		and employ on the Site for the execution of the Works such
		skilled, semi-skilled and unskilled labor as is necessary for
		the proper and timely execution of the Contract. The
		Contractor is encouraged, to the extent practicable and
		reasonable, to employ staff and labor with appropriate
		qualifications and experience from sources within the
		Country.
		Unless otherwise provided in the Contract, the Contractor shall
		be responsible for the recruitment, transportation,
		accommodation and welfare facilities in accordance with
		GCC Sub-Clause 9.4.6, of the Contractor's Personnel, and
		for all payments in connection therewith.

- The Contractor shall provide the Contractor's Personnel information and documentation that are clear and understandable regarding their terms and conditions of employment. The information and documentation shall set out their rights under relevant labor laws applicable to the Contractor's Personnel (which will include any applicable collective agreements), including their rights related to hours of work, wages, overtime, compensation and benefits, as well as those arising from any requirements in the Specification. The Contractor's Personnel shall be informed when any material changes to their terms or conditions of employment occur.
- 9.4.2 Conditions of Labor. The Contractor shall inform the Contractor's Personnel about:
 - (a) any deduction to their payment and the conditions of such deductions in accordance with the applicable laws or as stated in the Specification; and
 - (b) their liability to pay personal income taxes in the Country in respect of such of their salaries, wages, allowances and any benefits as are subject to tax under the laws of the Country for the time being in force.

The Contractor shall perform such duties in regard to such deductions thereof as may be imposed on him by such laws.

Where required by applicable laws or as stated in the Specification, the Contractor shall provide the Contractor's Personnel written notice of termination of employment and details of severance payments in a timely manner. The Contractor shall have paid the Contractor's Personnel (either directly or where appropriate for their benefit) all due wages and entitlements including, as applicable, social security benefits and pension contributions, on or before the end of their engagement/employment.

- 9.4.3 The Contractor may bring into the Country any foreign personnel who are necessary for the execution of the Works to the extent allowed by the applicable Laws. The Contractor shall ensure that these personnel are provided with the required residence visas and work permits. The Employer will, if requested by the Contractor, use its best endeavors in a timely and expeditious manner to assist the Contractor in obtaining any local, state, national, or government permission required for bringing in the Contractor's personnel.
- 9.4.4 The Contractor shall at its own expense provide the means of repatriation to and the Contractor's Personnel employed on the Contract at the Site to their various home countries. It shall also provide suitable temporary maintenance of all such persons from the cessation of their employment on the Contract to the date programmed for their departure. In the event that the Contractor defaults in providing such means of transportation and temporary maintenance, the Employer may provide the same to such personnel and recover the cost of doing so from the Contractor.
- 9.4.5 Disorderly conduct. The Contractor shall at all times during the progress of the Contract use its best endeavors to prevent any unlawful, riotous or disorderly conduct or behavior by or amongst the Contractor's Personnel.
- 9.4.6 Facilities for Staff and Labor. Except as otherwise stated in the Specification, the Contractor shall provide and maintain all necessary accommodation and welfare facilities for the Contractor's Personnel. If stated in the Specification, the Contractor shall give access to or provide services that

- accommodate the physical, social and cultural needs of the Contractor's Personnel. The Contractor shall also provide similar facilities for the Employer's Personnel if stated in the Specification.
- 9.4.7 The Contractor shall, in all dealings with the Contractor's Personnel, pay due regard to all recognized festivals, official holidays, religious or other customs and all local laws and regulations pertaining to the employment of labor. The Contractor shall provide the Contractor's Personnel annual holiday and sick, maternity and family leave, as required by applicable laws or as stated in the Specification.
- 9.4.8 Supply of Foodstuffs. The Contractor shall arrange for the provision of a sufficient supply of suitable food as may be stated in the Specification at reasonable prices for the Contractor's Personnel for the purposes of or in connection with the Contract.
- 9.4.9 Supply of Water. The Contractor shall, having regard to local conditions, provide on the Site an adequate supply of drinking and other water for the use of the Contractor's Personnel.
- 9.4.10 Measures against Insect and Pest Nuisance. The Contractor shall at all times take the necessary precautions to protect the Contractor's Personnel employed on the Site from insect and pest nuisance, and to reduce the danger to their health. The Contractor shall comply with all the regulations of the local health authorities, including use of appropriate insecticide.
- 9.4.11 Alcoholic Liquor or Drugs. The Contractor shall not, otherwise than in accordance with the laws of the Country, import, sell, give, barter or otherwise dispose of any alcoholic liquor or drugs, or permit or allow importation, sale, gift, barter or disposal thereto by Contractor's Personnel.
- 9.4.12 Arms and Ammunition. The Contractor shall not give, barter, or otherwise dispose of, to any person, any arms or ammunition of any kind, or allow Contractor's Personnel to do so.
- 9.4.13 Funeral Arrangements. The Contractor shall be responsible, to the extent required by local regulations, for making any funeral arrangements for any of its local employees who may die while engaged upon the Works.
- 9.4.14 Forced Labor. The Contractor, including its Subcontractors, shall not employ or engage forced labor. Forced labor consists of any work or service, not voluntarily performed, that is exacted from an individual under threat of force or penalty, and includes any kind of involuntary or compulsory labor, such as indentured labor, bonded labor or similar labor-contracting arrangements. No persons shall be employed or engaged who have been subject to trafficking. Trafficking in persons is defined as the recruitment, transportation, transfer, harboring or receipt of persons by means of the threat or use of force or other forms of coercion, abduction, fraud, deception, abuse of power, or of a position of vulnerability, or of the giving or receiving of payments or benefits to achieve the consent of a person having control over another person, for the purposes of exploitation.
- 9.4.15 Child Labor. The Contractor, including its Subcontractors, shall not employ or engage a child under the age of 14 unless the national law specifies a higher age (the minimum age). The Contractor, including its Subcontractors, shall not employ or engage a child between the minimum age and the age of 18 in a manner that is likely to be hazardous, or to

interfere with, the child's education, or to be harmful to the child's health or physical, mental, spiritual, moral, or social development. The Contractor including its Subcontractors, shall only employ or engage children between the minimum age and the age of 18 after an appropriate risk assessment has been conducted by the Contractor with the Project Manager's approval. The Contractor shall be subject to regular monitoring by the Project Manager that includes monitoring of health, working conditions and hours of work. Work considered hazardous for children is work that, by its nature or the circumstances in which it is carried out, is likely to jeopardize the health, safety, or morals of children. Such work activities prohibited for children include work:

- (a) with exposure to physical, psychological or sexual
- (b) underground, underwater, working at heights or in confined spaces;
- (c) with dangerous machinery, equipment or tools, or involving handling or
- (d) transport of heavy loads;
- (e) in unhealthy environments exposing children to hazardous substances, agents, or processes, or to temperatures, noise or vibration damaging to health; or
- (f) under difficult conditions such as work for long hours, during the night or in confinement on the premises of the employer.
- 9.4.16 Employment Records of Workers. The Contractor shall keep complete and accurate records of the employment of labor at the Site. The records shall include the names, ages, genders, hours worked, and wages paid to all workers. These records shall be summarized on a monthly basis and submitted to the project Manager.
- 9.4.17 Workers' Organizations. In countries where the relevant labor laws recognize workers' rights to form and to join workers' organizations of their choosing and to bargain collectively without interference, the Contractor shall comply with such laws. In such circumstances, the role of legally established workers' organizations and legitimate workers' representatives will be respected, and they will be provided with information needed for meaningful negotiation in a timely manner. Where the relevant labor laws substantially restrict workers' organizations, the Contractor shall enable alternative means for the Contractor's Personnel to express their grievances and protect their rights regarding working conditions and terms of employment. The Contractor shall not seek to influence or control these alternative means. The Contractor shall not discriminate or retaliate against the Contractor's Personnel who participate, or seek to participate, in such organizations and collective bargaining or alternative mechanisms. Workers' organizations are expected to fairly represent the workers in the workforce.
- 9.4.18 Non-Discrimination and Equal Opportunity. The Contractor shall not make decisions relating to the employment or treatment of Contractor's Personnel on the basis of personal characteristics unrelated to inherent job requirements. The Contractor shall base the employment of Contractor's Personnel on the principle of equal opportunity and fair treatment, and shall not discriminate with respect to any aspects of the employment relationship, including recruitment and hiring, compensation (including wages and

		benefits), working conditions and terms of employment,
		access to training, job assignment, promotion, termination of employment or retirement, and disciplinary practices. Special measures of protection or assistance to remedy past discrimination or selection for a particular job based on the inherent requirements of the job shall not be deemed discrimination. The Contractor shall provide protection and assistance as necessary to ensure non-discrimination and equal opportunity, including for specific groups such as women, people with disabilities, migrant workers and children (of working age in accordance with GCC Sub-Clause 9.4.15). 9.4.19 Contractor's Personnel Grievance Mechanism. The
		Contractor shall have a grievance mechanism for Contractor's Personnel, and where relevant the workers' organizations stated in GCC Sub-Clause 9.4.17, to raise workplace concerns. The grievance mechanism shall be proportionate to the nature, scale, risks and impacts of the Contract. The mechanism shall address concerns promptly, using an understandable and transparent process that provides timely feedback to those concerned in a language they understand, without any retribution, and shall operate in an independent and objective manner. The Contractor's Personnel shall be informed of the grievance mechanism at the time of engagement for the Contract, and the measures put in place to protect them against any reprisal for its use. Measures will be put in place to make the grievance mechanism easily accessible to all Contractor's Personnel. The grievance mechanism shall not impede access to other judicial or administrative remedies that might be available, or substitute for grievance mechanisms provided through collective agreements. The grievance mechanism may utilize existing grievance mechanisms, providing that they are properly designed and implemented, address concerns promptly, and are readily accessible to Contractor's Personnel. Existing grievance mechanisms may be supplemented as needed with Contract-specific
		9.4.20 Training of Contractor's Personnel. The Contractor shall provide appropriate training to relevant Contractor's Personnel on ES aspects of the Contract, including appropriate sensitization on prohibition of SEA and SH, and health and safety training referred to in GCC Sub-Clause 18.2. As stated in the Specification or as instructed by the Project Manager, the Contractor shall also allow appropriate opportunities for the relevant Contractor's Personnel to be trained on ES aspects of the Contract by the Employer's Personnel. The Contractor shall provide training on SEA and SH, including its prevention, to any of its personnel who has a role to supervise other Contractor's Personnel.
10. Employer's and Contractor's Risks	10.1	The Employer carries the risks which this Contract states are Employer's risks, and the Contractor carries the risks which this Contract states are Contractor's risks.
11. Employer's Risks	11.1	From the Start Date until the Defects Liability Certificate has been issued, the following are Employer's risks: (a) The risk of personal injury, death, or loss of or damage to property (excluding the Works, Plant, Materials, and Equipment), which are due to
		(i) use or occupation of the Site by the Works or for the purpose of the Works, which is the unavoidable result of the Works or
1		(ii) negligence, breach of statutory duty, or interference with

	,	
		any legal right by the Employer or by any person employed by or contracted to him except the Contractor.
	11.2	 (b) (The risk of damage to the Works, Plant, Materials, and Equipment to the extent that it is due to a fault of the Employer or in the Employer's design, or due to war or radioactive contamination directly affecting the country where the Works are to be executed. From the Completion Date until the Defects Liability Certificate has been issued, the risk of loss of or damage to the Works, Plant, and Materials is an Employer's risk except loss or damage due to (a) a Defect which existed on the Completion Date,
		(b) an event occurring before the Completion Date, which was not itself an Employer's risk, or
		(c) the activities of the Contractor on the Site after the Completion Date.
12. Contractor's Risks	12.1	From the Starting Date until the Defects Liability Certificate has been issued, the risks of personal injury, death, and loss of or damage to property (including, without limitation, the Works, Plant, Materials, and Equipment) which are not Employer's risks are Contractor's risks.
13. Insurance	13.1	The Contractor shall provide, in the joint names of the Employer and the Contractor, insurance cover from the Start Date to the end of the Defects Liability Period, in the amounts and deductibles stated in the PCC for the following events which are due to the Contractor's risks: (a) loss of or damage to the Works, Plant, and Materials; (b) loss of or damage to Equipment;
		(c) loss of or damage to property (except the Works, Plant, Materials, and Equipment) in connection with the Contract; and
	13.2	(d) personal injury or death. Policies and certificates for insuranceshall be delivered by the Contractor to the Project Manager for the ProjectManager's approval before the Start Date. All such insurance shall provide forcompensation to be payable in the types and proportions of currencies required rectify the loss or damage incurred.
	13.3	If the Contractor does not provide any of the policies and certificates required, the Employer may effect the insurance which the Contractor should have provided and recover the premiums the Employer has paid from payments otherwise due to the Contractor or, if no payment is due, the payment of the premiums shall be a debt due.
	13.4	Alterations to the terms of an insurance shall not be made without the approval of the Project Manager.
	13.5	Both parties shall comply with any conditions of the insurance policies.
14. Site Data	14.1	The Contractor shall be deemed to have examined any Site Data referred to in the PCC , supplemented by any information available to the Contractor.
15. Contractor to Construct the Works	15.1	The Contractor shall construct and install the Works in accordance with the Specification and Drawings.
	15.2	If the Contract specifies that the Contractor shall design any part of the permanent Works, the Contractor shall take into the Employer's requirements which may include, if stated in the Specification: (a) designing structural elements of the Works taking into
		account climate change considerations; (b) applying the concept of universal access (the concept of

		universal access means unimpeded access for people of all ages and abilities in different situations and under various circumstances; and
		(c) considering the incremental risks of the public's potential exposure to operational accidents or natural hazards, including extreme weather events.
16. The Works to Be Completed by the Intended Completion Date	16.1	The Contractor may commence execution of the Works on the Start Date and shall carry out the Works in accordance with the Program submitted by the Contractor, as updated with the approval of the Project Manager, and complete them by the Intended Completion Date.
	16.2	The Contractor shall not carry out mobilization to the Site unless the Project Manager gives approval, an approval that shall not be unreasonably delayed, to the measures the Contractor proposes to address environmental and social risks and impacts, which at a minimum shall include applying the Management Strategies and Implementation Plans (MSIPs) and Code of Conduct for Contractor's Personnel submitted as part of the Bid and agreed as part of the Contract. The Contractor shall submit, to the Project Manager for its approval any additional MSIPs as are necessary to manage the ES risks and impacts of ongoing Works. These MSIPs collectively comprise the Contractor's Environmental and Social Management Plan (C-ESMP). The Contractor shall review the C-ESMP, periodically (but not less than every six (6) months), and update it as required to ensure that it contains measures appropriate to the Works. The updated C-ESMP shall be submitted to the Project
17. Approval by the Project Manager	17.1	Manager for its approval. The Contractor shall submit Specification and Drawings showing the proposed Temporary Works to the Project Manager, for his
	17.2	approval. The Contractor shall be responsible for design of Temporary
	17.3	Works. The Project Manager's approval shall not alter the Contractor's responsibility for design of the Temporary Works.
	17.4	The Contractor shall obtain approval of third parties to the design of the Temporary Works, where required.
	17.5	All Drawings prepared by the Contractor for the execution of the temporary or permanent Works, are subject to prior approval by the Project Manager before this use.
18. Health, Safety and Protection of the Environment	18.1	The Contractor shall be responsible for the safety of all activities on the Site.
	18.2	The Contractor shall: (a) comply with all applicable health and safety regulations and Laws;
		(b) comply with all applicable health and safety obligations specified in the Contract;
		(c) take care for the health and safety of all persons entitled to be on the Site and other places, if any, where the Works are being executed;
		(d) keep the Site and Works clear of unnecessary obstruction so as to avoid danger to these persons;
		(e) provide fencing, lighting, safe access, guarding and watching of the Works until the issue of the Contract Certificate of Completion;
		(f) provide any Temporary Works (including roadways, footways, guards and fences) which may be necessary, because of the execution of the Works, for the use and protection of the

public and of owners and occupiers of adjacent land;

- (g) provide health and safety training of Contractor's Personnel as appropriate and maintain training records;
- (h) actively engage the Contractor's Personnel in promoting understanding, and methods for, implementation of health and safety requirements, as well as in providing information to Contractor's Personnel, training on occupational safety and health, and provision of personal protective equipment without expense to the Contractor's Personnel;
- (i) put in place workplace processes for Contractor's Personnel to report work situations that they believe are not safe or healthy, and to remove themselves from a work situation which they have reasonable justification to believe presents an imminent and serious danger to their life or health;
- (j) Contractor's Personnel who remove themselves from such work situations shall not be required to return to work until necessary remedial action to correct the situation has been taken. Contractor's Personnel shall not be retaliated against or otherwise subject to reprisal or negative action for such reporting or removal;
- (k) where the Employer's Personnel, any other contractors employed by the Employer, and/or personnel of any legally constituted public authorities and private utility companies are employed in carrying out, on or near the site, of any work not included in the Contract, collaborate in applying the health and safety requirements, without prejudice to the responsibility of the relevant entities for the health and safety of their own personnel; and
- (l) establish and implement a system for regular (not less than sixmonthly) review of health and safety performance and the working environment.

Subject to GCC Sub-Clause 16.2, the Contractor shall submit to the Project Manager for its approval a health and safety manual which has been specifically prepared for the Works, the Site and other places (if any) where the Contractor intends to execute the Works.

The health and safety manual shall be in addition to any other similar document required under applicable health and safety regulations and laws.

The health and safety manual shall set out all the health and safety requirements under the Contract,

- (a) which shall include at a minimum:
- (i) the procedures to establish and maintain a safe working environment without risk to health at all workplaces, machinery, equipment and processes under the control of the Contractor, including control measures for chemical, physical and biological substances and agents;
- (ii) details of the training to be provided, records to be kept;
- (iii) the procedures for prevention, preparedness and response activities to be implemented in the case of an emergency event (i.e. an unanticipated incident, arising from both natural and man-made hazards, typically in the

		form of fire, explosions, leaks or spills, which may occur for a variety of different reasons including failure to implement operating procedures that are designed to prevent their occurrence, extreme weather or lack of early warning);
		(iv) remedies for adverse impacts such as occupational injuries, deaths, disability and disease;
		(v) the measures to be taken to avoid or minimize the potential for community exposure to water-borne, water-based, water-related, and vector-borne diseases,
		(vi) the measures to be implemented to avoid or minimize the spread of communicable diseases (including transfer of Sexually Transmitted Diseases or Infections (STDs), such as HIV virus) and non-communicable diseases associated with the execution of the Works, taking into consideration differentiated exposure to and higher sensitivity of vulnerable groups. This includes taking measures to avoid or minimize the transmission of communicable diseases that may be associated with the influx of temporary or permanent Contract-related labor;
		(vii) the policies and procedures on the management and quality of accommodation and welfare facilities if such accommodation and welfare facilities are provided by the Contractor in accordance with GCC Sub-Clause 9.4.6; and
		(b) any other requirements stated in the Specification.
	18.3	Protection of the environment (a) The Contractor shall take all necessary measures to: protect the environment (both on and off the Site); and (b) limit damage and nuisance to people and property resulting from pollution, noise and other results of the Contractor's operations and/ or activities. The Contractor shall ensure that emissions, surface discharges, effluent and any other pollutants from the Contractor's activities shall exceed neither the values indicated in the Specification, nor those prescribed by applicable laws. In the event of damage to the environment, property and/or nuisance to people, on or off Site as a result of the Contractor's operations, the Contractor shall agree with the Project Manager the appropriate actions and time scale to remedy, as practicable, the damaged environment to its former condition. The Contractor shall
		implement such remedies at its cost to the satisfaction of the Project Manager.
19. Archaeological and Geological Findings	19.1	All fossils, coins, articles of value or antiquity, structures, groups of structures, and other remains or items of geological, archaeological, paleontological, historical, architectural or religious interest found on the Site shall be placed under the care and custody of the Employer. The Contractor shall:
		(a) take all reasonable precautions, including fencing-off the area or site of the finding, to avoid further disturbance and prevent Contractor's Personnel or other persons from removing or damaging any of these findings;
		(b) train relevant Contractor's Personnel on appropriate actions to be taken in the event of such findings; and
		(c) implement any other action consistent with the requirements

such finding, notify the Project Manager of such discoveries and carry out the Project Manager is instructions for dealing with them. 20. Possession of the Site 20.1 The Employer shall give possession of all parts of the Site to the Contractor. If possession of a part is not given by the date stated in the PCC, the Employer shall be deemed to have delayed the start of the relevant activities, and this shall be a Compensation Event. The Contractor shall allow the Project Manager and any person authorized by the Project Manager (including the Bank staff or consultants acting on the Bank's behalf, stakeholders and third parties, such as independent experts, local communities, or non-governmental organizations), including to carry out environmental and social audit, as appropriate, access to the Site and to any place where work in connections, including to carry out environmental and social audit, as appropriate, access to the Site and to any place where work in connection with the Contract is being carried out or is intended to be carried out. 22.1 The Contractor shall carry out all instructions of the Project Manager which comply with the applicable laws where the Site is focated. 22.2 The Contractor shall keep, and shall make all reasonable efforts to cause its Subcontractors and subconsultants to keep, accurate and systematic accounts and records in respect of the Works in such form and details as will clearly identify relevant time changes and costs. 22.3 Inspections & Audit by the Bank Pursuant to paragraph 2.2 e. of Appendix A to the GCC F-read and Corruption, the Contractor shall permit and shall cause its agents (where declared or not, subcontractors, subconsultants, service providers, suppliers, and personnel, to permit, the Bank and/or persons appointed by the Bank to inspect the site and/or the accounts, records and other documents audited by auditors appointed by the Bank. The Contractor's and its Subcontractors' and subconsultants' attention is drawn to GCC Sub-Clause 25.1 (Trad and Corruption			
The Contractor shall, as soon as practicable after discovery of any such finding, notify the Project Manager of such discoveries and carry out the Project Manager's instructions for dealing with them. The Employer shall give possession of all parts of the Site to the Contractor. If possession of a part is not given by the date stated in the PCC, the Employer shall be deemed to have delayed the start of the relevant activities, and this shall be a Compensation Event. 21. Access to the Site 21.1 The Contractor shall allow the Project Manager and any person authorized by the Project Manager (and any person authorized by the Project Manager (and any person authorized by the Project Manager (and any person authorized by the Project Manager when the Site and to any place where work in connection with the Contract is being carried out or is intended to be carried out. 22. Instructions, Inspections and Audits 22.1 The Contractor shall carry out all instructions of the Project Manager which comply with the applicable laws where the Site is located. 22.2 The Contractor shall carry out all instructions of the Project Manager which comply with the applicable laws where the Site is located. 22.3 The Contractor shall carry out all instructions of the Project Manager which comply with the applicable laws where the Site is located. 22.3 The Contractor shall carry out all instructions of the Project Manager which comply with the applicable laws where the Site is located. 22.3 Inspections & Audit by the Bank Pursuant to paragraph 2.2 c. of Appendix A to the GCC. Fraud and Corruption, the Contractor shall personal to permit, the Bank and/or persons appointed by the Bank to inspect the site and/or the accounts, records and other documents relating to the procurement prosess, selection and/or contract execution, and to have such accounts, records and other documents relating to the procurement prosess, selection and/or contract execution, and to have such accounts, records and other documents relating to the procureme			of the Specification and relevant laws.
20. Possession of the Site 20.1 The Employer shall give possession of all parts of the Site to the Contractor. If possession of a part is not given by the date started in the PCC, the Employer shall be deemed to have delayed the start of the relevant activities, and this shall be a Compensation Event. The Contractor shall allow the Project Manager and any person authorized by the Project Manager what and my person authorized by the Project Manager what and my person authorized by the Project Manager shall give a communities, or non-governmental organizations), including to carry out environmental and social audit, as appropriate, access to the Site and to any place where work in connection with the Contract is being carried out or is intended to be carried out. 22. Instructions, Inspections and Audits 22.1 The Contractor shall carry out all instructions of the Project Manager which comply with the applicable laws where the Site is located. 22.2 The Contractor shall keep, and shall make all reasonable efforts to cause its Subcontractors and subconsultants to keep, accurate and systematic accounts and records in respect of the Works in such form and details as will clearly identify relevant time changes and costs. 22.3 Inspections & Audit by the Bank Pursuant to paragraph 2.2 c. of Appendix A to the GCC. Fraud and Corruption, the Contractor shall permit and shall cause its agents (where declared or not), subcontractors, subconsultants, service providers, suppliers, and personnel, to permit, the Bank and/or persons appointed by the Bank to inspect the site and/or the accounts, records and other documents audited by auditors appointed by the Bank for persons appointed by the Bank to inspect and corruption which provides, inter alia, that acts intended to materially impede the exercise of the Bank's inspection and and Corruption) which provides, inter alia, that acts intended to materially impede the exercise of the Bank's inspection and and Corruption) which provides, inter alia, that acts intended to mat			The Contractor shall, as soon as practicable after discovery of any
20.1 The Employer shall give possession of all parts of the Site to the PCC. the Employer shall be deemed to have delayed the start of the PCC, the Employer shall be deemed to have delayed the start of the relevant activities, and this shall be a Compensation Event. The Contractor shall allow the Project Manager and any person authorized by the Project Manager and any person authorized by the Project Manager (including the Bank staff or consultants acting on the Bank's behalf, stakeholders and third parties, such as independent experts, local communities, or non-agovernmental organizations), including to carry out environmental and social audit, as appropriate, access to the Site and to any place where work in connection with the Contract is being carried out or is intended to be carried out. 22.1 The Contractor shall carry out all instructions of the Project Manager which comply with the applicable laws where the Site is located. 22.2 The Contractor shall keep, and shall make all reasonable efforts to cause its Subcontractors and subconsultants to keep, accurate and systematic accounts and records in respect of the Works in such form and details as will clearly identify relevant time changes and costs. 22.3 Inspections & Audit by the Bank Pursuant to paragraph 2.2 e. of Appendix A to the GCC. Fraud and Corruption, the Contractor shall permit and shall cause its agents (where declared or not), subcontractors, subconsultants, service providers, suppliers, and personnel, to permit, the Bank and/or persons appointed by the Bank to inspect the site and/or the accounts, records and other documents audited by auditors appointed by the Bank to inspect the site and/or the accounts, records and other documents audited by auditors appointed by the Bank. The Contractor's and its Subcontractors' and subconsultants' attention is drawn to GCC Sub-Clause 25.1 (Trada and Corruption) which provides, inter alia, that acts intended to materially impede the exercise of the Bank's inspection and audit rights constitute a pro			such finding, notify the Project Manager of such discoveries and
Contractor. If possession of a part is not given by the date stated in the PCC, the Employer shall be deemed to have delayed the start of the relevant activities, and this shall be a Compensation Event. The Contractor shall allow the Project Manager (including the Bank staff or consultants acting on the Bank's behalf, stakeholders and third parties, such as independent experts, local communities, or non-governmental organizations), including to carry out environmental and social audit, as appropriate, access to the Site and on any place where work in connection with the Contract is being carried out or is intended to be carried out. 22. Instructions, Inspections and Audits 22.1			
the PCC, the Employer shall be deemed to have delayed the start of the relevant activities, and this shall be a Compensation Event. 21. Access to the Site 21.1 The Contractor shall allow the Project Manager and any person authorized by the Project Manager (including the Bank stuff or consultants acting on the Bank's behalf, stakeholders and third parties, such as independent experts, local communities, or nongovernmental organizations), including to earry out enroumental and social audit, as appropriate, access to the Site and to any place where work in connection with the Contract is being carried out or is intended to be carried out. 22. Instructions, Inspections and Audits 22.2 The Contractor shall carry out all instructions of the Project Manager which comply with the applicable laws where the Site is located. 22.2 The Contractor shall keep, and shall make all reasonable efforts to cate a start of the contractor of the Works in such form and details as will clearly identify relevant time changes and costs. 22.3 Inspections & Audit by the Bank Pursuant to paragraph 2.2 e. of Appendix A to the GCC- Fraud and Corruption, the Contractor shall permit and shall cause its agents (where declared or not), subcontractors, subconsultants, service providers, suppliers, and personnel, to permit, the Bank and/or persons appointed by the Bank to inspect the site and/or the accounts, records and other documents relating to the procurement process, election and/or contract execution, and to have such accounts, records and other documents audited by auditors appointed by the Bank The Contractor's and its Subcontractors' and subconsultants attention is drawn to GCC Sub-Clause 25.1 (Fraud and Corruption) which provides, inter alia, that acts intended to materially impede the exercise of the Bank's inspection and addit rights constitute a prohibited practice subject to contract termination (as well as to a determination of ineligibility pursuant to the Bank's prevailing sunctions procedures). 23. Appointment of the Adju	20. Possession of the Site	20.1	The Employer shall give possession of all parts of the Site to the
21.1 The Contractor shall allow the Project Manager and any person authorized by the Project Manager and shall state to a manager and shall state to the Stier and to any place where work in connection with the Contract is being carried out or is intended to be carried out. 22.1 Instructions, Inspections and Audits 22.2 The Contractor shall carry out all instructions of the Project Manager which comply with the applicable laws where the Site is located. 22.3 The Contractor shall keep, and shall make all reasonable efforts to cause its Subcontractors and subconsultants to keep, accurate and systematic accounts and records in respect of the Works in such form and details as will clearly identify relevant time changes and costs. 22.3 Inspections & Audit by the Bank Pursuant to paragraph 2.2 c. of Appendix A to the GCC Fraud and Corruption, the Contractor shall permit and shall cuses its agents (where declared or not), subcontractors, subconsultants, service providers, suppliers, and personnel, to permit and shall cuses its agents (where declared or not, subcontractors and subconsultants are and personnel, to permit and shall cuses its agents (where declared or not, subcontractors and subconsultants are and personnel, to permit and shall cuses its agents and other documents relating to the procurement process, selection and/or contract secuents, records and other documents audited by auditors appointed by the Bank in the providers, and its become and audit rights constitute a prohibited practice subject to contract termination (as well as to a determination of ineligibility pursuant to the Bank's prevailing sanctions procedures). 23.4 Procedure for Disputes 24. Procedure fo			
21.1 The Contractor shall allow the Project Manager and any person authorized by the Project Manager (including the Bank staff or consultants acting on the Bank's behalf, stakeholders and third parties, such as independent experts, local communities, or non-governmental organizations), including to earny out environmental and social audit, as appropriate, access to the Site and to any place where work in connection with the Contract is being carried out or is intended to be carried out. 22.1			
authorized by the Project Manager (including the Bank start) are consultants acting on the Bank's behalf, stakeholders and third parties, such as independent experts, local communities, or nongovernmental organizations), including to carry out environmental and social audit, as appropriate, accesses to the Site and to any place where work in connection with the Contract is being carried out or is intended to be carried out. 22.1 Instructions, Inspections and Audits 22.2 The Contractor shall carry out all instructions of the Project Manager which comply with the applicable laws where the Site is located. 22.2 The Contractor shall keep, and shall make all reasonable efforts to cause its Subcontractors and subconsultants to keep, accurate and systematic accounts and records in respect of the Works in such form and details as will clearly identify relevant time changes and costs. 22.3 Inspections & Audit by the Bank Pursuant to paragraph 2.2 e. of Appendix A to the GCC- Fraud and Corruption, the Contractor shall permit and shall cause its agents (where deared or not), subcontractors, subconsultants, service providers, suppliers, and personnel, to permit, the Bank and/or persons appliers, and personnel, to permit, the Bank and/or persons appliers, and other documents relating to the procurement process, selection and/or edocuments relating to the procurement process, selection and/or ocontract execution, and to have such accounts, records and other documents audited by auditors appointed by the Bank. The Contractor's and its Subcontractors's and subconsultants' attention is drawn to GCC Sub-Clause 25.1 (Fraud and Corruption) which provides, inter alia, that acts intended to materially impede the exercise of the Bank's inspection and audit rights constitute a prohibited practice subject to contract remination as well as to a determination of ineligibility pursuant to the Bank's prevailing sanctions procedures). 23. Appointment of the Adjudicator which are appointed pointly by the Employer and the Contractor, at			
consultants acting on the Bank's behalf, stakeholders and this parties, such as independent experts, local communities, or non-governmental organizations), including to carry out environmental and social audit, as appropriate, access to the Site and to any plotted where work in connection with the Contract is being carried out or is intended to be carried out. 22.1 The Contractor shall carry out all instructions of the Project Manager which comply with the applicable laws where the Site is located. 22.2 The Contractor shall keep, and shall make all reasonable efforts to cause its Subcontractors and subconsultants to keep, accurate and systematic accounts and records in respect of the Works in such form and details as will clearly identify relevant time changes and costs. 22.3 Inspections & Audit by the Bank Pursuant to paragraph 2.2 or Appendix A to the GCC - Fraud and Corruption, the Contractor shall permit and shall cause its agents (where declared or not), subcontractors, subconsultants, service providers, suppliers, and personnel, to permit, the Bank and/or persons appointed by the Bank to inspect the site and/or the accounts, records and other documents relating to the procurement process, selection and/or contract execution, and to have such accounts, records and other documents audited by auditors appointed by the Bank. The Contractor's and its Subcontractors' and subconsultants' attention is drawn to GCC Sub-Clause 25.1 (Fraud and Corruption) which provides, inter alia, that acts intended to materially impede the exercise of the Bank's inspection and audit rights constitute a prohibited practice subject to contract termination (as well as to a determination of ineligibility pursuant to the Bank's prevailing actions procedures). 23. Appointment of the Adjudicator 23.1 The Adjudicator shall be appointed by the Employer and the Contractor, are the time of the Employer' is suchance of the Letter of Acceptance, If, in the Letter of Acceptance, the Employer and the Contractor agree that the Adjudicator,	21. Access to the Site	21.1	
parties, such as independent experts. Iocal communities, or nor governmental organizations), including to carry out environmental and social audit, as appropriate, access to the Site and to any place where work in connection with the Contract is being carried out or is intended to be carried out. 22.1 The Contractor shall carry out all instructions of the Project Manager which comply with the applicable laws where the Site is located. 22.2 The Contractor shall keep, and shall make all reasonable efforts to cause its Subcontractors and subconsultants to keep, accurate and systematic accounts and records in respect of the Works in such form and details as will clearly identify relevant tine changes and costs. 22.3 Inspections & Audit by the Bank Pursuant to paragraph 2.2 e. of Appendix A to the GCC- Fraud and Corruption, the Contractor shall permit and shall cause its agents (where declared or not) subcontractors, subconsultants, service providers, suppliers, and personnel, to permit, the Bank and/or persons appointed by the Bank to inspect the site and/or the accounts, records and other documents relating to the procurement process, selection and/or contract execution, and to have such accounts, records and other documents audited by auditors appointed by the Bank. The Contractor's and its Subcontractors' and subconsultants' attention is drawn to GCC Sub-Clause 25.1 (Fraud and Corruption) which provides, inter alia, that acts intended to materially impede the exercise of the Bank's inspection and audit rights constitute a prohibited practice subject to contract termination (as well as to a determination of ineligibility pursuant to the Bank's prevailing sanctions procedures). 23.1 The Adjudicator shall be appointed jointly by the Employer and the Contractor, are thinged the Employer does not agree on the appointment of the Adjudicator is not functioning accordance with the provisions of the Contract, and Adjudicator shall be jointly appointed by the Employer and the Contractor, within 30 days, the Adjudicato			
governmental organizations), including to carry out environmental and social audit, as appropriate, access to the Site and to any place where work in connection with the Contract is being carried out or is intended to be carried out. 22.1			
22.1 Instructions, Inspections and Audits			
where work in connection with the Contract is being carried out or is intended to be carried out. 22. Instructions, Inspections and Audits 22.1 The Contractor shall carry out all instructions of the Project Manager which comply with the applicable laws where the Site is located. 22.2 The Contractor shall keep, and shall make all reasonable efforts to cause its Subcontractors and subconsultants to keep, accurate and systematic accounts and records in respect of the Works in such form and details as will clearly identify relevant time changes and costs. 22.3 Inspections & Audit by the Bank Pursuant to paragraph 2.2 e. of Appendix A to the GCC- Fraud and Corruption, the Contractor shall permit and shall cause its agents (where declared or not), subcontractors, subconsultants, service providers, suppliers, and personnel, to permit, the Bank and/or persons and other documents relating to the procurement process, selection and/or contract execution, and to have such accounts, records and other documents audited by auditors appointed by the Bank. The Contractor's and its Subcontractors' and subconsultants' attention is drawn to GCC Sub-Clause 25.1 (Fraud and Corruption) which provides, inter alia, that acts intended to materially impede the exercise of the Bank's inspection and audit rights constitute a prohibited practice subject to contract termination (as well as to a determination of ineligibility pursuant to the Bank's prevailing sanctions procedures). 23.1 The Adjudicator hall be appointed jointly by the Employer and the Contractor, at the time of the Employer's issuance of the Letter of Acceptance. If, in the Letter of Acceptance, the Employer will request the Appointing Authority designated in the PCC, to appoint the Adjudicator within 14 days of receipt of such request. 23.2 Should the Adjudicator within 14 days of receipt of such request. 24.1 Procedure for Disputes 24.1 Procedure for Disputes 24.2 If the Contractor believes that a decision taken by the Project Manager by the Contract or that the de			
22.1 Instructions, Inspections and Audits			
22.1 Instructions, Inspections and Audits			
Manager which comply with the applicable laws where the Site is located.	22 Instructions Inspections	22.1	
10cated. 22.2 The Contractor shall keep, and shall make all reasonable efforts to cause its Subcontractors and subconsultants to keep, accurate and systematic accounts and records in respect of the Works in such form and details as will clearly identify relevant time changes and costs.	· · · · · · · · · · · · · · · · · · ·	22.1	
22.2 The Contractor shall keep, and shall make all reasonable efforts to cause its Subcontractors and subconsultants to keep, accurate and systematic accounts and records in respect of the Works in such form and details as will clearly identify relevant time changes and costs. 22.3 Inspections & Audit by the Bank Pursuant to paragraph 2.2 e. of Appendix A to the GCC- Fraud and Corruption, the Contractor shall permit and shall cause its agents (where declared or not), subcontractors, subconsultants, service providers, suppliers, and personnel, to permit, the Bank and/or persons appointed by the Bank to inspect the site and/or the accounts, records and other documents audited by auditors appointed by the Bank. The Contractor's and its Subcontractors' and subconsultants' attention is drawn to GCC Sub-Clause 25.1 (Fraud and Corruption) which provides, inter alia, that acts intended to materially impede the exercise of the Bank's inspection and audit rights constitute a prohibited practice subject to contract termitor (as well as to a determination of ineligibility pursuant to the Bank's prevailing sanctions procedures). 23. Appointment of the Adjudicator 23.1 The Adjudicator shall be appointed jointly by the Employer and the Contractor, at the time of the Employer's issuance of the Letter of Acceptance, the Employer will request the Appointing Authority designated in the PCC, to appoint the Adjudicator within 14 days of receipt of such request. 23.2 Should the Adjudicator resign or die, or should the Employer and the Contractor agree that the Adjudicator is not functioning in accordance with the provisions of the Contract, a new Adjudicator shall be jointly appointed by the Employer and the Contractor. In case of disagreement between the Employer and the Contractor, within 30 days, the Adjudicator shall be designated by the Appointing Authority designated in the PCC at the request of either party, within 14 days of receipt of such request. Manager was either outside the authority given to the Project Manager w	and Addits		
cause its Subcontractors and subconsultants to keep, accurate and systematic accounts and records in respect of the Works in such form and details as will clearly identify relevant time changes and costs. 22.3 Inspections & Audit by the Bank Pursuant to paragraph 2.2 e. of Appendix A to the GCC- Fraud and Corruption, the Contractor shall permit and shall cause its agents (where declared or not), subcontractors, subconsultants, service providers, suppliers, and personnel, to permit, the Bank and/or persons appointed by the Bank to inspect the site and/or the accounts, records and other documents relating to the procurement process, selection and/or contract execution, and to have such accounts, records and other documents audited by auditors appointed by the Bank. The Contractor's and its Subcontractors' and subconsultants' attention is drawn to GCC Sub-Clause 25.1 (Fraud and Corruption) which provides, inter alia, that acts intended to meterially impede the exercise of the Bank's inspection and audit rights constitute a prohibited practice subject to contract termination (as well as to a determination of ineligibility pursuant to the Bank's prevailing sanctions procedures). 23.1 The Adjudicator shall be appointed jointly by the Employer and the Contractor, at the time of the Employer's issuance of the Letter of Acceptance. If, in the Letter of Acceptance, the Employer will request the Appointing Authority designated in the PCC, to appoint the Adjudicator within 14 days of receipt of shoult request. 23.2 Should the Adjudicator resign or die, or should the Employer and the Contractor, are that the Adjudicator, in the Employer and the Contractor agree that the Adjudicator is not functioning in accordance with the provisions of the Contractor, a new Adjudicator shall be jointly appointed by the Employer and the Contractor, within 30 days, the Adjudicator shall be designated by the Appointing Authority designated in the PCC at the request of either party, within 14 days of receipt of such request. 1 If the Contr		22.2	
systematic accounts and records in respect of the Works in such form and details as will clearly identify relevant time changes and costs. 22.3 Inspections & Audit by the Bank Pursuant to paragraph 2.2 e. of Appendix A to the GCC- Fraud and Corruption, the Contractor shall permit and shall cause its agents (where declared or not), subcontractors, subconsultants, service providers, suppliers, and personnel, to permit, the Bank and/or persons appointed by the Bank to inspect the site and/or the accounts, records and other documents relating to the procurement process, selection and/or contract execution, and to have such accounts, records and other documents audited by auditors appointed by the Bank. The Contractor's and its Subcontractors' and subconsultants' attention is drawn to GCC Sub-Clause 25.1 (Fraud and Corruption) which provides, inter alia, that acts intended to materially impede the exercise of the Bank's inspection and audit rights constitute a prohibited practice subject to contract termination (as well as to a determination of ineligibility pursuant to the Bank's prevailing sanctions procedures). 23. Appointment of the Adjudicator The Adjudicator shall be appointed jointly by the Employer and the Contractor, at the time of the Employer's issuance of the Letter of Acceptance, the Employer does not agree on the appointment of the Adjudicator, the Employer will request the Appointing Authority designated in the PCC, to appoint the Adjudicator within 14 days of the Contractor agree that the Adjudicator is not functioning in accordance with the provisions of the Cortext, and the Contractor, within 30 days, the Adjudicator within 14 days of receipt of such request. 24.1 Procedure for Disputes 24.2 Procedure for Disputes 15 If the Contractor believes that a decision taken by the Project Manager was either outside the authority given to the Project Manager was either outside the authority given to the Project Manager was either outside the authority given to the Project Manager by the Contract or tha			
form and details as will clearly identify relevant time changes and costs. 22.3 Inspections & Audit by the Bank Pursuant to paragraph 2.2 e. of Appendix A to the GCC- Fraud and Corruption, the Contractor shall permit and shall cause its agents (where declared or not) subconstructors, subconsultants, service providers, suppliers, and personnel, to permit, the Bank and/or persons appointed by the Bank to inspect the site and/or the accounts, records and other documents relating to the procurement process, selection and/or contract execution, and to have such accounts, records and other documents audited by auditors appointed by the Bank. The Contractor's and its Subconstructors' and subconsultants' attention is drawn to GCC Sub-Clause 25.1 (Fraud and Corruption) which provides, inter alia, that acts intended to materially impede the exercise of the Bank's inspection and audit rights constitute a prohibited practice subject to contract termination (as well as to a determination of ineligibility pursuant to the Bank's prevailing sanctions procedures). 23. Appointment of the Adjudicator Adjudicator shall be appointed jointly by the Employer and the Contractor, at the time of the Employer's issuance of the Letter of Acceptance. If, in the Letter of Acceptance, the Employer does not agree on the appointment of the Adjudicator, the Employer will request the Appointing Authority designated in the PCC, to appoint the Adjudicator within 14 days of receipt of such request. 23.2 Should the Adjudicator resign or die, or should the Employer and the Contractor. In case of disagreement between the Employer and the Contractor, within 30 days, the Adjudicator shall be designated by the Appointing Authority designated in the PCC at the request of either party, within 14 days of receipt of such request. If the Contractor believes that a decision taken by the Project Manager was either outside the authority given to the Project Manager was either outside the authority given to the Project Manager by the Contract or that the de			<u> </u>
22.3 Inspections & Audit by the Bank Pursuant to paragraph 2.2 e. of Appendix A to the GCC- Fraud and Corruption, the Contractor shall permit and shall cause its agents (where declared or not), subcontractors, subconsultants, service providers, suppliers, and personnel, to permit, the Bank and/or persons appointed by the Bank to inspect the site and/or the accounts, records and other documents relating to the procurement process, selection and/or contract execution, and to have such accounts, records and other documents audited by auditors appointed by the Bank. The Contractor's and its Subcontractors' and subconsultants' attention is drawn to GCC Sub-Clause 25.1 (Fraud and Corruption) which provides, inter alia, that acts intended to materially impede the exercise of the Bank's inspection and audit rights constitute a prohibited practice subject to contract termination (as well as to a determination of ineligibility pursuant to the Bank's prevailing sanctions procedures). 23.1 The Adjudicator shall be appointed jointly by the Employer and the Contractor, at the time of the Employer's issuance of the Letter of Acceptance. If, in the Letter of Acceptance, the Employer does not agree on the appointment of the Adjudicator, the Employer will request the Appointing Authority designated in the PCC, appoint the Adjudicator within 14 days of receipt of such request. 23.2 Should the Adjudicator resign or die, or should the Employer and the Contractor agree that the Adjudicator is not functioning in accordance with the provisions of the Contract, a new Adjudicator shall be jointly appointed by the Employer and the Contractor, within 30 days, the Adjudicator is not functioning the provisions of the Contractor. In case of disagreement between the Employer and the Contractor, within 30 days, the Adjudicator shall be designated by the Appointing Authority designated in the PCC at the request of either party, within 14 days of receipt of such request. 24.1 If the Contractor believes that a decision taken by the P			
22.3 Inspections & Audit by the Bank Pursuant to paragraph 2.2 e. of Appendix A to the GCC- Fraud and Corruption, the Contractor shall permit and shall cause its agents (where declared or not), subcontractors, subconsultants, service providers, suppliers, and personnel, to permit, the Bank and/or persons appointed by the Bank to inspect the site and/or the accounts, records and other documents relating to the procurement process, selection and/or contract execution, and to have such accounts, records and other documents audited by auditors appointed by the Bank. The Contractor's and its Subcontractors' and subconsultants' attention is drawn to GCC Sub-Clause 25.1 (Fraud and Corruption) which provides, inter alia, that acts intended to materially impede the exercise of the Bank's inspection and audit rights constitute a prohibited practice subject to contract termination (as well as to a determination of ineligibility pursuant to the Bank's prevailing sanctions procedures). 23.1 The Adjudicator shall be appointed jointly by the Employer and the Contractor, at the time of the Employer's issuance of the Letter of Acceptance, the Employer does not agree on the appointment of the Adjudicator, the Employer will request the Appointing Authority designated in the PCC, to appoint the Adjudicator within 14 days of receipt of such request. 23.2 Should the Adjudicator within 14 days of receipt of such request. 24.1 Procedure for Disputes 24.1 If the Contractor agree that the Adjudicator is not functioning in accordance with the provisions of the Contractor. In case of disagreement between the Employer and the Contractor, within 30 days, the Adjudicator shall be designated by the Appointing Authority designated in the PCC at the request of either party, within 14 days of receipt of such request. 24.1 Procedure for Disputes 24.2 Frocedure for Disputes 16 the Contractor believes that a decision taken by the Project Manager by the Contract or that the decision was wrongly taken, the decision shall be referred to the			1
Appendix A to the GCC- Fraud and Corruption, the Contractor shall permit and shall cause its agents (where declared or not), subcontractors, subconsultants, serve providers, suppliers, and personnel, to permit, the Bank and/or persons appointed by the Bank to inspect the site and/or the accounts, records and other documents relating to the procurement process, selection and/or contract execution, and to have such accounts, records and other documents audited by auditors appointed by the Bank. The Contractor's and its Subcontractors' and subconsultants' attention is drawn to GCC Sub-Clause 25.1 (Fraud and Corruption) which provides, inter alia, that acts intended to materially impede the exercise of the Bank's inspection and audit rights constitute a prohibited practice subject to contract termination (as well as to a determination of ineligibility pursuant to the Bank's prevailing sanctions procedures). 23. Appointment of the Adjudicator The Adjudicator shall be appointed jointly by the Employer and the Contractor, at the time of the Employer's issuance of the Letter of Acceptance, the Employer does not agree on the appointment of the Adjudicator, the Employer does not agree on the appointment of the Adjudicator, the Employer and the Contractor agree that the Adjudicator is not functioning in accordance with the provisions of the Contract, a new Adjudicator shall be jointly appointed by the Employer and the Contractor, within 30 days, the Adjudicator shall be designated by the Appointing Authority designated in the PCC at the request of either party, within 14 days of receipt of such request. 24. Procedure for Disputes 24.1 If the Contractor believes that a decision taken by the Project Manager was either outside the authority given to the Project Manager was either outside the authority given to the Project Manager was either outside the authority given to the Project Manager was either outside the authority given to the Project Manager by the Contract or that the designated in the PCC at the request of t		22.3	
shall permit and shall cause its agents (where declared or not), subcontractors, subconsultants, service providers, suppliers, and personnel, to permit, the Bank and/or persons appointed by the Bank to inspect the site and/or the accounts, records and other documents relating to the procurement process, selection and/or contract execution, and to have such accounts, records and other documents audited by auditors appointed by the Bank. The Contractor's and its Subconsultants' attention is drawn to GCC Sub-Clause 25.1 (Fraud and Corruption) which provides, inter alia, that acts intended to materially impede the exercise of the Bank's inspection and audit rights constitute a prohibited practice subject to contract termination (as well as to a determination of ineligibility pursuant to the Bank's prevailing sanctions procedures). 23. Appointment of the Adjudicator The Adjudicator shall be appointed jointly by the Employer and the Contractor, at the time of the Employer's issuance of the Letter of Acceptance, the Employer will request the Appointing Authority designated in the PCC, to appoint the Adjudicator within 14 days of receipt of such request. 23.2 Should the Adjudicator within 14 days of receipt of such request. 24.1 Procedure for Disputes 24.1 If the Contractor agree that the Adjudicator is not functioning in accordance with the provisions of the Contractor, within 30 days, the Adjudicator shall be designated by the Appointing Authority designated in the PCC at the request of either party, within 14 days of receipt of such request. 24.1 If the Contractor believes that a decision taken by the Project Manager was either outside the authority given to the Project Manager by the Contract or that the decision was wrongly taken, the decision shall be referred to the Adjudicator within 14 days of receipt of a notification of a dispute.			
subcontractors, subconsultants, service providers, suppliers, and personnel, to permit, the Bank and/or persons appointed by the Bank to inspect the site and/or the accounts, records and other documents relating to the procurement process, selection and/or contract execution, and to have such accounts, records and other documents audited by auditors appointed by the Bank. The Contractor's and its Subcontractors' and subconsultants' attention is drawn to GCC Sub-Clause 25.1 (Fraud and Corruption) which provides, inter alia, that acts intended to materially impede the exercise of the Bank's inspection and audit rights constitute a prohibited practice subject to contract termination (as well as to a determination of ineligibility pursuant to the Bank's prevailing sanctions procedures). 23.1 The Adjudicator shall be appointed jointly by the Employer and the Contractor, at the time of the Employer's issuance of the Letter of Acceptance, the Employer does not agree on the appointment of the Adjudicator, the Employer will request the Appointing Authority designated in the PCC, to appoint the Adjudicator within 14 days of receipt of such request. 23.2 Should the Adjudicator vishin 14 days of receipt of such request. Should the Adjudicator resign or die, or should the Employer and the Contractor agree that the Adjudicator is not functioning in accordance with the provisions of the Contract, a new Adjudicator shall be jointly appointed by the Employer and the Contractor. In case of disagreement between the Employer and the Contractor, within 30 days, the Adjudicator shall be designated by the Appointing Authority designated in the PCC at the request of either party, within 14 days of receipt of such request. 24. Procedure for Disputes 24.1 If the Contractor believes that a decision taken by the Project Manager by the Contract or that the decision was wrongly taken, the decision shall be referred to the Adjudicator within 14 days of the notification of the Project Manager's decision. The Adjudicator shall give a dec			1 11
Bank to inspect the site and/or the accounts, records and other documents relating to the procurement process, selection and/or contract execution, and to have such accounts, records and other documents audited by auditors appointed by the Bank. The Contractor's and its Subcontractors' and subconsultants' attention is drawn to GCC Sub-Clause 25.1 (Fraud and Corruption) which provides, inter alia, that acts intended to materially impede the exercise of the Bank's inspection and audit rights constitute a prohibited practice subject to contract termination (as well as to a determination of ineligibility pursuant to the Bank's prevailing sanctions procedures). 23. Appointment of the Adjudicator The Adjudicator shall be appointed jointly by the Employer and the Contractor, at the time of the Employer's issuance of the Letter of Acceptance, the Employer does not agree on the appointment of the Adjudicator, the Employer will request the Appointing Authority designated in the PCC, to appoint the Adjudicator within 14 days of receipt of such request. 23.2 Should the Adjudicator resign or die, or should the Employer and the Contractor agree that the Adjudicator is not functioning in accordance with the provisions of the Contract, a new Adjudicator shall be jointly appointed by the Employer and the Contractor, within 30 days, the Adjudicator shall be designated by the Appointing Authority designated in the PCC at the request of either party, within 14 days of receipt of such request. 24. Procedure for Disputes 25. If the Contractor believes that a decision taken by the Project Manager was either outside the authority given to the Project Manager was either outside the authority given to the Project Manager's decision. 26. The Adjudicator shall give a decision in writing within 28 days of receipt of a notification of a dispute.			subcontractors, subconsultants, service providers, suppliers, and
documents relating to the procurement process, selection and/or contract execution, and to have such accounts, records and other documents audited by auditors appointed by the Bank. The Contractor's and its Subcontractors' and subconsultants' attention is drawn to GCC Sub-Clause 25.1 (Fraud and Corruption) which provides, inter alia, that acts intended to materially impede the exercise of the Bank's inspection and audit rights constitute a prohibited practice subject to contract termination (as well as to a determination of ineligibility pursuant to the Bank's prevailing sanctions procedures). 23. Appointment of the Adjudicator The Adjudicator shall be appointed jointly by the Employer and the Contractor, at the time of the Employer's issuance of the Letter of Acceptance. If, in the Letter of Acceptance, the Employer will request the Appointing Authority designated in the PCC, to appoint the Adjudicator within 14 days of receipt of such request. Should the Adjudicator resign or die, or should the Employer and the Contractor agree that the Adjudicator is not functioning in accordance with the provisions of the Contract, a new Adjudicator shall be jointly appointed by the Employer and the Contractor. In case of disagreement between the Employer and the Contractor, within 30 days, the Adjudicator shall be designated by the Appointing Authority designated in the PCC at the request of either party, within 14 days of receipt of such request. 24. Procedure for Disputes 24.1 If the Contractor believes that a decision taken by the Project Manager was either outside the authority given to the Project Manager was either outside the authority given to the Project Manager by the Contract or that the decision was wrongly taken, the decision of the Nortext or that the decision was wrongly taken, the decision of the Nortext or that the decision was wrongly taken, the decision of the Nortext of the Adjudicator within 14 days of the notification of the Project Manager's decision. The Adjudicator shall give a decision in w			personnel, to permit, the Bank and/or persons appointed by the
contract execution, and to have such accounts, records and other documents audited by auditors appointed by the Bank. The Contractor's and its Subconstituted by the Bank. The Contractor's and its Subconstitutes attention is drawn to GCC Sub-Clause 25.1 (Fraud and Corruption) which provides, inter alia, that acts intended to materially impede the exercise of the Bank's inspection and audit rights constitute a prohibited practice subject to contract termination (as well as to a determination of ineligibility pursuant to the Bank's prevailing sanctions procedures). The Adjudicator shall be appointed jointly by the Employer and the Contractor, at the time of the Employer's issuance of the Letter of Acceptance, If, in the Letter of Acceptance, the Employer will request the Appointing Authority designated in the PCC, to appoint the Adjudicator within 14 days of receipt of such request. Should the Adjudicator resign or die, or should the Employer and the Contractor agree that the Adjudicator is not functioning in accordance with the provisions of the Contract, a new Adjudicator shall be jointly appointed by the Employer and the Contractor. In case of disagreement between the Employer and the Contractor, within 30 days, the Adjudicator shall be designated by the Appointing Authority designated in the PCC at the request of either party, within 14 days of receipt of such request. 24. Procedure for Disputes 24.1 If the Contractor believes that a decision taken by the Project Manager was either outside the authority given to the Project Manager was either outside the authority given to the Project Manager was either outside the authority given to the Project Manager was either outside the authority within 14 days of the notification of the Project Manager's decision. The Adjudicator shall give a decision in writing within 28 days of receipt of a notification of a dispute.			Bank to inspect the site and/or the accounts, records and other
documents audited by auditors appointed by the Bank. The Contractor's and its Subcontractors' and subconsultants' attention is drawn to GCC Sub-Clause 25.1 (Fraud and Corruption) which provides, inter alia, that acts intended to materially impede the exercise of the Bank's inspection and audit rights constitute a prohibited practice subject to contract termination (as well as to a determination of ineligibility pursuant to the Bank's prevailing sanctions procedures). 23. Appointment of the Adjudicator The Adjudicator shall be appointed jointly by the Employer and the Contractor, at the time of the Employer's issuance of the Letter of Acceptance. If, in the Letter of Acceptance, the Employer does not agree on the appointment of the Adjudicator, the Employer will request the Appointing Authority designated in the PCC, to appoint the Adjudicator within 14 days of receipt of such request. Should the Adjudicator resign or die, or should the Employer and the Contractor agree that the Adjudicator is not functioning in accordance with the provisions of the Contract, a new Adjudicator shall be jointly appointed by the Employer and the Contractor, within 30 days, the Adjudicator shall be designated by the Appointing Authority designated in the PCC at the request of either party, within 14 days of receipt of such request. 24.1 If the Contractor believes that a decision taken by the Project Manager was either outside the authority given to the Project Manager by the Contract or that the decision was wrongly taken, the decision shall be referred to the Adjudicator within 14 days of the notification of the Project Manager's decision. The Adjudicator shall give a decision in writing within 28 days of receipt of a notification of a dispute.			documents relating to the procurement process, selection and/or
Contractor's and its Subcontractors' and subconsultants' attention is drawn to GCC Sub-Clause 25.1 (Fraud and Corruption) which provides, inter alia, that act intended to materially impede the exercise of the Bank's inspection and audit rights constitute a prohibited practice subject to contract termination (as well as to a determination of ineligibility pursuant to the Bank's prevailing sanctions procedures). 23.1 The Adjudicator shall be appointed jointly by the Employer and the Contractor, at the time of the Employer's issuance of the Letter of Acceptance, the Employer does not agree on the appointment of the Adjudicator, the Employer will request the Appointing Authority designated in the PCC, to appoint the Adjudicator resign or die, or should the Employer and the Contractor agree that the Adjudicator is not functioning in accordance with the provisions of the Contract, a new Adjudicator shall be jointly appointed by the Employer and the Contractor. In case of disagreement between the Employer and the Contractor, within 30 days, the Adjudicator shall be designated by the Appointing Authority designated in the PCC at the request of either party, within 14 days of receipt of such request. 24. Procedure for Disputes 24.1 If the Contractor believes that a decision taken by the Project Manager was either outside the authority given to the Project Manager was either outside the authority given to the Project Manager was either outside the Adjudicator within 14 days of the notification of the Project Manager's decision. 24.2 The Adjudicator shall give a decision in writing within 28 days of receipt of a notification of a dispute.			
is drawn to GCC Sub-Clause 25.1 (Fraud and Corruption) which provides, inter alia, that acts intended to materially impede the exercise of the Bank's inspection and audit rights constitute a prohibited practice subject to contract termination (as well as to a determination of ineligibility pursuant to the Bank's prevailing sanctions procedures). 23. Appointment of the Adjudicator 23.1 The Adjudicator shall be appointed jointly by the Employer and the Contractor, at the time of the Employer's issuance of the Letter of Acceptance. If, in the Letter of Acceptance, the Employer does not agree on the appointment of the Adjudicator, the Employer will request the Appointing Authority designated in the PCC, to appoint the Adjudicator within 14 days of receipt of such request. 23.2 Should the Adjudicator within 14 days of the Contract, a new Adjudicator shall be jointly appointed by the Employer and the Contractor. In case of disagreement between the Employer and the Contractor, within 30 days, the Adjudicator shall be designated by the Appointing Authority designated in the PCC at the request of either party, within 14 days of receipt of such request. 24. Procedure for Disputes 24.1 If the Contract or that the decision taken by the Project Manager was either outside the authority given to the Project Manager was either outside the Adjudicator within 14 days of the notification of the Project Manager's decision. 24.2 The Adjudicator shall give a decision in writing within 28 days of receipt of a notification of a dispute.			1
provides, inter alia, that acts intended to materially impede the exercise of the Bank's inspection and audit rights constitute a prohibited practice subject to contract termination (as well as to a determination of ineligibility pursuant to the Bank's prevailing sanctions procedures). 23.1 The Adjudicator shall be appointed jointly by the Employer and the Contractor, at the time of the Employer's issuance of the Letter of Acceptance. If, in the Letter of Acceptance, the Employer does not agree on the appointment of the Adjudicator, the Employer will request the Appointing Authority designated in the PCC, to appoint the Adjudicator within 14 days of receipt of such request. 23.2 Should the Adjudicator resign or die, or should the Employer and the Contractor agree that the Adjudicator is not functioning in accordance with the provisions of the Contract, a new Adjudicator shall be jointly appointed by the Employer and the Contractor, within 30 days, the Adjudicator shall be designated by the Appointing Authority designated in the PCC at the request of either party, within 14 days of receipt of such request. 24.1 If the Contractor believes that a decision taken by the Project Manager was either outside the authority given to the Project Manager by the Contract or that the decision was wrongly taken, the decision shall be referred to the Adjudicator within 14 days of the notification of the Project Manager's decision. 24.2 The Adjudicator shall give a decision in writing within 28 days of receipt of a notification of a dispute.			
exercise of the Bank's inspection and audit rights constitute a prohibited practice subject to contract termination (as well as to a determination of ineligibility pursuant to the Bank's prevailing sanctions procedures). 23. Appointment of the Adjudicator The Adjudicator shall be appointed jointly by the Employer and the Contractor, at the time of the Employer's issuance of the Letter of Acceptance, the Employer does not agree on the appointment of the Adjudicator, the Employer will request the Appointing Authority designated in the PCC, to appoint the Adjudicator within 14 days of receipt of such request. Should the Adjudicator resign or die, or should the Employer and the Contractor agree that the Adjudicator is not functioning in accordance with the provisions of the Contract, a new Adjudicator shall be jointly appointed by the Employer and the Contractor, within 30 days, the Adjudicator shall be designated by the Appointing Authority designated in the PCC at the request of either party, within 14 days of receipt of such request. 24.1 If the Contractor believes that a decision taken by the Project Manager was either outside the authority given to the Project Manager was either outside the authority given to the Project Manager by the Contract or that the decision was wrongly taken, the decision shall be referred to the Adjudicator within 14 days of the notification of the Project Manager's decision. 24.2 The Adjudicator shall give a decision in writing within 28 days of receipt of a notification of a dispute.			-
prohibited practice subject to contract termination (as well as to a determination of ineligibility pursuant to the Bank's prevailing sanctions procedures). 23. Appointment of the Adjudicator shall be appointed jointly by the Employer and the Contractor, at the time of the Employer's issuance of the Letter of Acceptance. If, in the Letter of Acceptance, the Employer does not agree on the appointment of the Adjudicator, the Employer will request the Appointing Authority designated in the PCC, to appoint the Adjudicator within 14 days of receipt of such request. 23.2 Should the Adjudicator resign or die, or should the Employer and the Contractor agree that the Adjudicator is not functioning in accordance with the provisions of the Contract, a new Adjudicator shall be jointly appointed by the Employer and the Contractor. In case of disagreement between the Employer and the Contractor, within 30 days, the Adjudicator shall be designated by the Appointing Authority designated in the PCC at the request of either party, within 14 days of receipt of such request. 24.1 If the Contractor believes that a decision taken by the Project Manager was either outside the authority given to the Project Manager was either outside the authority given to the Project Manager by the Contract or that the decision was wrongly taken, the decision shall be referred to the Adjudicator within 14 days of the notification of the Project Manager's decision. 24.2 The Adjudicator shall give a decision in writing within 28 days of receipt of a notification of a dispute.			
determination of ineligibility pursuant to the Bank's prevailing sanctions procedures). 23. Appointment of the Adjudicator shall be appointed jointly by the Employer and the Contractor, at the time of the Employer's issuance of the Letter of Acceptance. If, in the Letter of Acceptance, the Employer will request the Appointment of the Adjudicator, the Employer will request the Appointing Authority designated in the PCC, to appoint the Adjudicator within 14 days of receipt of such request. 23.2 Should the Adjudicator resign or die, or should the Employer and the Contractor agree that the Adjudicator is not functioning in accordance with the provisions of the Contract, a new Adjudicator shall be jointly appointed by the Employer and the Contractor, within 30 days, the Adjudicator shall be designated by the Appointing Authority designated in the PCC at the request of either party, within 14 days of receipt of such request. 24. Procedure for Disputes 24.1 If the Contractor believes that a decision taken by the Project Manager was either outside the authority given to the Project Manager by the Contract or that the decision was wrongly taken, the decision shall be referred to the Adjudicator within 14 days of the notification of the Project Manager's decision. 24.2 The Adjudicator shall give a decision in writing within 28 days of receipt of a notification of a dispute.			<u>,</u>
23.1 The Adjudicator shall be appointed jointly by the Employer and the Contractor, at the time of the Employer's issuance of the Letter of Acceptance. If, in the Letter of Acceptance, the Employer does not agree on the appointment of the Adjudicator, the Employer will request the Appointing Authority designated in the PCC, to appoint the Adjudicator within 14 days of receipt of such request. 23.2 Should the Adjudicator resign or die, or should the Employer and the Contractor agree that the Adjudicator is not functioning in accordance with the provisions of the Contract, a new Adjudicator shall be jointly appointed by the Employer and the Contractor, within 30 days, the Adjudicator shall be designated by the Appointing Authority designated in the PCC at the request of either party, within 14 days of receipt of such request. 24.1 If the Contractor believes that a decision taken by the Project Manager was either outside the authority given to the Project Manager by the Contract or that the decision was wrongly taken, the decision shall be referred to the Adjudicator within 14 days of the notification of the Project Manager's decision. 24.2 The Adjudicator shall give a decision in writing within 28 days of receipt of a notification of a dispute.			
23.1 The Adjudicator shall be appointed jointly by the Employer and the Contractor, at the time of the Employer's issuance of the Letter of Acceptance, If, in the Letter of Acceptance, the Employer does not agree on the appointment of the Adjudicator, the Employer will request the Appointing Authority designated in the PCC, to appoint the Adjudicator within 14 days of receipt of such request. 23.2 Should the Adjudicator resign or die, or should the Employer and the Contractor agree that the Adjudicator is not functioning in accordance with the provisions of the Contract, a new Adjudicator shall be jointly appointed by the Employer and the Contractor, within 30 days, the Adjudicator shall be designated by the Appointing Authority designated in the PCC at the request of either party, within 14 days of receipt of such request. 24.1 If the Contractor believes that a decision taken by the Project Manager by the Contract or that the decision was wrongly taken, the decision shall be referred to the Adjudicator within 14 days of the notification of the Project Manager's decision. 24.2 The Adjudicator shall give a decision in writing within 28 days of receipt of a notification of a dispute.			
the Contractor, at the time of the Employer's issuance of the Letter of Acceptance, the Employer does not agree on the appointment of the Adjudicator, the Employer will request the Appointing Authority designated in the PCC, to appoint the Adjudicator within 14 days of receipt of such request. 23.2 Should the Adjudicator resign or die, or should the Employer and the Contractor agree that the Adjudicator is not functioning in accordance with the provisions of the Contract, a new Adjudicator shall be jointly appointed by the Employer and the Contractor. In case of disagreement between the Employer and the Contractor, within 30 days, the Adjudicator shall be designated by the Appointing Authority designated in the PCC at the request of either party, within 14 days of receipt of such request. 24. Procedure for Disputes 24.1 If the Contractor believes that a decision taken by the Project Manager was either outside the authority given to the Project Manager by the Contract or that the decision was wrongly taken, the decision shall be referred to the Adjudicator within 14 days of the notification of the Project Manager's decision. 24.2 The Adjudicator shall give a decision in writing within 28 days of receipt of a notification of a dispute.	22 Amointment of the	22.1	_
of Acceptance, If, in the Letter of Acceptance, the Employer does not agree on the appointment of the Adjudicator, the Employer will request the Appointing Authority designated in the PCC, to appoint the Adjudicator within 14 days of receipt of such request. 23.2 Should the Adjudicator resign or die, or should the Employer and the Contractor agree that the Adjudicator is not functioning in accordance with the provisions of the Contract, a new Adjudicator shall be jointly appointed by the Employer and the Contractor. In case of disagreement between the Employer and the Contractor, within 30 days, the Adjudicator shall be designated by the Appointing Authority designated in the PCC at the request of either party, within 14 days of receipt of such request. 24. Procedure for Disputes 24.1 If the Contractor believes that a decision taken by the Project Manager was either outside the authority given to the Project Manager by the Contract or that the decision was wrongly taken, the decision shall be referred to the Adjudicator within 14 days of the notification of the Project Manager's decision. 24.2 The Adjudicator shall give a decision in writing within 28 days of receipt of a notification of a dispute.		23.1	
not agree on the appointment of the Adjudicator, the Employer will request the Appointing Authority designated in the PCC, to appoint the Adjudicator within 14 days of receipt of such request. 23.2 Should the Adjudicator resign or die, or should the Employer and the Contractor agree that the Adjudicator is not functioning in accordance with the provisions of the Contract, a new Adjudicator shall be jointly appointed by the Employer and the Contractor. In case of disagreement between the Employer and the Contractor, within 30 days, the Adjudicator shall be designated by the Appointing Authority designated in the PCC at the request of either party, within 14 days of receipt of such request. 24.1 If the Contractor believes that a decision taken by the Project Manager was either outside the authority given to the Project Manager by the Contract or that the decision was wrongly taken, the decision shall be referred to the Adjudicator within 14 days of the notification of the Project Manager's decision. 24.2 The Adjudicator shall give a decision in writing within 28 days of receipt of a notification of a dispute.	Aujudicator		
request the Appointing Authority designated in the PCC, to appoint the Adjudicator within 14 days of receipt of such request. 23.2 Should the Adjudicator resign or die, or should the Employer and the Contractor agree that the Adjudicator is not functioning in accordance with the provisions of the Contract, a new Adjudicator shall be jointly appointed by the Employer and the Contractor. In case of disagreement between the Employer and the Contractor, within 30 days, the Adjudicator shall be designated by the Appointing Authority designated in the PCC at the request of either party, within 14 days of receipt of such request. 24.1 If the Contractor believes that a decision taken by the Project Manager was either outside the authority given to the Project Manager by the Contract or that the decision was wrongly taken, the decision shall be referred to the Adjudicator within 14 days of the notification of the Project Manager's decision. 24.2 The Adjudicator shall give a decision in writing within 28 days of receipt of a notification of a dispute.			
23.2 Should the Adjudicator within 14 days of receipt of such request. Should the Adjudicator resign or die, or should the Employer and the Contractor agree that the Adjudicator is not functioning in accordance with the provisions of the Contract, a new Adjudicator shall be jointly appointed by the Employer and the Contractor. In case of disagreement between the Employer and the Contractor, within 30 days, the Adjudicator shall be designated by the Appointing Authority designated in the PCC at the request of either party, within 14 days of receipt of such request. 24.1 If the Contractor believes that a decision taken by the Project Manager was either outside the authority given to the Project Manager by the Contract or that the decision was wrongly taken, the decision shall be referred to the Adjudicator within 14 days of the notification of the Project Manager's decision. 24.2 The Adjudicator shall give a decision in writing within 28 days of receipt of a notification of a dispute.			
23.2 Should the Adjudicator resign or die, or should the Employer and the Contractor agree that the Adjudicator is not functioning in accordance with the provisions of the Contract, a new Adjudicator shall be jointly appointed by the Employer and the Contractor. In case of disagreement between the Employer and the Contractor, within 30 days, the Adjudicator shall be designated by the Appointing Authority designated in the PCC at the request of either party, within 14 days of receipt of such request. 24.1 If the Contractor believes that a decision taken by the Project Manager was either outside the authority given to the Project Manager by the Contract or that the decision was wrongly taken, the decision shall be referred to the Adjudicator within 14 days of the notification of the Project Manager's decision. 24.2 The Adjudicator shall give a decision in writing within 28 days of receipt of a notification of a dispute.			
the Contractor agree that the Adjudicator is not functioning in accordance with the provisions of the Contract, a new Adjudicator shall be jointly appointed by the Employer and the Contractor. In case of disagreement between the Employer and the Contractor, within 30 days, the Adjudicator shall be designated by the Appointing Authority designated in the PCC at the request of either party, within 14 days of receipt of such request. 24.1 If the Contractor believes that a decision taken by the Project Manager was either outside the authority given to the Project Manager by the Contract or that the decision was wrongly taken, the decision shall be referred to the Adjudicator within 14 days of the notification of the Project Manager's decision. 24.2 The Adjudicator shall give a decision in writing within 28 days of receipt of a notification of a dispute.		23.2	
accordance with the provisions of the Contract, a new Adjudicator shall be jointly appointed by the Employer and the Contractor. In case of disagreement between the Employer and the Contractor, within 30 days, the Adjudicator shall be designated by the Appointing Authority designated in the PCC at the request of either party, within 14 days of receipt of such request. 24.1 If the Contractor believes that a decision taken by the Project Manager was either outside the authority given to the Project Manager by the Contract or that the decision was wrongly taken, the decision shall be referred to the Adjudicator within 14 days of the notification of the Project Manager's decision. 24.2 The Adjudicator shall give a decision in writing within 28 days of receipt of a notification of a dispute.		-5.2	
shall be jointly appointed by the Employer and the Contractor. In case of disagreement between the Employer and the Contractor, within 30 days, the Adjudicator shall be designated by the Appointing Authority designated in the PCC at the request of either party, within 14 days of receipt of such request. 24. Procedure for Disputes 24.1 If the Contractor believes that a decision taken by the Project Manager was either outside the authority given to the Project Manager by the Contract or that the decision was wrongly taken, the decision shall be referred to the Adjudicator within 14 days of the notification of the Project Manager's decision. 24.2 The Adjudicator shall give a decision in writing within 28 days of receipt of a notification of a dispute.			
case of disagreement between the Employer and the Contractor, within 30 days, the Adjudicator shall be designated by the Appointing Authority designated in the PCC at the request of either party, within 14 days of receipt of such request. 24.1 If the Contractor believes that a decision taken by the Project Manager was either outside the authority given to the Project Manager by the Contract or that the decision was wrongly taken, the decision shall be referred to the Adjudicator within 14 days of the notification of the Project Manager's decision. 24.2 The Adjudicator shall give a decision in writing within 28 days of receipt of a notification of a dispute.			
within 30 days, the Adjudicator shall be designated by the Appointing Authority designated in the PCC at the request of either party, within 14 days of receipt of such request. 24.1 If the Contractor believes that a decision taken by the Project Manager was either outside the authority given to the Project Manager by the Contract or that the decision was wrongly taken, the decision shall be referred to the Adjudicator within 14 days of the notification of the Project Manager's decision. 24.2 The Adjudicator shall give a decision in writing within 28 days of receipt of a notification of a dispute.			case of disagreement between the Employer and the Contractor,
Appointing Authority designated in the PCC at the request of either party, within 14 days of receipt of such request. 24. Procedure for Disputes 24.1 If the Contractor believes that a decision taken by the Project Manager was either outside the authority given to the Project Manager by the Contract or that the decision was wrongly taken, the decision shall be referred to the Adjudicator within 14 days of the notification of the Project Manager's decision. 24.2 The Adjudicator shall give a decision in writing within 28 days of receipt of a notification of a dispute.			within 30 days, the Adjudicator shall be designated by the
24.1 If the Contractor believes that a decision taken by the Project Manager was either outside the authority given to the Project Manager by the Contract or that the decision was wrongly taken, the decision shall be referred to the Adjudicator within 14 days of the notification of the Project Manager's decision. 24.2 The Adjudicator shall give a decision in writing within 28 days of receipt of a notification of a dispute.			Appointing Authority designated in the PCC at the request of
Manager was either outside the authority given to the Project Manager by the Contract or that the decision was wrongly taken, the decision shall be referred to the Adjudicator within 14 days of the notification of the Project Manager's decision. 24.2 The Adjudicator shall give a decision in writing within 28 days of receipt of a notification of a dispute.		<u> </u>	
Manager by the Contract or that the decision was wrongly taken, the decision shall be referred to the Adjudicator within 14 days of the notification of the Project Manager's decision. 24.2 The Adjudicator shall give a decision in writing within 28 days of receipt of a notification of a dispute.	24. Procedure for Disputes	24.1	If the Contractor believes that a decision taken by the Project
the decision shall be referred to the Adjudicator within 14 days of the notification of the Project Manager's decision. 24.2 The Adjudicator shall give a decision in writing within 28 days of receipt of a notification of a dispute.			Manager was either outside the authority given to the Project
the notification of the Project Manager's decision. 24.2 The Adjudicator shall give a decision in writing within 28 days of receipt of a notification of a dispute.			Manager by the Contract or that the decision was wrongly taken,
24.2 The Adjudicator shall give a decision in writing within 28 days of receipt of a notification of a dispute.			the decision shall be referred to the Adjudicator within 14 days of
receipt of a notification of a dispute.			
		24.2	The Adjudicator shall give a decision in writing within 28 days of
24.3 The Adjudicator shall be paid by the hour at the rate specified in			
		24.3	The Adjudicator shall be paid by the hour at the rate specified in

the PCC, together with reimbursable expenses of the types specified in the PCC, and the cost shall be divided equally between the Employer and the Contractor, whatever decision is reached by the Adjudicator. Either party may refer a decision of the Adjudicator to an Arbitrator within 28 days of the Adjudicator's written decision. If neither party refers the dispute to arbitration within the above 28 days, the Adjudicator's decision shall be final and binding

24.4

The arbitration shall be conducted in accordance with the arbitration procedures published by the institution named and in the place specified in the PCC.

The rules of procedure for arbitration proceedings to be specified in PCC will be as follows:

For smaller contracts, the institution is usually from the Employer's Country. For larger contracts, and contracts that are likely to be awarded to international contractors, it is recommended that the arbitration procedure of an international institution.

For larger contracts with international contractors, it is recommended to selectone institution among those listed below;

"United Nations Commission on International Trade Law (UNCITRAL) Arbitration Rules:

Any dispute, controversy, or claim arising out of or relating to this Contract, or breach, termination, or invalidity thereof, shall be settled by arbitration inaccordance with the UNCITRAL Arbitration Rules as at present in force."

or

"Rules of Conciliation and Arbitration of the International Chamber of Commerce (ICC):

All disputes arising out of or in connection with the present Contract shall be finally settled under the Rules of Arbitration of the International Chamber of Commerce by one or more arbitrators appointed in accordance with said Rules."

or

"Rules of Arbitration Institute of the Stockholm Chamber of Commerce:

Any dispute, controversy, or claim arising out of or in connection with this Contract, or the breach, termination, or invalidity thereof, shall be finally settled by arbitration in accordance with the Arbitration Rules of the Arbitration Institute of the Stockholm Chamber of Commerce."

or

"Rules of the London court of International Arbitration:

Any dispute arising out of or in connection with this

		Ţ
		Contract, including any question regarding its existence, validity, or termination shall be referred to and finally resolved by arbitration under the LCIA Rules, which Rules are deemed to be incorporated by reference to this clause." The place of arbitration shall be specified in PCC.
25. Fraud and Corruption	25.1	The Bank requires compliance with the Bank's Anti-Corruption Guidelines and its prevailing sanctions policies and procedures as set forth in the WBG's Sanctions Framework, as set forth in Appendix A to the GCC.
	25.2	The Employer requires the Contractor to disclose any commissions or fees that may have been paid or are to be paid to agents or any other party with respect to the bidding process or execution of the Contract. The information disclosed must include at least the name and address of the agent or other party, the amount and currency, and the purpose of the commission, gratuity or fee.
26. Stakeholder Engagement	26.1	The Contractor shall provide relevant contract-related information, as the Employer and/or Project Manager may reasonably request to conduct Stakeholder engagements. "Stakeholder" refers to individuals or groups who: (i) are affected or likely to be affected by the Contract; and (ii) may have an interest in the Contract. The Contractor may also directly participate in Stakeholder engagements, as the Employer and/or Project Manager may reasonably request
27. Suppliers (other than Subcontractors)	27.1	Forced Labor: The Contractor shall take measures to require its suppliers (other than Subcontractors) not to employ or engage forced labor including trafficked persons as described in GCC Sub-Clause 9.4.14. If forced labor/trafficking cases are identified, the Contractor shall take measures to require the suppliers to take appropriate steps to remedy them. Where the supplier does not remedy the situation, the Contractor shall within a reasonable period substitute the supplier with a supplier that is able to manage such risks.
	27.2	Child Labor: The Contractor shall take measures to require its suppliers (other than Subcontractors) not to employ or engage child labor as described in GCC Sub-Clause 9.4.15. If child labor cases are identified, the Contractor shall take measures to require the suppliers to take appropriate steps to remedy them. Where the supplier does not remedy the situation, the Contractor shall within a reasonable period substitute the supplier with a supplier that is able to manage such risks.
	27.3	Serious Safety Issues: The Contractor, including its Subcontractors, shall comply with all applicable safety obligations, including as stated in GCC Sub-Clause 18.2. The Contractor shall also take measures to require its suppliers (other than Subcontractors) to adopt procedures and mitigation measures adequate to address safety issues related to their personnel. If serious safety issues are identified, the Contractor shall take measures to require the suppliers to take appropriate steps to remedy them. Where the supplier does not remedy the situation, the Contractor shall within a reasonable period substitute the supplier with a supplier that is able to manage such risks.
	27.4	Obtaining natural resource materials in relation to supplier: The Contractor shall obtain natural resource materials from suppliers that can demonstrate, through compliance with the applicable verification and/ or certification requirements, that obtaining such materials is not contributing to the risk of significant conversion or significant degradation of natural or critical habitats such as unsustainably harvested wood products, gravel or sand extraction from river beds or beaches. If a supplier cannot continue to demonstrate that obtaining such

	ı	
		materials is not contributing to the risk of significant conversion or significant degradation of natural or critical habitats, the Contractor shall within a reasonable period substitute the supplier with a supplier that is able to demonstrate that they are not significantly adversely impacting the habitats.
28. Code of Conduct	28.1	The Contractor shall have a Code of Conduct for the Contractor's Personnel. The Contractor shall take all necessary measures to ensure that each Contractor's Personnel is made aware of the Code of Conduct including specific behaviors that are prohibited, and understands the consequences of engaging in such prohibited behaviors. These measures include providing instructions and documentation that can be understood by the Contractor's Personnel and seeking to obtain that person's signature acknowledging receipt of such instructions and/or documentation, as appropriate. The Contractor shall also ensure that the Code of Conduct is visibly displayed in multiple locations on the Site and any other place where the Works will be carried out, as well as in areas outside the Site accessible to the local community and project affected people. The posted Code of Conduct shall be provided in languages comprehensible to Contractor's Personnel, Employer's Personnel and the local community. The Contractor's Management Strategy and Implementation Plans shall include appropriate processes for the Contractor to verify compliance with these obligations.
29. Security of the Site	29.1	The Contractor shall be responsible for the security of the Site, and: (a) for keeping unauthorized persons off the Site; (b) authorized persons shall be limited to the Contractor's Personnel, the Employer's Personnel, and to any other
		personnel identified as authorized personnel (including the Employer's other contractors on the Site), by a notice from the Employer or the Project Manager to the Contractor. Subject to GCC Sub-Clause 16.2, the Contractor shall submit for the Project Manager's No-objection a security management plan that sets out the security arrangements for the Site. The Contractor shall (i) conduct appropriate background checks on any personnel retained to provide security; (ii) train the security personnel adequately (or determine that they are properly trained) in the use of force (and where applicable, firearms), and
		appropriate conduct towards Contractor's Personnel, Employer's Personnel and affected communities; and (iii) require the security personnel to act within the applicable Laws and any requirements set out in the Specification. The Contractor shall not permit any use of force by security personnel in providing security except when used for preventive and defensive purposes in proportion to the nature and extent of the threat. In making security arrangements, the Contractor shall also comply with any additional requirements stated in the Specifications.

B. TIME CONTROL

30. Program and Progress	30.1	Within the time stated in the PCC, after the date of the Letter of
	30.1	Acceptance, the Contractor shall submit to the Project Manager for
Reports		approval a Program showing the general methods, arrangements, order,
		and timing for all the activities in the Works. In the case of a lump-sum
		contract, the activities in the Program shall be consistent with those in
		the Activity Schedule. The Project Manager's approval of the Program
		shall not alter the Contractor's obligations. The Contractor may revise
		the Program and submit it to the Project Manager again at any time. A
		revised Program shall show the effect of Variations and Compensation
		Events.
	30.2	An update of the Program shall be a program showing the actual
	30.2	progress achieved on each activity and the effect of the progress
		achieved on the timing of the remaining work, including any changes
		to the sequence of the activities.
	30.3	The Contractor shall monitor progress of the Works and submit to the
	30.3	Project manager progress report and any updated Program showing the
		actual progress achieved and the effect of the progress achieved on the
		timing of the remaining Works, including any changes to the sequence
		of the activities, at intervals no longer than the periods stated in the
		PCC. If the Contractor does not submit an updated Program within this
		period, the Project Manager may withhold the amount stated in the
		PCC from the next payment certificate and continue to withhold this
		amount until the next payment after the date on which the overdue
		Program has been submitted. In the case of lump-sum Contract, the
		Contractor shall provide an updated Activity Schedule within 14 days
		of being instructed to by the Project Manager.
	30.4	Unless otherwise stated in the Specification, each progress report shall
		include the Environmental and Social (ES) metrics set out in Appendix
	20.5	B.
	30.5	In addition to the progress reports, the Contractor shall inform the
		Project Manager immediately of any allegation, incident or accident in the Site, which has or is likely to have a significant adverse effect on
		the environment, the affected communities, the public, Employer's
		Personnel or Contractor's Personnel. This includes, but is not limited
		to, any incident or accident causing fatality or serious injury;
		significant adverse effects or damage to private property; or any
		allegation of SEA and/or SH. In case of SEA and/or SH, while
		maintaining confidentiality as appropriate, the type of allegation
		(sexual exploitation, sexual abuse or sexual harassment), gender and
		age of the person who experienced the alleged incident should be
		included in the information.
		The Contractor, upon becoming aware of the allegation, incident or
		accident, shall also immediately inform the Project Manager of any
		such incident or accident on the Subcontractors' or suppliers' premises
		relating to the Works which has or is likely to have a significant
		adverse effect on the environment, the affected communities, the
		public, Employer's Personnel, or Contractor's, its Subcontractors' and
		suppliers' personnel. The notification shall provide sufficient detail
		regarding such incidents or accidents. The Contractor shall provide full
		details of such incidents or accidents to the Project Manager within the
		timeframe agreed with the Project Manager. The Contractor shall require its Subcontractors and suppliers (other
		The Contractor shall require its Subcontractors and suppliers (other than Subcontractors) to immediately notify the Contractor of any
		incidents or accidents referred to in this Subclause.
31. Extension of the Intended	31.1	The Project Manager shall extend the Intended Completion Date if a
Completion Date		Compensation Event occurs or a Variation is issued which makes it
r		impossible for Completion to be achieved by the Intended Completion
		Date without the Contractor taking steps to accelerate the remaining
		work, which would cause the Contractor to incur additional cost.
	31.2	The Project Manager shall decide whether and by how much to extend
		the Intended Completion Date within 21 days of the Contractor asking
		the Project Manager for a decision upon the effect of a Compensation

		Event or Variation and submitting full supporting information. If the Contractor has failed to give early warning of a delay or has failed to cooperate in dealing with a delay, the delay by this failure shall not be considered in assessing the new Intended Completion Date.
32. Acceleration	32.1	When the Employer wants the Contractor to finish before the Intended Completion Date, the Project Manager shall obtain priced proposals for achieving the necessary acceleration from the Contractor. If the Employer accepts these proposals, the Intended Completion Date shall be adjusted accordingly and confirmed by both the Employer and the Contractor.
	32.2	If the Contractor's priced proposals for an acceleration are accepted by the Employer, they are incorporated in the Contract Price and treated as a Variation.
33. Delays Ordered by the Project Manager	33.1	The Project Manager may instruct the Contractor to delay the start or progress of any activity within the Works.
	33.2	During such suspension, the Contractor shall protect, store and secure such part or the Works against any deterioration, loss or damage.
	33.3	The Project Manager may also notify the cause for the suspension.
34. ManagementMeetings	34.1	Either the Project Manager or the Contractor may require the other to attend a management meeting. The business of a management meeting shall be to review the plans for remaining work and to deal with matters raised in accordance with the early warning procedure.
	34.2	The Project Manager shall record the business of management meetings and provide copies of the record to those attending the meeting and to the Employer. The responsibility of the parties for actions to be taken shall be decided by the Project Manager either at the management meeting or after the management meeting and stated in writing to all who attended the meeting.
35. Early Warning	35.1	The Contractor shall warn the Project Manager at the earliest opportunity of specific likely future events or circumstances that may adversely affect the quality of the work, increase the Contract Price, or delay the execution of the Works. The Project Manager may require the Contractor to provide an estimate of the expected effect of the future event or circumstance on the Contract Price and Completion Date. The estimate shall be provided by the Contractor as soon as reasonably possible.
	35.2	The Contractor shall cooperate with the Project Manager in making and considering proposals for how the effect of such an event or circumstance can be avoided or reduced by anyone involved in the work and in carrying out any resulting instruction of the Project Manager.

C: QUALITY CONTROL

		c. Qenerii commor
36. Identifying Defects	36.1	The Project Manager shall check the Contractor's work and notify the Contractor of any Defects that are found. Such checking shall not affect the Contractor's responsibilities. The Project Manager may instruct the Contractor to search for a Defect and to uncover and test any work that the Project Manager considers may have a Defect.
37. Tests	37.1	The Project Manager may instruct the Contractor to carry out a test not specified in the Specification to check whetherany work has a Defect and in the event the test shows that itdoes, the Contractor shall pay for the test and any samples thereof. If there is no Defect, the test shall be a Compensation Event.
38. Correction of Defects	38.1	The Project Manager shall give notice to the Contractor of any Defects before the end of the Defects Liability Period, which begins at Completion, and is defined in the PCC. The Defects Liability Period shall be extended for as long as Defects remain to be corrected.
	38.2	Every time notice of a Defect is given, the Contractor shall correct the notified Defect within the length of time specified by the Project Manager's notice.
39. Uncorrected Defects	39.1	If the Contractor has not corrected a Defect within the time specified in the Project Manager's notice, the Project Manager shall assess the cost of having the Defect corrected, and the Contractor shall pay this amount.

D. COST CONTROL

		b. cost control
40. Contract Price	40.1	The Bill of Quantities shall contain priced items for the Works to be performed by the Contractor. The Bill of Quantities is used to calculate the Contract Price. The Contractor will be paid for the quantity of the work accomplished at the rate in the Bill of Quantities for each item. In the lump-sum contracts, The Contractor shall provide updated Activity Schedules within 14 days of being instructed to by the Project Manager. The Activity Schedule shall contain the priced activities for the Works to be performed by the Contractor. The Activity Schedule is used to monitor and control the performance of activities on which basis the Contractor will be paid. If payment for materials on site shall be made separately, the Contractor shall show delivery of Materials to the Site separately on the Activity Schedule.
41. Changes in the Quantities	41.1	If the final quantity of the work done differs from the quantity in the Bill of Quantities for the particular item by more than 25 percent, provided the change exceeds 1 percent of the Initial Contract Price, the Project Manager shall adjust the rate to allow for the change. The Project Manager shall not adjust rates from changes in quantities if thereby the Initial Contract Price is exceeded by more than 15 percent, except with the prior approval of the Employer. In the lump-sum contracts, The Activity Schedule shall be amended by the Contractor to accommodate changes of Program or method of working made at the Contractor's own discretion. Prices in the Activity Schedule shall not be altered when the Contractor makes such changes to the Activity Schedule.
	41.2	If requested by the Project Manager, the Contractor shall provide the Project Manager with a detailed cost breakdown of any rate in the Bill of Quantities.
42. Variations	42.1	All Variations shall be included in updated Programs produced by the Contractor. In the lump-sum contracts, All Variations shall be included in updated Programs and Activity Schedules produced by the Contractor.
	42.2	The Contractor shall provide the Project Manager with a quotation for carrying out the Variation when requested to do so by the Project Manager. The Contractor shall also provide information of any ES risks and impacts of the Variation. The Project Manager shall assess the quotation, which shall be given within seven (7) days of the request or within any longer period stated by the Project Manager and before the Variation is ordered.
	42.3	If the Contractor's quotation is unreasonable, the Project Manager may order the Variation and make a change to the Contract Price, which shall be based on the Project Manager's own forecast of the effects of the Variation on the Contractor's costs.
	42.4	If the Project Manager decides that the urgency of varying the work would prevent a quotation being given and considered without delaying the work, no quotation shall be given and the Variation shall be treated as a Compensation Event.
	42.5	The Contractor shall not be entitled to additional payment for costs that could have been avoided by giving early warning.
	42.6	If the work in the Variation corresponds to an item description in the Bill of Quantities and if, in the opinion of the Project Manager, the quantity of work above the limit stated in GCC Sub-Clause 41.1 or the timing of its execution do not cause the cost per unit of quantity to change, the rate in the Bill of Quantities shall be used to calculate the value of the Variation. If the cost per unit of quantity changes, or if the nature or timing of the work in the Variation does not correspond with items in the Bill of Quantities, the quotation by the

		Contractor shall be in the form of new rates for the relevant items of
		work. In the lump-sum contracts, The Paragraph for GCC 42.6 above is not applicable.
	42.7	Value Engineering: The Contractor may prepare, at its own cost, a value engineering proposal at any time during the performance of the contract. The value engineering proposal shall, at a minimum, include the following;
		(a) the proposed change(s), and a description of the difference to the existing contract requirements;
		(b) a full cost/benefit analysis of the proposed change(s) including a description and estimate of costs (including life cycle cost) the Employer may incur in implementing the value engineering proposal;
		(c) a description of any effect(s) of the change on performance/functionality; and
		(d) a description of the proposed work to be performed, a program for its execution and sufficient ES information to enable an evaluation of ES risks and impacts.The Employer may accept the value engineering proposal if the proposal demonstrates benefits that:
		(a) accelerates the contract completion period; or
		(b) reduces the Contract Price or the life cycle costs to the Employer; or
		(c) improves the quality, efficiency, safety or sustainability of the Facilities; or
		(d) yields any other benefits to the Employer, without compromising the functionality of the Works. If the value engineering proposal is approved by the Employer and results in:
		(a) a reduction of the Contract Price; the amount to be paid to the Contractor shall be the percentage specified in the PCC of the reduction in the Contract Price; or
		(b) an increase in the Contract Price; but results in a reduction in life cycle costs due to any benefit described in (a) to (d) above, the amount to be paid to the Contractor shall be the full increase in the Contract Price.
43. Cash Flow Forecasts	43.1	When the Program, is updated, the Contractor shall provide the Project Manager with an updated cash flow forecast. The cash flow forecast shall include different currencies, as defined in the Contract, converted as necessary using the Contract exchange rates. In the lump-sum contracts, When the Program and Activity Schedule is updated, the Contractor shall provide the Project Manager with an updated cash flow forecast. The cash flow forecast shall include different currencies, as defined in the Contract, converted as necessary using the Contract exchange rates.
44. Payments Certificates	44.1	The Contractor shall submit to the Project Manager monthly statements of the estimated value of the work executed less the cumulative amount certified previously.
	44.2	The Project Manager shall check the Contractor's monthly statement and certify the amount to be paid to the Contractor.
	44.3	The value of work executed shall be determined by the Project Manager.
	44.4	The value of work executed shall comprise the value of the quantities of work in the Bill of Quantities that have been completed. In the lump-sum contracts, "The value of work executed shall comprise the value of completed
		and of more entrained shall comprise the value of completed

	T	activities in the Activity Schedule."
	44.5	The value of work executed shall include the valuation of Variations and Compensation Events.
	44.6	The Project Manager may exclude any item certified in a previous certificate or reduce the proportion of any item previously certified in any certificate in the light of later information.
	44.7	If the Contractor was, or is, failing to perform any ES obligations or work under the Contract, the value of this work or obligation, as determined by the Project Manager, may be withheld until the work or obligation has been performed, and/or the cost of rectification or replacement, as determined by the Project Manager, may be withheld until rectification or replacement has been completed. Failure to perform includes, but is not limited to the following:
		(a) failure to comply with any ES obligations or work described in the Works' Requirements which may include: working outside site boundaries, excessive dust, failure to keep public roads in a safe usable condition, damage to offsite vegetation, pollution of water courses from oils or sedimentation, contamination of land e.g. from oils, human waste, damage to archeology or cultural heritage features, air pollution as a result of unauthorized and/or inefficient combustion;
		(b) failure to regularly review C-ESMP and/or update it in a timely manner to address emerging ES issues, or anticipated risks or impacts;
		(c) failure to implement the C-ESMP e.g. failure to provide required training or sensitization;
		(d) failing to have appropriate consents/permits prior to undertaking Works or related activities;
		(e) failure to submit ES report/s (as described in Appendix B), or failure to submit such reports in a timely manner;
		(f) failure to implement remediation as instructed by the Project Manager within the specified timeframe (e.g. remediation addressing non-compliance/s).
45. Payments	45.1	Payments shall be adjusted for deductions for advance payments and retention. The Employer shall pay the Contractor the amounts certified by the Project Manager within 28 days of the date of each certificate. If the Employer makes a late payment, the Contractor shall be paid interest on the late payment in the next payment. Interest shall be calculated from the date by which the payment should have been made up to the date when the late payment is made at the prevailing rate of interest for commercial borrowing for each of the currencies in which payments are made.
	45.2	If an amount certified is increased in a later certificate or as a result of an award by the Adjudicator or an Arbitrator, the Contractor shall be paid interest upon the delayed payment as set out in this clause. Interest shall be calculated from the date upon which the increased amount would have been certified in the absence of dispute.
	45.3	Unless otherwise stated, all payments and deductions shall be paid or charged in the proportions of currencies comprising the Contract Price.
	45.4	Items of the Works for which no rate or price has been entered in shall not be paid for by the Employer and shall be deemed covered by other rates and prices in the Contract.
46. Compensation	46.1	The following shall be Compensation Events:
Events		(a) The Employer does not give access to a part of the Site by the Site Possession Date pursuant to GCC Sub-Clause 20.1.
		(b) The Employer modifies the Schedule of Other Contractors in a

		way that affects the work of the Contractor under the Contract.
		(c) The Project Manager orders a delay or does not issue Drawings, Specification, or instructions required for execution of the Works on time.
		(d) The Project Manager instructs the Contractor to uncover or to carry out additional tests upon work, which is then found to have no Defects.
		(e) The Project Manager unreasonably does not approve a subcontract to be let.
		(f) Ground conditions are substantially more adverse than could reasonably have been assumed before issuance of the Letter of Acceptance from the information issued to bidders (including the Site Investigation Reports), from information available publicly and from a visual inspection of the Site.
		(g) The Project Manager gives an instruction for dealing with an unforeseen condition, caused by the Employer, or additional work required for safety or other reasons.
		(h) Other contractors, public authorities, utilities, or the Employer does not work within the dates and other constraints stated in the Contract, and they cause delay or extra cost to the Contractor.
		(i) The advance payment is delayed.
		(j) The effects on the Contractor of any of the Employer's Risks.
		(k) The Project Manager unreasonably delays issuing a Certificate of Completion.
	46.2	If a Compensation Event would cause additional cost or would prevent the work being completed before the Intended Completion Date, the Contract Price shall be increased and/or the Intended Completion Date shall be extended. The Project Manager shall decide whether and by how much the Contract Price shall be increased and whether and by how much the Intended Completion Date shall be extended.
	46.3	As soon as information demonstrating the effect of each Compensation Event upon the Contractor's forecast cost has been provided by the Contractor, it shall be assessed by the Project Manager, and the Contract Price shall be adjusted accordingly. If the Contractor's forecast is deemed unreasonable, the Project Manager shall adjust the Contract Price based on the Project Manager's own forecast. The Project Manager shall assume that the Contractor shall react competently and promptly to the event.
	46.4	The Contractor shall not be entitled to compensation to the extent that the Employer's interests are adversely affected by the Contractor's not having given early warning or not having cooperated with the Project Manager.
47. Tax	47.1	The Project Manager shall adjust the Contract Price if taxes, duties, and other levies are changed between the date 28 days before the submission of bids for the Contract and the date of the last Completion certificate. The adjustment shall be the change in the amount of tax payable by the Contractor, provided such changes are not already reflected in the Contract Price or are a result of GCC Clause 49.
48. Currencies	48.1	Where payments are made in currencies other than the currency of the Employer's country specified in the PCC , the exchange rates used for calculating the amounts to be paid shall be the exchange rates stated in the Contractor's Bid.
49. Price Adjustment	49.1	Prices shall be adjusted for fluctuations in the cost of inputs only if provided for in the PCC. If so provided, the amounts certified in each payment certificate, before deducting for Advance Payment, shall be

		adjusted by applying the respective price adjustment factor to the payment amounts due in each currency. A separate formula of the type specified below applies to each Contract currency: $\mathbf{P_c} = \mathbf{A_c} + \mathbf{B_c} \; \mathbf{I_{mc}} / \mathbf{I_{oc}}$
		where: P _c is the adjustment factor for the portion of the Contract Price payable in a specific currency "c." A _c and B _c are coefficients specified in the PCC, representing the nonadjustable and adjustable portions, respectively, of the Contract Price payable in that specific currency "c;" and I _{mc} is the index prevailing at the end of the month being invoiced and Ioc is the index prevailing 28 days before Bid opening for inputs payable; both in the specific currency "c."
	49.2	If the value of the index is changed after it has been used in a calculation, the calculation shall be corrected and an adjustment made in the next payment certificate. The index value shall be deemed to take account of all changes in cost due to fluctuations in costs.
50. Retention	50.1	The Employer shall retain from each payment due to the Contractor the proportion stated in the PCC until Completion of the whole of the Works.
	50.2	Upon the issue of a Certificate of Completion of the Works by the Project Manager, in accordance with GCC Sub-Clause 57.1, half the total amount retained shall be repaid to the Contractor and half when the Defects Liability Period has passed and the Project Manager has certified that all Defects notified by the Project Manager to the Contractor before the end of this period have been corrected. The Contractor may substitute retention money with an "on demand" Bank guarantee.
51. Liquidated Damage	51.1	The Contractor shall pay liquidated damages to the Employer at the rate per day stated in the PCC for each day that the Completion Date is later than the Intended Completion Date. The total amount of liquidated damages shall not exceed the amount defined in the PCC. The Employer may deduct liquidated damages from payments due to the Contractor. Payment of liquidated damages shall not affect the Contractor's liabilities.
	51.2	If the Intended Completion Date is extended after liquidated damages have been paid, the Project Manager shall correct any overpayment of liquidated damages by the Contractor by adjusting the next payment certificate. The Contractor shall be paid interest on the overpayment, calculated from the date of payment to the date of repayment, at the rates specified in GCC Sub-Clause 45.1.
52. Bonus	52.1	The Contractor shall be paid a Bonus calculated at the rate per calendar day stated in the PCC for each day (less any days for which the Contractor is paid for acceleration) that the Completion is earlier than the Intended Completion Date. The Project Manager shall certify that the Works are complete, although they may not be due to be complete.
53. Advance Payment	53.1	The Employer shall make advance payment to the Contractor of the amounts stated in the PCC by the date stated in the PCC, against provision by the Contractor of an Unconditional Bank Guarantee in a form and by a bank acceptable to the Employer in amounts and currencies equal to the advance payment. The Guarantee shall remain effective until the advance payment has been repaid, but the amount of the Guarantee shall be progressively reduced by the amounts repaid by the Contractor. Interest shall not be charged on the advance payment.
	53.2	The Contractor is to use the advance payment only to pay for Equipment, Plant, Materials, and mobilization expenses required specifically for execution of the Contract. The Contractor shall demonstrate that advance payment has been used in this way by

		supplying copies of invoices or other documents to the Project Manager.			
	53.3	The advance payment shall be repaid by deducting proportionate amounts from payments otherwise due to the Contractor, following the schedule of completed percentages of the Works on a payment basis. No account shall be taken of the advance payment or its repayment in assessing valuations of work done, Variations, price adjustments, Compensation Events, Bonuses, or Liquidated Damages.			
54. Securities	54.1	The Performance Security, and if so specified in the PCC an environmental and social (ES) performance security, shall be provided to the Employer no later than the date specified in the Letter of Acceptance and shall be issued in an amount specified in the PCC , by a bank or surety acceptable to the Employer, and denominated in the types and proportions of the currencies in which the Contract Price is payable. The Performance Security shall be valid until a date 28 days from the date of issue of the Certificate of Completion in the case of a Bank Guarantee, and until one year from the date of issue of the Certificate of Completion in the case of a Performance Bond.			
55. Day Works	55.1	If applicable, the Dayworks rates in the Contractor's Bid shall be used only when the Project Manager has given written instructions in advance for additional work to be paid for in that way.			
	55.2	All work to be paid for as Dayworks shall be recorded by the Contractor on forms approved by the Project Manager. Each completed form shall be verified and signed by the Project Manager within two days of the work being done.			
	55.3	The Contractor shall be paid for Dayworks subject to obtaining signed Dayworks forms.			
56. Cost of Repairs	56.1	Loss or damage to the Works or Materials to be incorporated in the Works between the Start Date and the end of the Defects Correction periods shall be remedied by the Contractor at the Contractor's cost if the loss or damage arises from the Contractor's acts or omissions.			

E. FINISHING THE CONTRACT

	L'.	FINISHING THE CONTRACT			
57. Completion	57.1	The Contractor shall request the Project Manager to issue a Certificate of Completion of the Works, and the Project Manager shall do so upon deciding that the whole of the Works is completed.			
58. Taking Over	58.1	The Employer shall take over the Site and the Works within seven days of the Project Manager's issuing a Certificate of Completion.			
59. Final Account 60. Operating and	59.1 60.1	The Contractor shall supply the Project Manager with a detailed account of the total amount that the Contractor considers payable under the Contract before the end of the Defects Liability Period. The Project Manager shall issue a Defects Liability Certificate and certify any final payment that is due to the Contractor within 56 days of receiving the Contractor's account if it is correct and complete. If it is not, the Project Manager shall issue within 56 days a schedule that states the scope of the corrections or additions that are necessary. If the Final Account is still unsatisfactory after it has been resubmitted, the Project Manager shall decide on the amount payable to the Contractor and issue a payment certificate. If "as built" Drawings and/or operating and maintenance manuals are			
Maintenance manuals		required, the Contractor shall supply them by the dates stated in the PCC.			
	60.2	If the Contractor does not supply the Drawings and/or manuals by the dates stated in the PCC pursuant to GCC Sub-Clause 60.1, or they do not receive the Project Manager's approval, the Project Manager shall withhold the amount stated in the PCC from payments due to the Contractor.			
61. Termination	61.1	The Employer or the Contractor may terminate the Contract if the other party causes a fundamental breach of the Contract.			
	61.2	Fundamental breaches of Contract shall include, but shall not be limited to, the following: (a) the Contractor stops work for 28 days when no stoppage of work is shown on the current Program and the stoppage has not been authorized by the Project Manager; (b) the Project Manager instructs the Contractor to delay the progress of the Works, and the instruction is not withdrawn within 28 days; (c) the Employer or the Contractor is made bankrupt or goes into liquidation other than for a reconstruction or amalgamation; (d) a payment certified by the Project Manager is not paid by the Employer to the Contractor within 84 days of the date of the Project Manager's certificate; (e) the Project Manager gives Notice that failure to correct a particular Defect is a fundamental breach of Contract and the Contractor fails to correct it within a reasonable period of time determined by the Project Manager; (f) the Contractor does not maintain a Security, which is required; (g) the Contractor has delayed the completion of the Works by the number of days for which the maximum amount of liquidated damages can be paid, as defined in the PCC; or (h) if the Contractor, in the judgment of the Employer has engaged in Fraud and Corruption, as defined in paragraph 2.2 a of the Appendix A to the GCC, in competing for or in executing the Contract, then the Employer may, after giving fourteen (14) days written notice to the Contractor, terminate the Contract and expel him from the Site. Notwithstanding the above, the Employer may terminate the Contract for convenience.			
	61.4	If the Contract is terminated, the Contractor shall stop work immediately, make the Site safe and secure, and leave the Site as soon as reasonably possible.			
	61.5	When either party to the Contract gives notice of a breach of Contract to the Project Manager for a cause other than those listed under GCC Sub-Clause 61.2 above, the Project Manager shall decide whether the breach is fundamental or not.			
62. Payment upon Termination	62.1	If the Contract is terminated because of a fundamental breach of Contract by the Contractor, the Project Manager shall issue a certificate for the value			

		of the work done and Materials ordered less advance payments received up to the date of the issue of the certificate and less the percentage to apply to the value of the work not completed, as specified in the PCC. Additional Liquidated Damages shall not apply. If the total amount due to the Employer exceeds any payment due to the Contractor, the difference shall be a debt payable to the Employer.
	62.2	If the Contract is terminated for the Employer's convenience or because of a fundamental breach of Contract by the Employer, the Project Manager shall issue a certificate for the value of the work done, Materials ordered, the reasonable cost of removal of Equipment, repatriation of the Contractor's personnel employed solely on the Works, and the Contractor's costs of protecting and securing the Works, and less advance payments received up to the date of the certificate
63. Property	63.1	All Materials on the Site, Plant, Equipment, Temporary Works, and Works shall be deemed to be the property of the Employer if the Contract is terminated because of the Contractor's default.
64. Release from Performance	64.1	If the Contract is frustrated by the outbreak of war or by any other event entirely outside the control of either the Employer or the Contractor, the Project Manager shall certify that the Contract has been frustrated. The Contractor shall make the Site safe and stop work as quickly as possible after receiving this certificate and shall be paid for all work carried out before receiving it and for any work carried out afterwards to which a commitment was made.
65. Suspension of Bank Loan or Credit	65.1	In the event that the Bank suspends the Loan or Credit to the Employer, from which part of the payments to the Contractor are being made:
		(a) The Employer is obligated to notify the Contractor of such suspension within 7 days of having received the Bank's suspension notice.
		(b) If the Contractor has not received sums due to it within the 28 days for payment provided for in GCC Sub-Clause 45.1, the Contractor may immediately issue a 14-day termination notice.

APPENDIX A TO GENERAL CONDITIONS

Fraud and Corruption

1. Purposes

1.1

The Bank's Anti-Corruption Guidelines and this annex apply with respect

		to procurement under Bank Investment Project Financing operations.
2. Requirements	2.1	The Bank requires that Borrowers (including beneficiaries of Bank financing); bidders (applicants/proposers), consultants, contractors, and suppliers; any sub-contractors, sub-consultants, service providers or suppliers; any agents (whether declared or not); and any of their personnel, observe the highest standard of ethics during the procurement process, selection, and contract execution of Bank-financed contracts, and refrain from Fraud and Corruption. To this end, the Bank: a. Defines, for the purposes of this provision, the terms set forth below as follows:
		 i. "corrupt practice" is the offering, giving, receiving, or soliciting, directly or indirectly, of anything of value to influence improperly the actions of another party;
		ii. "fraudulent practice" is any act or omission, including misrepresentation, that knowingly or recklessly misleads, or attempts to mislead, a party to obtain financial or other benefit or to avoid an obligation;
		iii. "collusive practice" is an arrangement between two or more parties designed to achieve an improper purpose, including to influence improperly the actions of another party;
		iv. "coercive practice" is impairing or harming, or threatening to impair or harm, directly or indirectly, any party or the property of the party to influence improperly the actions of a party;
		v. "obstructive practice" is:
		(a) deliberately destroying, falsifying, altering, or concealing of evidence material to the investigation or making false statements to investigators in order to materially impede a Bank investigation into allegations of a corrupt, fraudulent, coercive, or collusive practice; and/or threatening, harassing, or intimidating any party to prevent it from disclosing its knowledge of matters relevant to the investigation or from pursuing the investigation; or
		(b) acts intended to materially impede the exercise of the Bank's inspection and audit rights provided for under paragraph 2.2 e. below.
		b. Rejects a proposal for award if the Bank determines that the firm or individual recommended for award, any of its personnel, or its agents, or its sub-consultants, sub-contractors, service providers, suppliers and/ or their employees, has, directly or indirectly, engaged in corrupt, fraudulent, collusive, coercive, or obstructive practices in competing for the contract in question;
		c. In addition to the legal remedies set out in the relevant Legal Agreement, may take other appropriate actions, including declaring misprocurement, if the Bank determines at any time that representatives of the Borrower or of a recipient of any part of the proceeds of the loan engaged in corrupt, fraudulent, collusive, coercive, or obstructive practices during the procurement process, selection and/or execution of the contract in question, without the Borrower having taken timely and appropriate action satisfactory to the Bank to address such practices when they occur, including by failing to inform the Bank in a timely manner at the time they knew of the practices;
		d. Pursuant to the Bank's Anti- Corruption Guidelines and in accordance

- with the Bank's prevailing sanctions policies and procedures, may sanction a firm or individual, either indefinitely or for a stated period of time, including by publicly declaring such firm or individual ineligible (i) to be awarded or otherwise benefit from a Bank-financed contract, financially or in any other manner;[1] (ii) to be a nominated[2] subcontractor, consultant, manufacturer or supplier, or service provider of an otherwise eligible firm being awarded a Bank-financed contract; and (iii) to receive the proceeds of any loan made by the Bank or otherwise to participate further in the preparation or implementation of any Bank-financed project;
- e. Requires that a clause be included in bidding/request for proposals documents and in contracts financed by a Bank loan, requiring (i) bidders(applicants/proposers), consultants, contractors, and suppliers, and their sub-contractors, sub-consultants, service providers, suppliers, agents personnel, permit the Bank to inspect[3] all accounts, records and other documents relating to the procurement process, selection and/or contract execution, and to have them audited by auditors appointed by the Bank.

[1] For the avoidance of doubt, a sanctioned party's ineligibility to be awarded a contract shall include, without limitation, (i)applying for pre-qualification, expressing interest in a consultancy, and bidding, either directly or as a nominated subcontractor, nominated consultant, nominated manufacturer or supplier, or nominated service provider, in respect of such contract, and (ii) entering into an addendum or amendment introducing a material modification to any existing contract.

[2] A nominated sub-contractor, nominated consultant, nominated manufacturer or supplier, or nominated service provider (different names are used depending on the particular bidding document) is one which has been: (i) included by the bidder in its pre-qualification application or bid because it brings specific and critical experience and know-how that allow the bidder to meet the qualification requirements for the particular bid; or (ii) appointed by the Borrower.

[3] Inspections in this context usually are investigative(i.e., forensic) in nature. They involve fact-finding activities undertaken by the Bank or persons appointed by the Bank to address specific matters related to investigations/audits, such as evaluating the veracity of an allegation of possible Fraud and Corruption, through the appropriate mechanisms. Such

undertaken by the Bank or persons appointed by the Bank to address specific matters related to investigations/audits, such as evaluating the veracity of an allegation of possible Fraud and Corruption, through the appropriate mechanisms. Such activity includes but is not limited to: accessing and examining a firm's or individual's financial records and information, and making copies thereof as relevant; accessing and examining any other documents, data and information (whether in hard copy or electronic format) deemed relevant for the investigation/audit, and making copies thereof as relevant; interviewing staff and other relevant individuals; performing physical inspections and site visits; and obtaining third party verification of information.

APPENDIX B TO GENERAL CONDITIONS

Environmentaland Social (ES) Metrics for Progress Reports

1. Metrics for Regular	1.1	Metrics for regular reporting:
Reporting	1.1	Metrics for regular reporting.
Keporting		a. environmental incidents or non-compliance with contract requirements, including contamination, pollution or damage to ground or water supplies;
		b. health and safety incidents, accidents, injuries that require treatment, and all fatalities;
		c. interactions with regulators: identify agency, dates, subjects, outcomes (report the negative if none);
		d. status of all permits and agreements:
		i. work permits: number required, number received, actions taken for those not received;
		ii. status of permits and consents:
		§ list areas/facilities with permits required (quarries, asphalt & batch plants), dates of application, dates issued (actions to follow up if not issued), dates submitted to resident engineer (or equivalent), status of area (waiting for permits, working, abandoned without reclamation, decommissioning plan being implemented, etc.);
		§ list areas with landowner agreements required (borrow and spoil areas, camp sites), dates of agreements, dates submitted to resident engineer (or equivalent);
		§ identify major activities undertaken in each area in the reporting period and highlights of environmental and social protection (land clearing, boundary marking, topsoil salvage, traffic management, decommissioning planning, decommissioning implementation);
		§ for quarries: status of relocation and compensation (completed, or details of activities and current status in the reporting period).
		e. health and safety supervision:
		i. safety officer: number days worked, number of full inspections & partial inspections, reports to construction/project management;
		ii. number of workers, work hours, metric of PPE use (percentage of workers with full personal protection equipment (PPE), partial, etc.), worker violations observed (by type of violation, PPE or otherwise), warnings given, repeat warnings given, follow-up actions taken (if any);
		f. worker accommodations:
		i. number of expats housed in accommodations, number of locals;
		ii. date of last inspection, and highlights of inspection including status of accommodations' compliance with national and local law and good practice, including sanitation, space, etc.;
		iii. actions taken to recommend/require improved conditions, or to improve conditions.
		g. Health services: provider of health services, information and/or training, location of clinic, number of non-safety disease or illness treatments and diagnoses (no names to be provided);

h. gender (for expats and locals separately): number of female workers, percentage of workforce, gender issues raised and dealt with (cross-reference grievances or other sections as needed);

i. training:

i. number of new workers, number receiving induction training, dates of induction training;

ii. number and dates of toolbox talks, number of workers receiving Occupational Health and Safety (OHS), environmental and social training;

iii. number and dates of communicable diseases (including STDs) sensitization and/or training, no. workers receiving training (in the reporting period and in the past); same questions for gender sensitization, flag person training.

iv. number and date of SEA and SH prevention sensitization and/or training events, including number of workers receiving training on Code of Conduct for Contractor's Personnel (in the reporting period and in the past), etc.

j. environmental and social supervision:

i. environmentalist: days worked, areas inspected and numbers of inspections of each (road section, work camp, accommodations, quarries, borrow areas, spoil areas, swamps, forest crossings, etc.), highlights of activities/findings (including violations of environmental and/or social best practices, actions taken), reports to environmental and/or social specialist/construction/site management;

ii. sociologist: days worked, number of partial and full site inspections (by area: road section, work camp, accommodations, quarries, borrow areas, spoil areas, clinic, HIV/AIDS center, community centers, etc.), highlights of activities (including violations of environmental and/or social requirements observed, actions taken), reports to environmental and/or social specialist/construction/site management; and

iii. community liaison person(s): days worked (hours community center open), number of people met, highlights of activities (issues raised, etc.), reports to environmental and/or social specialist /construction/site management.

- k. Grievances: list new grievances (e.g. number of allegations of SEA and SH) received in the reporting period and number of unresolved past grievances by date received, complainant's age and sex, how received, to whom referred to for action, resolution and date (if completed), data resolution reported to complainant, any required follow-up (Cross-reference other sections as needed):
 - i. Worker grievances;
 - ii. Community grievances
- l. Traffic, road safety and vehicles/equipment:

i. traffic and road safety incidents and accidents involving project vehicles & equipment: provide date, location, damage, cause, follow-up;

ii. traffic and road safety incidents and accidents involving nonproject vehicles or property (also reported under immediate metrics): provide date, location, damage, cause, follow-up;

iii. overall condition of vehicles/equipment (subjective judgment by environmentalist); non-routine repairs and maintenance needed to improve safety and/or environmental performance (to control smoke, etc.).

m. Environmental mitigations and issues (what has been done):

i. dust: number of working bowsers, number of waterings/day, number of complaints, warnings given by environmentalist, actions taken to resolve; highlights of quarry dust control (covers, sprays, operational status); % of rock/ spoil lorries with covers, actions taken for uncovered vehicles;

ii. erosion control: controls implemented by location, status of water crossings, environmentalist inspections and results, actions taken to resolve issues, emergency repairs needed to control erosion/sedimentation;

iii. quarries, borrow areas, spoil areas, asphalt plants, batch plants: identify major activities undertaken in the reporting period at each, and highlights of environmental and social protection: land clearing, boundary marking, topsoil salvage, traffic management, decommissioning planning, decommissioning implementation;

iv. blasting: number of blasts (and locations), status of implementation of blasting plan (including notices, evacuations, etc.), incidents of off-site damage or complaints (cross-reference other sections as needed);

v. spill clean-ups, if any: material spilled, location, amount, actions taken, material disposal (report all spills that result in water or soil contamination;

vi. waste management: types and quantities generated and managed, including amount taken offsite (and by whom) or reused/recycled/disposed on-site;

vii. details of tree plantings and other mitigations required undertaken in the reporting period;

viii. details of water and swamp protection mitigations required undertaken in the reporting period.

n. compliance:

i. compliance status for conditions of all relevant consents/permits, for the Work, including quarries, etc.): statement of compliance or listing of issues and actions taken (or to be taken) to reach compliance;

ii. compliance status of C-ESMP/ESIP requirements: statement of compliance or listing of issues and actions taken (or to be taken) to reach compliance

iii. compliance status of SEA and SH prevention and response

action plan: statement of compliance or listing of issues and actions taken (or to be taken) to reach compliance
iv. compliance status of Health and Safety Management Plan re: statement of compliance or listing of issues and actions taken (or to be taken) to reach compliance
v. other unresolved issues from previous reporting periods related to environmental and social: continued violations, continued failure of equipment, continued lack of vehicle covers, spills not dealt with, continued compensation or blasting issues, etc. Cross-reference other sections as needed.
reference other sections as needed.

APPENDIX C TO GENERAL CONDITIONS

Sexual Exploitation and Abuse (SEA) and/or Sexual Harassment (SH) Performance Declaration for Subcontractors

SEA and/or SH Declaration

We:

- "(a) have not been subject to disqualification by the Bank for non-compliance with SEA/SH obligations.
- "(b) are subject to disqualification by the Bank for non-compliance with SEA/SH obligations.
- "(c) had been subject to disqualification by the Bank for non-compliance with SEA/SH obligations. An arbitral award on the disqualification case has been made in our favor.
- "(d) had been subject to disqualification by the Bank for non-compliance with SEA/ SH obligations for a period of two years. We have subsequently demonstrated that we have adequate capacity and commitment to comply with SEA/SH obligations.
- "(e) had been subject to disqualification by the Bank for non-compliance with SEA/SH obligations for a period of two years. We have attached specific evidence demonstrating that we have adequate capacity and commitment to comply with SEA and SH obligations.

[If (c) above is applicable, attach evidence of an arbitral award reversing the findings on the issues underlying the disqualification.]

[If (d) or (e) above are applicable, provide the following information:]	
Period of disqualification: From: To:	
If previously provided on another Bank financed works contract, details of evidence that demonstrated adequate cap and commitment to comply with SEA/SH obligations (as per (d) above)	acity
Name of Employer:	
Name of Project:	
Contract description:	
Brief summary of evidence provided:	
Contact Information: (Tel, email, name of contact person):	
As an alternative to the evidence under (d), other evidence demonstrating adequate capacity and commitment to comwith SEA/SH obligations (as per (e) above)) [attach details as appropriate].	ıply
Name of the Subcontractor	
Name of the person duly authorized to sign onbehalf of the Subcontractor	
Title of the person signing on behalf of the Subcontractor	
Signature of the person named above	
Date signed,,	

Counter signature of authorized representative of the Contractor:

Signature:



SECTION IX: PARTICULAR CONDITIONS OF CONTRACT

The following Particular Conditions of Contract (PCC) shall supplement the General Conditions of the Contract (GCC). Whenever there is a conflict, the provisions herein shall prevail over those in the GCC.

	evail over those in the GC		
PCC Clause	Required Information/Data	GCC Clause	Data/Information to be supplied
		A. G	eneral
1.	Financing Institution	1.1(d)	The Financing Institutions is: World Bank
2.	Employer's details	1.1(r)	Employer Name: KIBAHA TOWN COUNCIL
			Employer's Address: 30112
3.	Intended Completion Date	1.1(v)	Employer's Authorized Representative: Town Director, Kibaha Town Counci The Intended Completion Date for the whole of the Works shall be 455 days after contract signing.
4.	Project Manager	1.1(y)	Name of Project Manager: TBD
			Address of the Project Manager: TBD
5.	Location of the Site	1.1(aa)	The Site is located at Kibaha Town. and is defined in drawings No. 6.
6.	Contract Start Date	1.1(dd)	The Contract Start Date shall be 21/05/2025
7.	Summary of Works Sectional Completion of the	1.1(hh)	after contract signing. Works consist of: Upgrading of CBD Roads (i) TUGHE-Anglican Road (1.1km) (ii) Picha ya Ndege-Lulanzi Hospital-NDC Road (3.7km) (iii) Construction of Mnarani Market (iv) Construction of CBD Recreational Area (iv) Construction of Engineer's Office Note: Procurement of the Works under this bid is advertised and will be executed concurrently with other 16 Packages bids under the TACTIC - Tier 2 Project namely Package 1 in Moshi Municipal, Package 1 and Package 2 in Tanga City, Package 1 in Korogwe Town, Package 1 in Musoma Municipality, Package 1 and Package 2 in Bukoba Municipality, Package 1 in Babati Town, Package 1 in Iringa Municipality, Package 1 in Bariadi Town, Package 1 in Lindi Municipal, Package 1 in Mpanda Municipality, Package 1 in Mtwara Municipality, Package 1 in Njombe Town, Package 1 in Singida Municipality and Package 1 in Shinyanga Municipality Hence, regarding Award Criteria for Multiple Contracts, the Employer will aggregate minimum requirements for respective packages/bids as specified under the following Evaluation and Qualification Criteria: (i) Access to Financial Resources (Sources of Fund), (ii) Average Annual Turnover, (iii) Specific Experience, (iv) General Experience in Key Activities. With regard to Key Personnel and Equipment, to be awarded multiple contracts, the bidder must present separate sets of Equipment and separate teams of Key Personnel for each Package and Lot. Not Applicable.
9.	Works Other Documents Forming	2.3(i)	Not Applicable.
10.	the Contract Language of Contract	3.1	Language of the contract is English
10.	Language of Contract	٧.1	Language of the contract is Difficial

T CC + :	2.1	TOTAL ALL ALL ALL ALL ALL ALL ALL ALL ALL
Law of Contract	5.1	The Law that applies to the contract is the Law of Laws of Tanzania
Delegation by Project	5 1	
Manager's Duties		Not Applicable
	8.1	Not Applicable
Minimum Insurance covers	13.1	The minimum insurance amounts and deductibles shall be: a) For loss of or damage to the Works, Plant, and Materials The Tanzanian Shilling 640,000,000. b) For loss of or damage to Equipment The Tanzanian Shilling 91,000,000.00 c) For loss of or damage to property (except the Works,
		Plant, Materials, and Equipment) in connection with the Contract The Tanzanian Shilling 183,000,000.00 d) For personal injury or death:
		i) of the contractor's employee The Tanzanian Shilling 110,000,000.00 ii) of other people The Tanzanian Shilling 110000000
Site Data	14 1	The Site data are;
Site Data	1111	Soil and Materials Report, Geotechnical Investigation Report
Site Possession Date(s)	20.1	The Site Possession Date shall be within 28 days after submission of Performance Security in the form of Unconditional Bank Guarantee.
Appointing Authority	23.1 &	Appointing Authority for the Adjudicator:
	23.2	National Construction Council (NCC).
Adjudicator's Hourly Rate and Reimbursable	24.3	Adjudicator's Hourly rate shall be 200,000 and types of reimbursable expenses to bepaid to the Adjudicator is/are
fees		1. Cost Of Necessary Travel
Arbitration Procedures	24.4	"United Nations Commission on International Trade Law (UNCITRAL) Arbitration Rules: Any dispute, controversy, or claim arising out of or relating to this Contract, or breach, termination, or invalidity thereof, shall be settled by arbitration following the UNCITRAL Arbitration Rules as at present in force."
	Schedule of Other Contractors Minimum Insurance covers Site Data Site Possession Date(s) Appointing Authority for the Adjudicator Adjudicator's Hourly Rate and Reimbursable fees	Delegation by Project Manager's Duties Schedule of Other Contractors Minimum Insurance covers Site Data 14.1 Site Possession Date(s) Appointing Authority for the Adjudicator Adjudicator's Hourly Rate and Reimbursable fees

B. Time Control

20.	Program and Progress Reports	30.1	The Contractor shall submit for approval a Program for the Works within 28 days from the date of the Letter of Acceptance.
		30.3	The period between Program updates is 28 days.
			The amount to be withheld for late submission of an updated Program is The Tanzanian Shilling20,000,000.00.
			The period for submission of progress reports is 28 days.

C. Quality Control

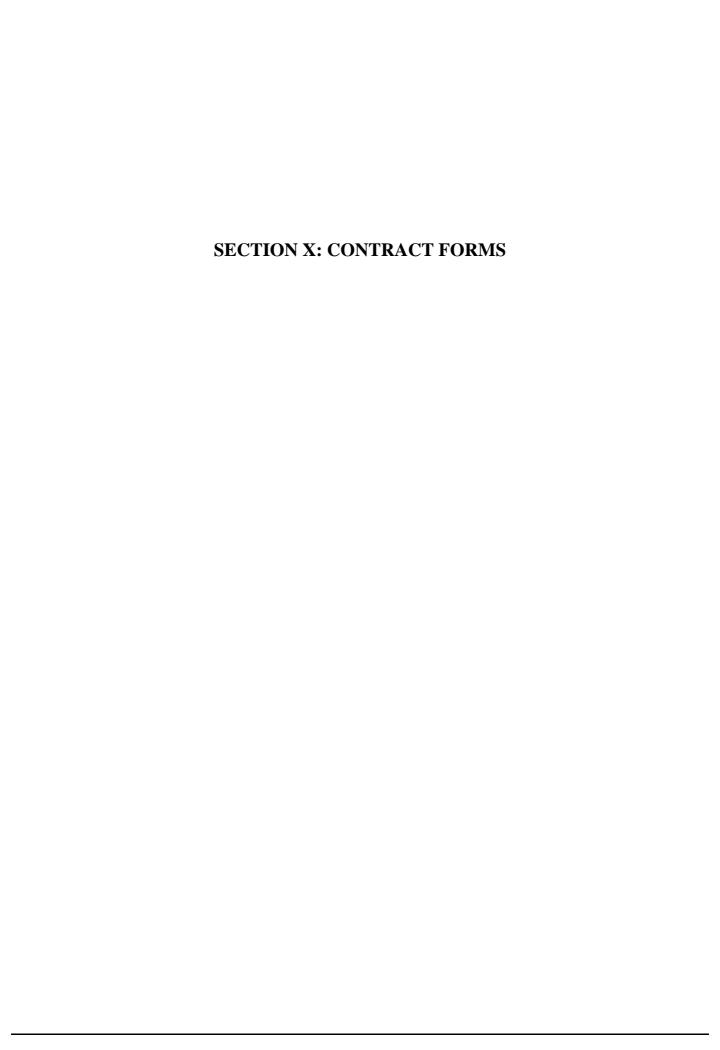
	C. Quality Control					
21.	Corrections of Defects	38.1	The Defects Liability Period is 365 days.			

D. Cost Control

		D.	Cost Control
22.	Value Engineering	42.7	Not Applicable
23.	Currency(ies) of payment	48.1	The currency of the Employer's Country is: The United States dollar and The Tanzanian Shilling.
24.	Price Adjustment	49.1	The Contract "is not" subject to price adjustment in accordance with GCC Clause 45, and the information regarding coefficients "does not" apply.
25.	Retention	50.1	The proportion of payments retained is 10 percentage.
26.	Liquidated Damages	51.1	The liquidated damages amount is 0.1 percent of Contract Price per day. The maximum amount of liquidated damages is 10 percent of Contract Price.
27.	Bonus	52.1	Not Applicable
28.	Advance Payment	53.1	The Advance Payments shall be: 15 percent and shall be paid to the Contractor no later than 56 days.
29.	Securities	54.1	The Performance Security will be in the form of a Performance Security - Bank Guarantee in the amount(s) of 8.00 percent of the Accepted Contract Amount and in the same currency (ies) of the Accepted Contract Amount.

E. Finishing the Contract

		E. FIIIISIII	ng the Contract
30.	Operating and Maintenance Manuals	60.1	The date by which operating, maintenance manuals, and "as built" drawings are required is Contractor is required to submit As Built drawings and operational manuals.
31.	Amount to be Withheld for Failure to Submit As-Built Drawings and Operating Manuals	60.2	The amount to be withheld for failing to produce "as built" drawings and/or operating and maintenance manuals by the date required in GCC Sub-Clause 60.1 is [insert amount in local currency] TZS 155000000.
			The amount to be withheld for failing to produce "as built" drawings and/or operating and maintenance manuals by the date required in GCC Sub-Clause 60.1 is [insert amount in local currency] TZS 155000000.
32.	Number of Days for Maximum Liquidated Damage to be Paid	61.2(g)	The maximum number of days is 100 days
33.	Percentage to Apply (deduction) to the Value of Work not Completed	62.1	The percentage to apply to the value of the work not completed, representing the Employer's additional cost for completing the Works, is 40 percent.



NOTICE OF INTENTION TO AWARD A CONTRACT

(This template is available in the system during the award of the contract)			

LETTER OF ACCEPTANCE					
LETTER OF ACCEPTANCE (This template is available in the system during the award of the contract)					

FORM OF AGREEMENT

THIS AGREEMENT made

the [insert: **number**] day of [insert: month], [insert: **year**].

BETWEEN

- (1) [insert complete name of Purchaser], a [insert description of the type of legal entity, for example, an agency of the Ministry of the Government of [insert name of Country of Purchaser], or a corporation incorporated under the laws of [insert name of Country of Purchaser]] and having its principal place of business at [insertaddress of Purchaser] (hereinafter called "the Purchaser"), of the one part, and
- (2) [insertname of Supplier], a corporation incorporated under the laws of [insert: country of Supplier] and having its principal place of business at [insert: address of Supplier] (hereinafter called "the Supplier"), of the other part:

WHEREAS the Purchaser invited Bids for certain Goods and ancillary services, viz., [insert a brief description of Goods and Services] and has accepted a Bid by the Supplier for the supply of those Goods and Services

The Purchaser and the Supplier agree as follows:

- 1. In this Agreement words and expressions shall have the same meanings as are respectively assigned to them in the Contract documents referred to.
- 2. The following documents shall be deemed to form and be read and construed as part of this Agreement. This Agreement shall prevail over all other contract documents.
 - (a) the Letter of Acceptance
 - (b) the Letter of Bid

THE PROCURING ENTITY

- (c) the Addenda Nos.____ (if any)
- (d) Special Conditions of Contract
- (e) General Conditions of Contract
- (f) the Specification (including Schedule of Requirements and Technical Specifications)
- (g) the completed Schedules (including Price Schedules)
- (h) any other document listed in GCC as forming part of the Contract
- 3. Inconsideration of the payments to be made by the Purchaser to the Supplier as specified this Agreement, the Supplier hereby covenants with the Purchaser to provide Goods and Services and to remedy defects therein in conformity in all respects with the provisions of the Contract.
- 4. The Purchaser hereby covenants to pay the Supplier in consideration of the provision of the Goods and Services and the remedying of defects therein, the Contract Price or such other sum as may become payable under the provisions of the Contract at the times and in the manner prescribed by the Contract.

IN WITNESS whereof the parties hereto have caused this Agreement to be executed inaccordance with the laws of *Tanzania* on the day, month and year indicated above.

SIGNED, SEALED AND DELIVERED FOR ANDON BEHALF OF:

THE TROCCHING ENTITY	THE CONTRICTOR
Name:	Name:
(Authorized Representative)	(Authorized Representative)
Designation:	Designation:
Signature:	Signature:
Date:	Date:
WITNESS	WITNESS
Name:	Name:
Designation:	Designation:

THE CONTRACTOR

Signature:	Signature:

PERFORMANCE BANK GUARANTEE [UNCONDITIONAL]

[The bank/successful Tenderer providing the Guarantee shall fill in this form in accordance with the instructions indicated in brackets, if the Employer requires this type of security.]

[insert bank's name, andaddress of issuing branch or office]

Beneficiary: [insert name and address of Employer]

Date: [insert date]

PERFORMANCE GUARANTEENo.: [insertPerformance Guarantee number]

Wehave been informed that [insert name of Contractor] (hereinafter called "the Contractor") has been awarded Contract No. [insert referencenumber of the Contract] dated [insert date] with you, for the execution of [insert name of Contract and brief description of Works] (hereinafter called "the Contract").

Furthermore, we understand that, according to the conditions of the Contract, a performanceguarantee is required.

Atthe request of the Contractor, we [insertname of Bank] hereby irrevocably undertake to pay you any sum or sums notexceeding in total an amount of [insertamount in figures] ([insert amount inwords]), such sum being payable in the types and proportions of currenciesin which the Contract Price is payable, upon receipt by us of your first demandin writing accompanied by a written statement stating that the Contractor is inbreach of its obligation(s) under the Contract, without your needing to proveor to show grounds for your demand or the sum specified therein.

Thisguarantee shall expire no later than twenty-eight days from the date of issuance of the Taking-Over Certificate, calculated based on a copy of suchCertificate which shall be provided to us, or on the [insert number] day of [insert month],[insert year], whicheveroccurs first. Consequently, any demandfor payment under this guarantee must be received by us at this office on orbefore that date.

[signature(s) of an authorized representative(s) of the Bank]

[seal of the Bank]

Note: All italicized text (including footnotes) isfor use in preparing this form and shall be deleted from the final product.

PERFORMANCE BOND

[The Surety/successful Tenderer providing the Bond shall fill in this form in accordance with the instructions indicated in brackets, if the Employer requires this type of security]

Bythis Bond, [insert name and address of Contractor] as Principal (hereinafter called "the Contractor") and [insert name, legal title, and address of surety, bonding company, or insurance company] as Surety (hereinafter called "the Surety"), are held and firmly bound unto [insert name and address of Employer] as Obligee (hereinafter called "the Employer") in the amount of [insertamount of Bond] [insert amount of Bond in words], for the payment of whichsum well and truly to be made in the types and proportions of currencies inwhich the Contract Price is payable, the Contractor and the Surety bind themselves, their heirs, executors, administrators, successors, and assigns, jointly andseverally, firmly by these presents.

Whereasthe Contractor has entered into a Contract with the Employer dated the [insert number] day of [insert month], [insert year] for [insertname of Contract] in accordance with the documents, plans, specifications, and amendments thereto, which to the extent herein provided for, are byreference made part hereof and are hereinafter referred to as the Contract.

Now,therefore, the Condition of this Obligation is such that, if the Contractorshall promptly and faithfully perform the said Contract (including anyamendments thereto), then this obligation shall be null and void; otherwise, itshall remain in full force and effect. Whenever the Contractor shall be, and declared by the Employer to be, indefault under the Contract, the Employer having performed the Employer'sobligations there under, the Surety may promptly remedy the default, or shallpromptly:

- (1) complete the Contract in accordance with itsterms and conditions; or
- (2) obtain a Tender or Tenders from qualifiedTenderers for submission to the Employer for completing the Contract inaccordance with its terms and conditions, and upon determination by the Employer and the Surety of the lowest responsive Tenderer, arrange for a Contract between such Tenderer and Employer and make available as workprogresses (even though there should be a default or a succession of defaultsunder the Contract or Contracts of completion arranged under this paragraph) sufficient funds to pay the cost of completion less the balance of the ContractPrice; but not exceeding, including other costs and damages for which the Surety may be liable hereunder, the amount set forth in the first paragraphhereof. The term "Balance of the Contract Price," as used in this paragraph, shall mean the total amount payable by the Employer to the Contractor under the Contract, less the amount properlypaid by the Employer to the Contractor; or
- (3) pay the Employer the amount required by the Employer to complete the Contract in accordance with its terms and conditions up to a total not exceeding the amount of this Bond.

TheSurety shall not be liable for a greater sum than the specified penalty of thisBond.

Anysuit under this Bond must be instituted before the expiration of one year from the date of issuance of the Certificate of Completion.

Noright of action shall accrue on this Bond to or for the use of any person or corporation other than the Employer named herein or the heirs, executors, administrators, successors, and assigns of the Employer.

Intestimony whereof, the Contractor has hereunto set its hand and affixed itsseal, and the Surety has caused these presents to be sealed with its corporateseal duly attested by the signature of its legal representative, this [insert day] day of [insert month], [insertyear].

Signed by [insert signature(s) of authorized representative(s)] on behalf of [name of Contractor] in the capacity of [insert title(s)] In the presence of [insert name and signature of witness] Date [insert date]

Signed by [insert signature(s) of authorized representative(s) of Surety] on behalf of [name of Surety] in the capacity of [insert title(s)]

In the presence of [insert name and signature of witness]

Date [insert date]

ENVIRONMENTAL AND SOCIAL (ES) PERFORMANCE SECURITY

ES Demand Guarantee

[Guarantor letterhead or SWIFT identifier code]

Beneficiary: [insert name and Address of Employer]							
Date: _[Insert date of issue]							
ES PERFORMANCE GUARANTEE No.: [Insert guarantee reference number]							
Guarantor: [Insert name and address of place of issue, unless indicated in the letterhead]							
We have been informed that (hereinafter called "the Applicant") has entered into Contract No dated with the Beneficiary, for the execution of (hereinafter called "the Contract").							
Furthermore, we understand that, according to the conditions of the Contract, a performance guarantee is required.							
At the request of the Applicant, we as Guarantor, hereby irrevocably undertake to pay the Beneficiary any sum or sums exceeding in total an amount of(), such sum being payable in the types and proportions of currencies in whether the Contract Price is payable, upon receipt by us of the Beneficiary's complying demand supported by the Beneficiar statement, whether in the demand itself or in a separate signed document accompanying or identifying the demand, stated that the Applicant is in breach of its Environmental and/or Social, (ES) obligation(s) under the Contract, without Beneficiary needing to prove or to show grounds for your demand or the sum specified therein.	nich ry's ting						
This guarantee shall expire, no later than the Day of, $2 cdot 2$, and any demand for payment under it must be recei by us at this office indicated above on or before that date.	ved						
Yours truly, Signature and seal: Name of Bank/Financial Institution: Address: Date:							
I The Guarantor shall insert an amount representing the percentage of the Accepted Contract Amount specified in the Le of Acceptance, less provisional sums, if any, and denominated either in the currency (cies) of the Contract or a freely convertible currency acceptable to the Beneficiary. Insert the date twenty-eight days after the expected completion date as described in CCClause 11.9. The Employer shown that in the event of an extension of this date for completion of the Contract, the Employer would need to request an extension of this guarantee from the Guarantor. Such request must be in writing and must be made prior to the expiration date established in the guarantee. In preparing this guarantee, the Employer might consider adding the following text to the form, at the end of the penultimate paragraph: "The Guarantor agrees to a one-time extension of this guarantee fora perion to exceed [six months] [one year], in response to the Beneficiary's written request for such extension, such request to	uld i he od						

presented to the Guarantor before the expiry of the guarantee."

Advance Payment Security

Demand Guarantee

[Guarant or letterhead or SWIFT identifier code] **Beneficiary:** [Insert name and Address of Purchaser]

Date: [Insert date of issue]

ADVANCE PAYMENT GUARANTEE No.:[Insert guarantee reference number] **Guarantor:** [Insert name and address of place of issue, unless indicated in the letterhead]

We have been informed that [insert name of Supplier, which in the case of a joint venture shall be the name of the joint venture] (hereinafter called "the Applicant") has entered into Contract No. [insert reference number of the contract] dated [insert date] with the Beneficiary, for the execution of [insert name of contract and brief description of Goods and related Services] (hereinafter called "the Contract").

Furthermore, we understand that, according to the conditions of the Contract, an advance payment in the sum [insert amount in figures] () [insert amount in words] is to be made against an advance payment guarantee.

At the request of the Applicant, we as Guarantor, hereby irrevocably undertake to pay the Beneficiary any sum or sums not exceeding in total an amount of [insertamount in figures]

- (_) [insert amount in words]1 upon receipt by us of the Beneficiary's complying demand supported by the Beneficiary's statement, whether in the demand itself or in a separate signed document accompanying or identifying the demand, stating either that the Applicant:
 - (a) has used the advance payment for purposes other than toward delivery of Goods; or
 - (b) has failed to repay the advance payment in accordance with the Contract conditions, specifying the amount which the Applicant has failed to repay.

A demand under this guarantee may be presented as from the presentation to the Guarantor of a certificate from the Beneficiary's bank stating that the advance payment referred to above has been credited to the Applicant on its account number [insert number] at [insert name and address of Applicant'sbank].

The maximum amount of this guarantee shall be progressively reduced by the amount of the advance payment repaid by the Applicant as specified in copies of interim statements or paymentcertificates which shall be presented to us. This guarantee shall expire, atthe latest, upon our receipt of a copy of the interim payment certificate indicating that ninety (90) percent of the Accepted Contract Amount, has beencertified for payment, or on the [insertday] day of [insert month], 2 [insert year], whichever is earlier. Consequently, any demand for paymentunder this guarantee mustbe received by us at this office on or before that date.

This guarantee is subject to the Uniform Rules for Demand Guarantees (URDG) 2010 Revision, ICC Publication No.758, except that the supporting statement under Article 15(a) is hereby excluded.

[signature(s)]

Note: All italicized text (including footnotes) is for use in preparing this form and shall be deleted from the final product.

 $\underline{1}$ The Guarantor shall insert an amount representing the amount of the advance payment and denominated either in the currency(ies) of the advance payment as specified in the Contract, or in a freely convertible currency acceptable to the Purchaser.

255